



## Characteristics

#### At a glance

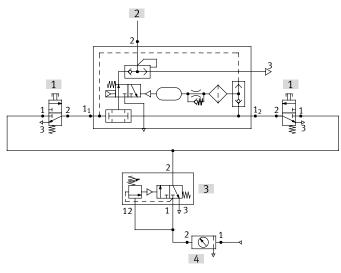
The pneumatic control block for two-hand start ZSB is used when the operator is exposed to a risk of an accident during manual operation, e.g. when triggering compressed air cylinders or equipment where both hands must be out of the danger zone during start-up.

The ZSB only switches when both inputs 1<sub>1</sub> und 1<sub>2</sub> of the ZSB are supplied simultaneously, i.e. within max. 0.5 seconds, by two external 3/2-way pushbutton valves. There is an output signal at connection 2.As long as both pushbutton valves are activated, outlet 2 is pressurised.

If one or both pushbutton valves are released, the flow is immediately interrupted and output 2 is no longer pressurised. The system exhausts from 2 to 3.

The pneumatic control block for two-hand start is a safety device as defined in the EU Machinery Directive. It conforms to category 1, PL "c" according to EN ISO 13849-1 or to Type III A according to EN 574.

#### Application example



[1] Front panel valve with pushbutton actuator, e.g. SV-3, T-30

[2] Control chain

[3] Pressure switching valve, e.g. VD-3-PK-3

[4] Maintenance devices, e.g. MS or D series

Note: When installing the two manual pushbuttons for actuating the control block for two-hand start, make sure that the protective effect cannot easily be overridden, e.g. through actuation with a hand and elbow etc. If necessary, an additional guard plate must be attached to the pushbuttons!

Type code

001	Series
ZSB	Control block for two-hand start
002	Pneumatic connection
1/8	Female thread G1/8

	003	Generation	
[	В	Second generation	

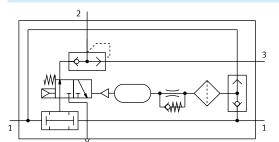
# Datasheet

Safety characteristics						
Safety function	Two-hand control					
Performance Level (PL)	Two-hand operation/category 1, Performance Level c					
Well-tried component	Yes					
Shock resistance	Shock test with severity level 2 to FN 942017-5 and EN 60068-2-27					

#### General technical data

Pneumatic connection, port 2	G1/8					
Pneumatic connection, port 3	G1/8					
Nominal size	4 mm					
Type of actuation	Pneumatic					
Type of mounting	With through-hole					
	Via female thread					
	Either:					
Mounting position	optional					
Standard nominal flow rate	50 l/min					
(standardised to DIN 1343)						

#### Function



Operating and environment	Operating and environmental conditions							
Operating pressure	0.4 0.8 MPa							
Operating pressure	4 8 bar							
Operating medium	Compressed air to ISO 8573-1:2010 [7:4:4]							
Note on operating and pilot	Lubricated operation possible (in which case lubricated operation will always be required)							
medium								
Ambient temperature	0 60°C							
Corrosion resistance class	1 - Low corrosion stress							
CRC 1)								
CE mark (see declaration of	To EC Machinery Directive							
conformity) <sup>2)</sup>								
UKCA marking (see declaration	To UK regulations for machines							
of conformity) <sup>3)</sup>								
Certificate issuing authority	IFA 1201046							
	Intertek UK-MCR-0080							
1) More information visit www.festo.com/								

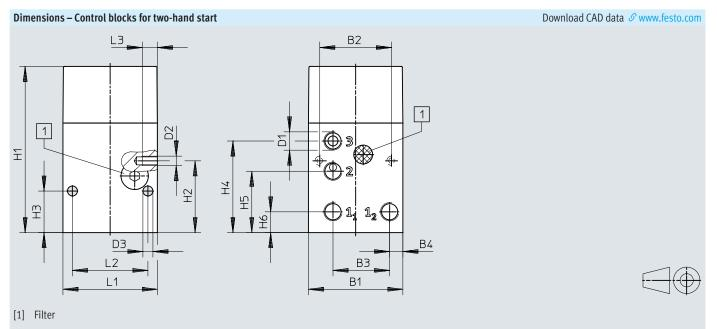
1) More information visit www.festo.com/x/topic/kbk

2) More information www.festo.com/catalogue/zsb → Support/Downloads.

3) More information www.festo.com/catalogue/zsb  $\rightarrow$  Support/Downloads.

Materials	Aaterials							
Material housing	g Wrought aluminium alloy, Anodised							
Material cover	Die-cast aluminium							
Material seals	NBR							
Note on materials	RoHS-compliant							
LABS (PWIS) conformity	VDMA24364-B1/B2-L							

# Datasheet



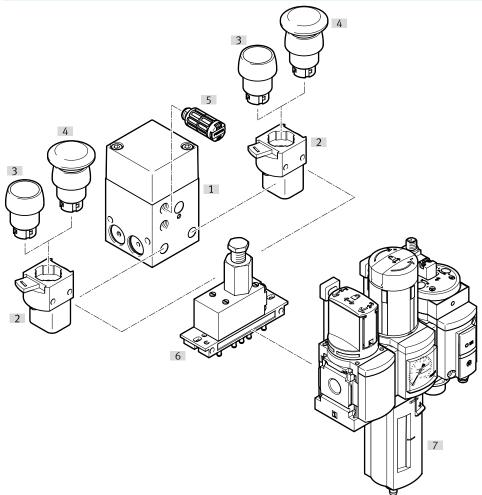
	B1	B2	B3	B4	D1	D2	D3 Ø	H1	H2	H3	H4	H5	H6	L1	L2	L3
ZSB	50	38	30,1	7	G1/8	M5	5,3	88	38	22	48,5	32,5	11	50	40	8

# Ordering data

Ordering data	Pneumatic con- nection, port 2	Pneumatic con- nection, port 3	Operating pres- sure	Product weight	Part no.	Туре
	G1/8	G1/8	0.4 0.8 MPa	420 g	576656	ZSB-1/8-B

# Peripherals

### Peripherals overview



Access	sories		→ Link
	Type/order code	Description	
[1]	Control block for two-hand start ZSB		𝔄 zsb
[2]	Front panel valve SV	Poppet valve with quick- snap-in coupling for actuator attachments	8
[3]	Pushbutton actuator T	Actuator attachment for front panel valve SV	8
[4]	Mushroom pushbutton P	Actuator attachment for front panel valve SV	8
[5]	Silencer U	For noise reduction at the exhaust port	8
[6]	Pressure sequence valve VD	For securing the minimum pressure of 4 bar required for operation	8
[7]	Service unit combination – MS series	For compressed air preparation	S msb
	Service unit combination – D series	For compressed air preparation (without illustration)	𝔗 lfr*k*

## Accessories

# Front panel valve SV (3/2-way valve, closed) Pneumatic connection, port 1 Operating pressure product weight Part no. Type Image: Wight part 1 M5 -0.095 ... 0.8 MPa 40 g 6817 SV-3-M5 Image: Wight part 1 Image: Wight part 1 -0.095 ... 0.8 MPa 40 g 6817 SV-3-M5

#### Pushbutton actuator T

	Colour	Installation diameter	Product weight	Part no.	Туре
$\bigcirc$	Black	22.5 mm	14 g	9289	T-22-SW
$\langle \langle \rangle \rangle$		30.5 mm	22 g	9291	T-30-SW

#### Mushroom pushbutton P

	Colour	Installation diameter	Product weight	Part no.	Туре
$\bigcirc$	Black	22.5 mm	20 g	9293	P-22-SW
		30.5 mm	28 g	9295	P-30-SW

#### Pressure sequence valve VD (3/2-way valve, normally closed, switching pressure adjustable)

Pneumatic con- nection, port 1	Nominal size	Operating pres- sure	Product weight	Part no.	Туре
PK-3	2.5 mm	0.18 0.8 MPa	220 g	9270	VD-3-PK-3

Silencer U

Shericer						
	Pneumatic con-	Material housing	Material shock	Product weight	Part no.	Туре
	nection		absorber insert			
	G1/8		PE	2.3 g	★ 2307	U-1/8
		Aluminium		8 g	6841	U-1/8-B