# Universal accessories NEAU, for electrical connection technology





### Universal accessories NEAU, for electrical connection technology

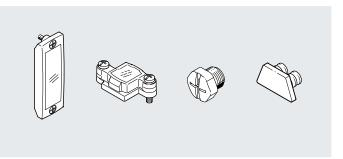
## Product range overview

Function				→ Page/Internet				
Covering	For sealing unused connections/openings							
	For CPX terminal		Sub-D	3				
			RJ45	3				
	For AS-Interface			3				
	For electrical connections		M8	3				
			M12	3				
Mounting	For distributors NEDY							
	For mounting distributors type NEDY, pneumation	5						
Cable seal	Cable diameter 6.5 9.5 mm							
	For NECU	7						
Inscription label	For identifying connecting cables							
holder	For cable diameter	1.7 3 mm	8					
			2.5 3.5 mm	8				
			3.3 4.8 mm	8				
			4.2 5.6 mm	8				
Safety clip	For ATEX area							
	For push-in connectors with knurled nut	For protecting electrical connecting cables/push-in	M8	9				
		connectors from getting easily disconnected.	M12	9				

### Datasheet – Covers

Inspection cover AK-SUB Cover AK-RJ45 Cover cap ISK Cable cap ASI-KK-FK Covers are inserted/screwed into or placed/screwed onto unused connections/openings in order to seal them. They ensure:

- The function of the respective module
- Realisation of a protection class
- Hazard prevention (e.g. by covering live parts)



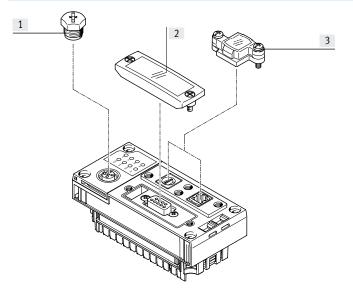
General technical data						
Туре		AK-SUB-9/15-B	AK-RJ45	ISK-M8	ISK-M12	ASI-KK-FK
Mounting position		_	_	-	_	Any
Width	[mm]	_	33	-	_	-
Height	[mm]	_	8	-	-	-
Length	[mm]	-	20	-	-	-
Protection rating to EN 60529		IP65, IP67 (mounted)	IP65, IP67 (mounted)	IP65, IP67 (mounted)	IP65, IP67 (mounted)	-
Product weight	[g]	20	10	5	5	-

Materials					
Туре	AK-SUB-9/15-B	AK-RJ45	ISK-M8	ISK-M12	ASI-KK-FK
Housing	-	-	Reinforced PA	Reinforced PA	PA
Cover	PA	PA	-	_	-
Screws	Galvanised steel	Steel	-	-	-
Seal	NBR	NBR	-	-	-
Note on materials	-	_	RoHS-compliant	_	RoHS-compliant

Operating and environmental conditions							
Туре		AK-SUB-9/15-B	AK-RJ45	ISK-M8	ISK-M12	ASI-KK-FK	
Ambient temperature	[°C]	−5 +50	−5 +50	-10 +50	-10 +50	-	
LABS (PWIS) conformity		-	-	VDMA24364-B2-L	VDMA24364-B2-L	-	

### Datasheet

#### Examples for attaching covers



Covers are inserted/screwed into or placed/screwed onto unused connections/openings.

- [1] ISK-M12
- [2] AK-SUB-9/15-B
- [3] AK-RJ45

Ordering data				
	Description	Mounting	Part no.	Туре
	Transparent cover for sealing switches and unused connections (on components of the CPX terminal)	2 screws, M3x10	533334	AK-SUB-9/15-B
	Cover for sealing switches and unused RJ45 connections (on components of the CPX terminal)	2 screws, M3x14	534496	AK-RJ45
	Cover cap (pack of 10) for (non-pressure-tight) sealing of openings	M8 thread	177672	ISK-M8
	with M8 or M12 female thread (particularly unused electrical connections)	M12 thread	165592	ISK-M12
8	Plug for sealing the open end of an AS-Interface cable	Pushed in by hand	18787	ASI-KK-FK

### Datasheet – Mounting components

#### **Mounting NEAU-A**

For mounting distributors NEDY-..., pneumatic tubing and electrical cables on Festo cylinders with integrated T-slot for sensors.



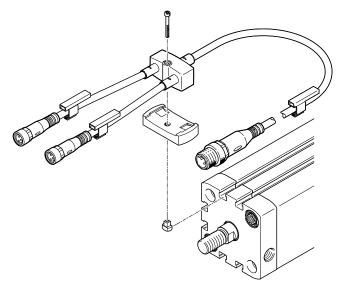
General technical data				
Design	For T-slot			
Type of mounting	Clamped in T-slot			
	Parallel and at right angles to the T-slot			
	Inserted in the slot from above			

Materials				
Housing	Reinforced PA			
Screws	High-alloy stainless steel			
Slot nut material	Nickel-plated brass			
Note on materials	Free of copper and PTFE			
	RoHS-compliant RoHS-compliant			

Operating and environmental conditions				
Ambient temperature	[°C]	-25 +85		
Storage temperature	[°C]	-25 +85		
Corrosion resistance class CRC <sup>1)</sup>		2		

<sup>1)</sup> More information: www.festo.com/x/topic/crc

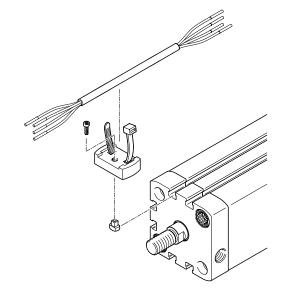
#### Mounting



The distributors NEDY have a throughhole suitable for an M2 screw on the distributor housing.

The mounting kit is available in two sizes for mounting in T-slots.

The distributors NEDY can be easily and safely mounted using the mounting kit or for pneumatic tubing and electrical connecting cables using a cable tie.



The mounting kit guarantees secure mounting in T-slots from Festo. The geometry of the retaining bracket and of the slot nut are precisely adapted to these T-slots.

The distributor can be mounted parallel or at right angles to the T-slot and the slot nut can be inserted into the T-slot from above or from the side.

### Universal accessories NEAU, for electrical connection technology


## Datasheet – Mounting components

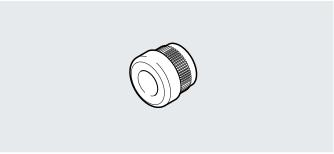
Ordering data				
	Description	Size	Part no.	Туре
	1 mounting comprising: • Retainer	1 (For distributors NEDY size M8)	8032868	NEAU-A-N8-1
•	<ul> <li>Screw for securing pneumatic tubing and cables</li> <li>Screw for distributor NEDY</li> <li>Slot nut</li> <li>Assembly instructions.</li> </ul>	2 (For distributors NEDY size M12)	8032869	NEAU-A-N8-2

### Datasheet – Cable seals

#### Cable seal NEAU-KD

For reducing the permissible cable diameter for power supply socket NECU.





General technical data					
Connection 1, design		Pg 13.5			
Connection 2, design		Cable diameter 6.5 9.5 mm			
Product weight	[g]	4			

Materials				
Seals	TPE-V			
Colour	Black			
Slot nut material	Nickel-plated brass			
Note on materials	RoHS-compliant			

Operating and environmental	Operating and environmental conditions					
Ambient temperature	[°C]	-40 +85				
Storage temperature	[°C]	-40 +85				
Fire-tested		UL94 V-0				

Ordering data							
	Description	Pack size	Part no.	Туре			
	For power supply socket NECU-M-PPG5PP-C1-PN	5 pieces	8079860	NEAU-KD-P4-A1-P5			

### Datasheet – Inscription label holder

Inscription label holders NEAU-LH

For identifying connecting cables



General technical data				
Type of mounting		Clip		
Pack size		100		
Product weight	[g]	0.3		

Materials		
Colour	Transparent	
LABS (PWIS) conformity	VDMA24364-B2-L	
Note on materials	Halogen-free	
	RoHS-compliant	

Operating and environmental conditions				
Ambient temperature [°C]	-40 +100			
Corrosion resistance class CRC <sup>1)</sup>	4			

<sup>1)</sup> More information: www.festo.com/x/topic/crc

0	Ordering data							
		Length	Width	Height	For cable diameter	Part no.	Туре	ST <sup>1)</sup>
	$\triangle$	23 mm	5.4 mm	10.1 mm	1.7 3 mm	8078305	NEAU-LH-1	100
				10.3 mm	2.5 3.5 mm	8078306	NEAU-LH-2	100
1				11.6 mm	3.3 4.8 mm	8078307	NEAU-LH-3	100
	•			12.1 mm	4.2 5.6 mm	8143238	NEAU-LH-4	100

<sup>1)</sup> Pack size

Ordering data – Accessories							
				Part no.	Туре		
		Inscription labels for inscription label holder	1020 pieces	541598	ASLR-L-423		

## Datasheet – Safety clip

#### Safety clip NEAU-M

For protecting electrical connecting cables/push-in connectors from getting easily disconnected.



Materials	
Safety clip	PA PA
Note on materials	RoHS-compliant RoHS-compliant

Operating and environmental conditions				
Ambient temperature	[°C]	-20 +60		
Corrosion resistance class CRC <sup>1)</sup>		3		

<sup>1)</sup> More information: www.festo.com/x/topic/crc

Ordering data								
	Description	Size	Part no.	Туре				
	Protects against easy disconnection (without a tool) of the screw-type	M8	548067	NEAU-M8-GD				
	lock on an electrical plug connector; to be fastened securely to the cable	M12	548068	NEAU-M12-GD				