FESTO



Key features

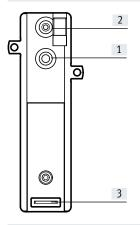
Special characteristics

- Energy consumption < 0.1 W at 5 Hz
- No self-heating
- · No operating noise

- Extremely long service life
- For use with compressed air or inert gases, including oxygen
- Small and lightweight

Mode of operation

Description



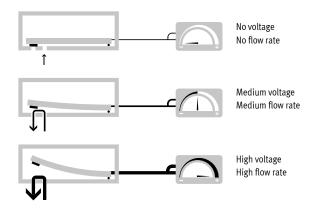
- [1] Port 1, pressure supply port
- [2] Port 2, working port
- 3] Electrical connection

The VEAE is a proportional 2/2-way valve in which a piezo actuator is controlled electrically.

In the normal position, the valve is closed. Pressure supplied at port 1 supports the closing function.

The flow rate can be controlled via a closed-loop control circuit by integrating a flow sensor in the output line.

Control response



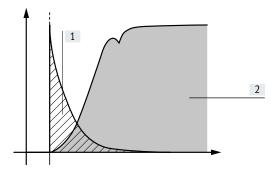
The piezo actuator is controlled using variable voltage to give proportional closed-loop control.

This allows either the pressure or flow rate to be controlled, depending on the design.

The pressure or flow behaviour is controlled by integrating a sensor in the output line of the closed-loop control circuit.

The piezo valve VEAE exhibits the typical hysteresis behaviour of a proportional valve. Linear behaviour can be achieved by combining control electronics with a flow sensor.

Low energy consumption



Y-axis: Current I X-axis: Time t

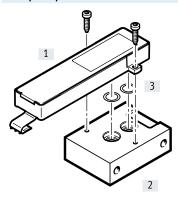
- [1] Striped area: Piezo valve
- [2] Grey area: Solenoid valve

Compared with solenoid valves, proportional valves with piezo technology require virtually no energy to maintain an active state thanks to their capacitive principle. The piezo valve operates like a capacitor: it needs current only at the start in order to charge the piezoceramics. No further energy is needed to maintain its state. The valves therefore generate no heat.

They consume up to 95% less energy than solenoid valves, which permanently require an electrical current. For an EMERGENCY OFF circuit, in which the valve is meant to close, the piezo valve connection needs to be earthed. In the event of a simple separation of the connection, the piezo actuator remains in its current position for a while due to its capacitive principle.

Peripherals overview

Example of piezo valve VEAE with sub-base



Desi	Designation			
[1]	Piezo valve VEAE	12		
[2]	Sub-base VABS	12		
[3]	Seal assortment VABD	12		

Product range overview

Function	unction Description		Nominal width	Flow rate	Operating	pressure		Operating voltage
			[mm]	[l/min]	[MPa]	[bar]	[psi]	0 300 V
Sub-base valve 2/2-way valve, normally closed, monosta			2					
		Flange	1.2	50 60	00.6	0 6	0 87	
		2/2-way valve, normally closed, monostable	<u> </u>					
		Flange	1.5	58 81	00.6	0 6	0 87	
		2/2-way valve, normally closed, monostable	?					
		Flange	1.7	47 63	0 0.3	0 3	0 43.5	

Type codes

001	Series
VEAE	Piezo valve
002	Directional control valve type
В	Sub-base valve
003	Inflow direction
В	Over seat
004	Valve function
6	2/2-way valve, normally closed

005	Nominal width [mm]				
1.2	1.2				
1.5	1.5				
1.7	1.7				
006	Pressure range [bar]				
D22	03				
D9	06				
007	[Floatical compation				
007	Electrical connection				
X4	ZIF connection/standard flexible conductor				

Datasheet

- N - Flow rate

47 ... 81 l/min

Voltage

300 V

- **L** Operating pressure

0 ... 0.3 MPa

0 ... 0.6 MPa



General technical data						
		VEAE-BB-6-12-D9-X4	VEAE-BB-6-15-D9-X4	VEAE-BB-6-17-D22-X4		
Valve function		2/2-way valve, monostable				
Normal position		Normally closed				
Reset method		Mechanical spring				
Standard nominal flow rate	[l/min]	50 60	58 81	47 63		
Note on standard nominal flow rate		Production-related tolerances	•	•		
Total leakage	[l/h]	0.4				
Type of control		Direct				
Sealing principle		Soft				
Dimensions W x L x H	[mm]	64 x 24 x 12				
Nominal width	[mm]	1.2	1.5	1.7		
Grid dimension	[mm]	20.5				
Pneumatic connection 1, 2	,	Flange				
Actuation type	,	Electrical				
Type of mounting	,	Via through-hole				
Mounting position		Any				
Direction of flow		Not reversible				
Product weight	[g]	10	·			
Special characteristics		Oxygen-compatible to DIN EN	1797			

Operating and environmental conditions							
		VEAE-BB-6-12-D9-X4	VEAE-BB-6-15-D9-X4	VEAE-BB-6-17-D22-X4			
Operating pressure	[MPa]	0 0.6	0 0.6	0 0.3			
	[bar]	06	06	03			
	[psi]	0 87	0 87	0 43.5			
Burst pressure	[MPa]	2.5					
	[bar]	25					
	[psi]	362.5					
Nominal operating pressure	[MPa]	0.5	0.5	0.3			
	[bar]	5	5	3			
	[psi]	72.5	72.5	43.5			
Medium		Compressed air to ISO 8573	3-1:2010 [5:3:1]				
		• Inert gases					
		70 . 70	Oxygen (oxygen applications to IEC 60601-1 only on request)				
Oxygen suitability to standard		ASTM G 63					
		ASTM G 93					
		ISO 15001					
Biocompatibility to standard		ISO 18562					
Note on the medium		Lubricated operation not possible					
Ambient temperature	[°C]	-10 60					
Temperature of medium	[°C]	-10 60					
Storage temperature	[°C]	-20 70					
Relative humidity	[%]	060					
		Non-condensing					
Pressure dew point	[°C]	<=−20					
Grade of filtration [µm] ← 5							
Degree of protection	Degree of protection		IP40, in assembled state				
Corrosion resistance class CRC ¹⁾		2 - Moderate corrosion stress					

¹⁾ More information: www.festo.com/x/topic/kbk

Electrical data						
		VEAE-BB-6-12-D9-X4	VEAE-BB-6-15-D9-X4	VEAE-BB-6-17-D22-X4		
Nominal operating voltage	[V DC]	300				
Operating voltage range	[V DC]	0 300				
Electrical connection		Plug				
		Flexible circuit board connecto	r, pitch 2.5 mm			
		3-pin				
Max. electrical power consumption	[W]	0.1 at 5 Hz				
Max. current consumption	[mA]	11				
Max. switching frequency	[Hz]	12				
Duty cycle	[%]	100				

Safety characteristics				
Shock resistance	Shock test with severity level 2 to FN 942017-5 and EN 60068-2-27			
Vibration resistance	Transport application test with severity level 2 to FN 942017-4 and EN 60068-2-6			

¹⁾ For information about the area of use, see the EC declaration of conformity at: www.festo.com/catalogue/...

Support/Downloads.

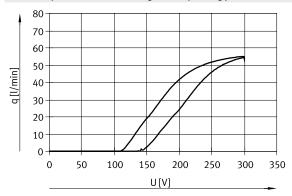
If the devices are subject to usage restrictions in residential, commercial or light-industrial environments, further measures for the reduction of the emitted interference may be necessary.

Materials				
Seals EPDM				
Housing	Reinforced PA			
Note on materials	RoHS-compliant			
	Contains paint-wetting impairment substances			

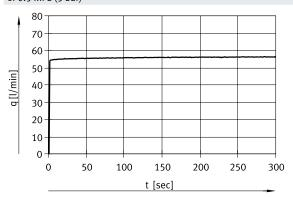
Pin allocation						
	Pin	Allocation				
		Analogue				
	1	Power supply 0 300 V	The charge and discharge current must be limited to 11 mA. If the current is not regulated by the controller, this can be achieved using a 27 kOhm resistor			
	2	GND	connected in series.			
2	3	GND				

VEAE-BB-6-12-D9-X4

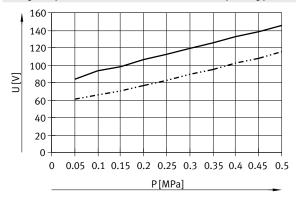
Flow rate qn as a function of voltage at an operating pressure of 0.5 MPa (5 bar)



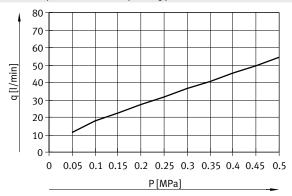
Flow rate qn as a function of switch-on point at 300 V and an operating pressure of 0.5 MPa (5 bar)



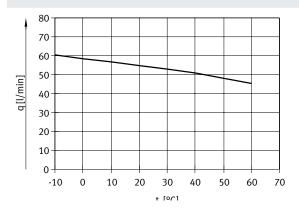
Voltage to open and close the valve as a function of operating pressure at 300 V



Flow rate qn as a function of operating pressure at 300 V

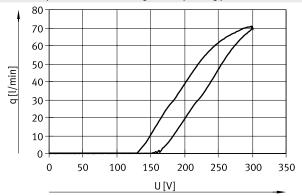


Flow rate qn as a function of ambient temperature at 300 V

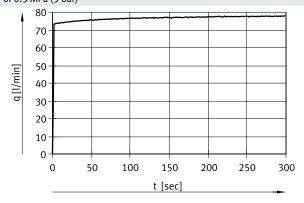


VEAE-BB-6-15-D9-X4

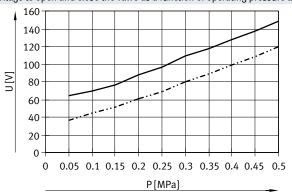
Flow rate qn as a function of voltage at an operating pressure of 0.5 MPa (5 bar)



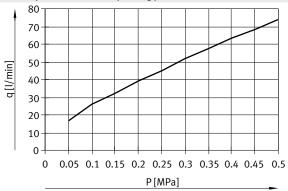
Flow rate qn as a function of switch-on point at 300 V and an operating pressure of 0.5 MPa (5 bar)



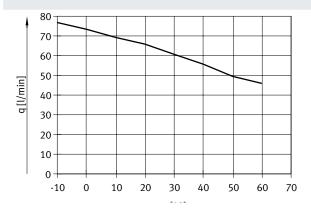
Voltage to open and close the valve as a function of operating pressure at 300 V $\,$



Flow rate qn as a function of operating pressure at 300 V

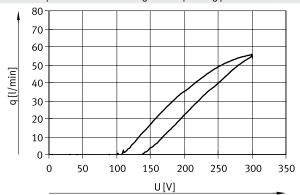


Flow rate qn as a function of ambient temperature at 300 V

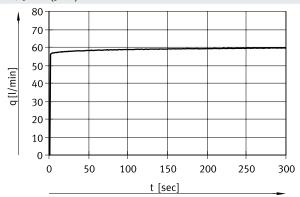


VEAE-BB-6-17-D22-X4

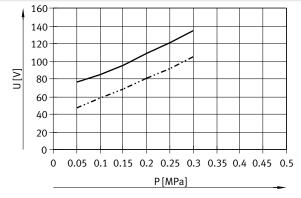
Flow rate qn as a function of voltage at an operating pressure of 0.3 MPa (3 bar)



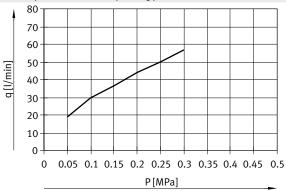
Flow rate qn as a function of switch-on point at 300 V and an operating pressure of 0.3 MPa (3 bar) $\,$



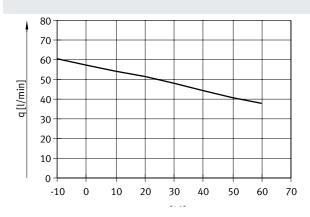
Voltage to open and close the valve as a function of operating pressure at 300 V



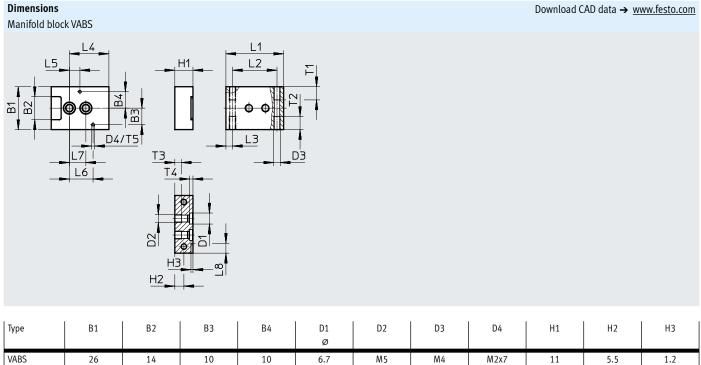
Flow rate qn as a function of operating pressure at 300 V



Flow rate qn as a function of ambient temperature at 300 $\rm V$



Dimensions Download CAD data → www.festo.com Piezo valve VEAE _D2 L1 뛰] D1 В1 D2 Н1 Н2 Н3 Туре В2 В3 D1 L1 L2 L3 L4 L5 Ø 24 4.2 19 14.4 VEAE 20 16.4 7.9 0.3 63.3 10 8 2.2 3



Accessories

Ordering data							
	Description	Nominal width	Operating	Operating pressure			Туре
		[mm]	[MPa]	[bar]	[psi]		
Sub-base valve							
	2/2-way valve, closed, monostable	1.2	0 0.6	0 6	0 87	8078916	VEAE-BB-6-12-D9-X4
		1.5	0 0.6	0 6	0 87	8078914	VEAE-BB-6-15-D9-X4
		1.7	0 0.3	0 3	0 43.5	8078917	VEAE-BB-6-17-D22-X4
S							
Sub-base	1					1	
	For 2/2-way valve, with 2 pneumatic connection	ons M5				8097804	VABS-P16-10S-M5
Sealing ring assortment	T					1	1
	200 pieces (for 100 VEAE valves), oxygen-com	patible				8097798	VABD-P16-S