Vacuum security valve ISV

FESTO



Characteristics

At a glance



When several suction cups are arranged in parallel, the vacuum security valve prevents the vacuum from collapsing if one or more suction cups are not tightly seated.

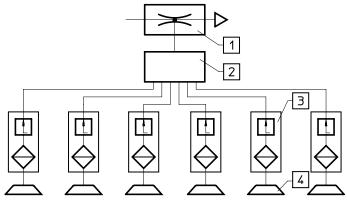
- Enables randomly placed products to be gripped
- Gripping only takes place with full contact

Diagrams Link ♂ isv



The diagrams shown in this document are also available online. These can be used to display precise values.

Series



[1] Vacuum generator, [2] Distributor, [3] Vacuum security valve, [4] Suction cup

[ISV] Vacuum security valve

The vacuum security valve ISV is mounted between the suction cup and the vacuum generator. If, during vacuum generation, a suction cup is uncovered, or only partly covered, the vacuum security valve automatically shuts off the influx of air. Once the suction cup is seated tightly on the surface, the vacuum is switched back on again. If the workpiece is separated from the suction cup, the vacuum security valve immediately closes.

- If the suction cup is open to the environment, the float is pushed back against the housing. In this position, air can only flow through a small hole at the front of the float.
- If a workpiece comes in contact with the suction cup, the air flow is reduced and the spring forces the float forward. This causes the vacuum security valve to open, and a complete vacuum is created in the suction cup.

Type code

001	Series	
ISV	Vacuum security valve	

002	Vacuum port		
G14	G1/4		
G18	G1/8		
G38	G3/8		
M10	M10		
M4	Male thread M4		
M5	M5		
M6 M6			

Datasheet

General technical data – Vacuum security valves for suction cups							
Pneumatic connection, port 1	M5	G1/8	G1/4	G3/8			
Pneumatic connection, port 2	M5	G1/8	G1/4	G3/8			
Mounting position	optional	ptional					
Type of mounting	Screw-in	Screw-in					
Suitable for ejector pulse	≤8 MPa	≤8 MPa					
Suitable for ejector pulse	8 bar	8 bar					
Required suction volumetric	1 l/min	2 l/min	1.6 l/min	1.5 l/min			
flow at -0.05 MPa (-0.5 bar,							
-7.25 psi)							

General technical data – Vacuum security valves for suction grippers						
Pneumatic connection, port 1	M4	M6	M10			
Pneumatic connection, port 2	M4	M6	M10			
Mounting position	optional					
Type of mounting	Screw-in Screw-in					
Suitable for ejector pulse	≤0.8 MPa					
Suitable for ejector pulse	≤8 bar					
Required suction volumetric	1 l/min 2 l/min					
flow at -0.05 MPa (-0.5 bar,						
-7.25 psi)						

Operating and environmental conditions – Vacuum security valves for suction cups						
Pneumatic connection, port 1	M5	G1/8	G1/4	G3/8		
Operating pressure	95 0 kPa					
Operating pressure	-0.95 0 bar					
Operating medium	Compressed air to ISO 8573-1:2010 [7::-]					
Ambient temperature	-10 60°C					
Corrosion resistance class CRC ¹⁾	2 - Moderate corrosion stress					

¹⁾ More information www.festo.com/x/topic/crc

Operating and environmen	Operating and environmental conditions – Vacuum security valves for suction grippers							
Pneumatic connection, port 1	M4	M6	M10					
Operating pressure	-95 0 kPa							
Operating pressure	-0.95 0 bar							
Operating medium	Compressed air to ISO 8573-1:2010 [7:-:-]							
Ambient temperature	-10 60°C							
Corrosion resistance class	on resistance class 2 - Moderate corrosion stress							

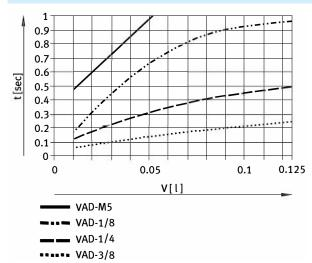
¹⁾ More information www.festo.com/x/topic/crc

Materials – Vacuum security valves for suction cups							
Pneumatic connection, port 1	M5	G1/8	G1/4	G3/8			
Material housing	High-alloy steel	Wrought aluminium alloy					
Material filter	Sintered bronze	Wrought aluminium alloy, Stainless steel mesh					
Material spring	-	High-alloy steel					
Material hollow bolt	_	Wrought aluminium alloy					
Material float	-	POM					
LABS (PWIS) conformity	VDMA24364-B1/B2-L	VDMA24364-B2-L					

Materials – Vacuum security valves for suction grippers						
Pneumatic connection, port 1	M4 M6 M10					
Material housing	Wrought aluminium alloy					
Material filter	Sintered bronze	Sintered bronze				
Material spring	_	– High-alloy steel				
Material float	- POM					
LABS (PWIS) conformity	/DMA24364-B1/B2-L					

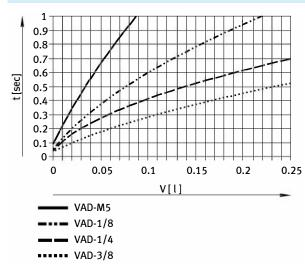
Datasheet

Evacuation time t as a function of the volume V to be evacuated with various vacuum generators (ISV-M5)



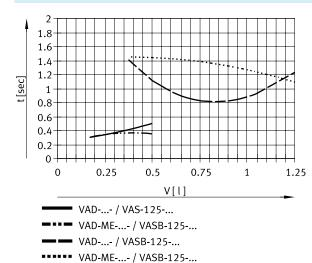
Evacuation time is the time required to achieve 90% of the maximum possible vacuum.

Evacuation time t as a function of the volume V to be evacuated with various vacuum generators (ISV-1/8, ISV-1/4)



Evacuation time is the time required to achieve 90% of the maximum possible vacuum.

Evacuation time t as a function of the volume V to be evacuated with various vacuum generators (ISV-3/8)

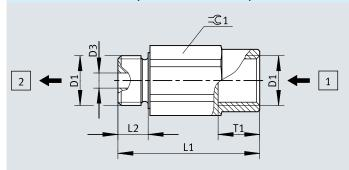


Evacuation time is the time required to achieve 90% of the maximum possible vacuum.

Dimensions

Dimensions – Vacuum security valves ISV for suction cups

Download CAD data & www.festo.com



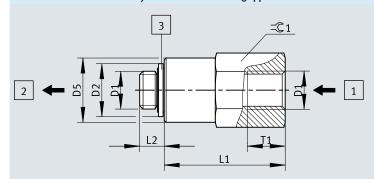
- [1] Suction side[2] Tube side

	D1	D3 Ø	L1	L2	T1	=© 1
ISV-M5	M5	2	15	4,3	5,5	8
ISV-1/8	G1/8	4	36	6,5	11	13
ISV-1/4	G1/4	4	37,5	8	11	17
ISV-3/8	G3/8	4	42	9	13	22

Dimensions

Dimensions – Vacuum security valves ISV for suction grippers

Download CAD data & www.festo.com



- [1] Suction side[2] Tube side[3] Sealing ring

	D1	D2 Ø	D5 Ø	L1	L2	T1	= © 1
ISV-M4	M4	7,8	7	10,7	3,8	5	7
ISV-M6	M6	8,4	14	28,3	5	5	14
ISV-M10	M10	13	17	32	6,5	10	17

Ordering data

Pneumatic connection, port 1	Required suction volumetric flow at -0.05 MPa (-0.5 bar, -7.25 psi)	Product weight	Part no.	Type
M5	1 l/min	4 g	151217	ISV-M5
G1/8	2 l/min	9 g	33969	ISV-1/8
G1/4	1.6 l/min	16 g	33970	ISV-1/4
G3/8	1.5 l/min	33 g	33971	ISV-3/8

Ordering data – Vacuum security valve	Pneumatic connection, port 1	Required suction volumetric flow at -0.05 MPa (-0.5 bar, -7.25 psi)	Product weight	Part no.	Туре
	M4 M6 M10	1 l/min 2 l/min	1.5 g 14 g 18 g	545996 545997 545998	ISV-M4 ISV-M6 ISV-M10