

Vacuum generators

Key features

Product overview

All Festo vacuum generators have a single-stage design and operate according to the Venturi principle. The product series described below have been designed for a wide range of applications. The different performance classes of the individual product series make it possible to select vacuum generators tailored to suit the specific requirements of each application.

Standard and inline ejectors





- Nominal width 0.45 ... 3 mm
- Max. vacuum
 93%
- Temperature range
 0 ... +60°C

Datasheets -> Internet: vn

→ Page 4

- A range of extremely effective generators suitable for use directly in the workspace
- Available as a straight or T-shaped design
- Minimal space required
- Low cost
- No wearing parts
- Extremely fast evacuation time
- Optional vacuum switch
- Optional additional functions:
 - Integrated ejector pulse
 - Electrical control for vacuum ON/OFF
 - Combination of ejector pulse and actuation



VAD/VAK

- Nominal width
 0.5 ... 1.5 mm
- Max. vacuum 80%
- Temperature range -20 ... +80°C
- Range of vacuum generators with sturdy aluminium housing
- VAK-...: integrated volume, VAD-...: connection for external volume
- Maintenance-free
- VAK: reliable setting down of workpieces

Vacuum generators

Key features		
Compact ejectors OVEM		Datasheets → Internet: ovem
	 Nominal width 0.45 2 mm Max. vacuum 93% Temperature range 0 +50°C 	 Compact design Minimal installation effort Short switching times Integrated solenoid valves for vacuum ON/OFF and ejector pulse Filter with display Vacuum sensor with LCD display for continuous monitoring of the entire vacuum system Optional air saving function Reliable setting down of workpieces Blocking of multiple vacuum generators on a common supply manifold
VADM/VADMI		Datasheets → Internet: vadm
	 Nominal width 0.45 3 mm Max. vacuum 85% Temperature range 0 +60°C 	 Compact design Minimal installation effort Short switching times Integrated solenoid valve (on/off) VADMI: additional integrated solenoid valve for ejector pulse Filter with display Optional air saving function Optional vacuum switch Reliable setting down of workpieces
VAD-M		Datasheets → Internet: vad-m
	 Nominal width 0.7 2 mm Max. vacuum 85% Temperature range 0 +40°C 	 Compact design Minimal installation effort Short switching times Integrated solenoid valve (on/off) VAD-M-I: additional integrated solenoid valve for ejector pulse Reliable setting down of workpieces

Vacuum generators

Key features

At a glance

- Compressed air flowing from 1 to 3 generates a vacuum at port 2 in accordance with the ejector principle.
- The low exhaust noise during blowing can be further dampened by using a silencer in port 3.
- Workpieces can be picked up in any position. When the compressed air is switched off, suction stops and the vacuum breaks down.

Vacuum generator VAD-... without ejector pulse



- Workpieces can be picked up in any position
- Sturdy and resistant to external influences
- Easy to install
- No moving parts, maintenance-free
- Connecting threads and mounting holes available

- During suction with vacuum generator VAK, a volume of approx. 32 cm³ is filled with compressed air; this creates an ejector pulse when the input pressure is switched off, reliably releasing the workpiece from the suction cup.
- Max. switching frequency approx. 10 Hz at 6 bar and approx. 1 m suction line.

Vacuum generator VAK-... with ejector pulse



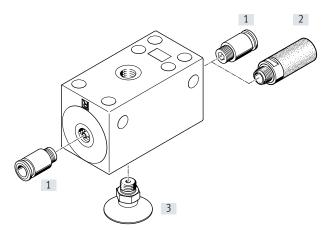
- Quick and reliable setting down of parts via an ejector pulse from a pre-filled reservoir
- Robust vacuum generator for a broad field of applications
- Optional silencer

Type codes

001	Series	
VAD	Vacuum generator	
VAK	Vacuum generator with ejector pulse	

002	Pneumatic connection	
M5	Female thread M5	
1/8	Female thread G1/8	
1/4	Female thread G1/4	
3/8	Female thread G3/8	

Peripherals overview



Mou	nting attachments and accessories	
		→ Page/Internet
[1]	Push-in fitting	quick star
	QS	
[2]	Silencers	u
	U/UC	
[3]	Suction cups	vas
	VAS/VASB	
-	Suction gripper	esg
	ESG	
-	Suction cup holder	esh
	ESH	
-	Suction cup	ess
	ESS	

Datasheet



- 📥 -

- 📕 - Temperature range -20 ... +80°C

> Operating pressure 1.5 ... 10 bar



General technical data

ocherat teennieut aata										
Гуре		VAD	VAD							
Size		M5	G1/8	G1/4	G3/8	G1/4				
Nominal width of Laval nozzle	[mm]	0.5	0.8	1	1.5	1				
Ejector characteristics		High vacuum								
Max. vacuum	[%]	80								
Pneumatic connection 1		M5	G1/8	G1/4	G3/8	G1/4				
Vacuum port		M5	G1/8	G1/4	G3/8	G1/4				
Pneumatic connection 3		M5	G1/8	G1/4	G3/8	G1/4				
Design		T-shape								
Integrated function		-				Ejector pulse, pneumatic				
Type of mounting		Via through-hole								
Mounting position		Any								

Operating and environmental conditions Operating pressure [bar] 1 5 10

Operating pressure	[Dai]	1.5 10
Operating medium		Compressed air to ISO 8573-1:2010 [7:4:4]
Note on the operating/		Lubricated operation possible (in which case lubricated operation will always be required)
pilot medium		
Ambient temperature	[°C]	-20+80
Temperature of medium	[°C]	-20+80
Corrosion resistance class CRC ¹⁾		2

1) Corrosion resistance class CRC 2 to Festo standard FN 940070

Moderate corrosion stress. Indoor applications in which condensation can occur. External visible parts with primarily decorative surface requirements which are in direct contact with a normal industrial environment.

Switching time [s] as a function of vacuum [bar] at operating pressure 6 bar and measurement volume 1 l

Type Size		VAD	VAK			
		M5	G1/8	G1/4	G3/8	G1/4
Evacuation						
At vacuum	0.2 bar	1.3	0.51	0.29	0.142	0.29
	0.4 bar	3.53	1.38	0.745	0.35	0.745
	0.6 bar	8.18	3.41	1.69	0.817	1.69
	0.8 bar	26.6 ¹⁾	11.67	4.04 ¹⁾	2.72	4.04 ¹⁾
Pressurisation						
At vacuum	0.2 bar	2.8	0.89	0.61	0.265	-
	0.4 bar	3.8	1.3	0.89	0.372	-
	0.6 bar	4.65	1.64	1.12	0.46	-
	0.8 bar	5.45	1.98	1.32	0.536	-

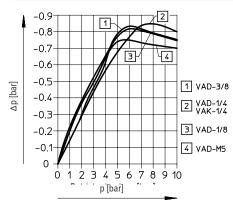
1) At 0.75 bar vacuum

I

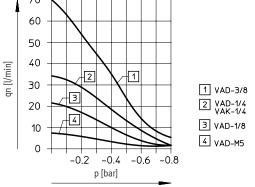
Datasheet

Materials

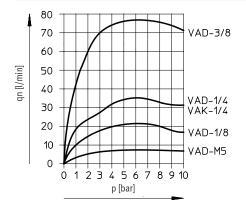
Vacuum Δp as a function of operating pressure p



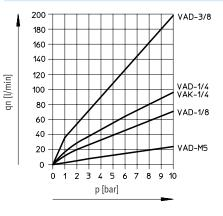
Suction capacity qn as a function of vacuum p 70



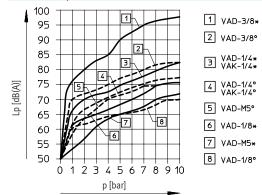
Suction capacity qn as a function of operating pressure p



Air consumption qn as a function of operating pressure p

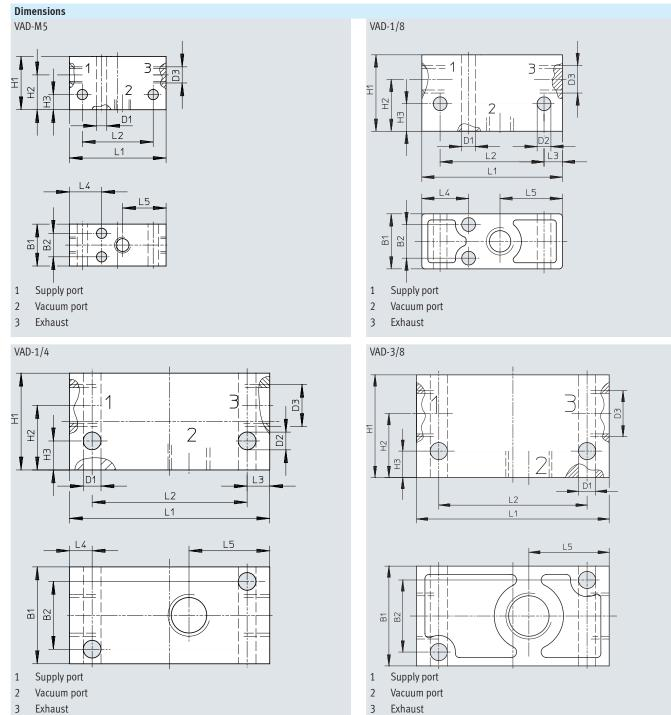


Noise level L_p as a function of operating pressure p



* = without silencer; ° = with silencer

Datasheet



- 3
- Exhaust

Туре Β1 B2 D1 D2 D3 H1 H2 H3 L1 L2 L3 L4 L5 Ø Ø VAD-M5 7.3 3.2 M5 16.5 10.8 30 22 10 13 4.7 13.5 _ VAD-1/8 18 11 4.5 4.5 G1/8 25 17 9 46 34 6 15.3 20.4 VAD-1/4 30 48 30 21 5.5 5.5 G1/4 20 9 62 7 7 25 VAD-3/8 37 9.5 53.5 29 36 26 6.2 G3/8 23 69.5 _ _ _

Datasheet

Dimensions VAK-1/4				5 7 ¥												
				H			I	[2] Conr 1 Supp	native co nection fo oly port num port nust			ne				
Туре	B1	B2 ±0.1	B3	D1	D2 Ø	D3	D4 Ø	D5	H1	H2	H3	H4 ±0.1	L1	L2 ±0.1	L3	L4
VAK-1/4	40	22	5	G1/4	20	G1/4	5.5	M6	70	~20	22	9	58	36	50	4.5
Ordering data Pneumatic connection [mm]				Weight [g]				Part no	Part no. Type							
Without ejector pulse M5							14			10	293	VAD-M5				
G1/8		0.5			40	14			19293 14015		VAD-M5 VAD-1/8					
G1/4		1			90			9394		VAD-1/4						
01/4							155			19294		VAD-3/8				
G3/8			1.5													

Festo - Your Partner in Automation





1 Festo Inc.

5300 Explorer Drive Mississauga, ON L4W 5G4 Canada

Festo Customer Interaction Center Tel: 1 877 463 3786 Fax: 18773933786 Email: customer.service.ca@festo.com ventas.mexico@festo.com



2 Festo Pneumatic

Av. Ceylán 3, Col. Tequesquináhuac 54020 Tlalnepantla, Estado de México

Multinational Contact Center 01 800 337 8669



3 Festo Corporation 1377 Motor Parkway Suite 310 Islandia, NY 11749



4 **Regional Service Center** 7777 Columbia Road Mason, OH 45040

Festo Customer Interaction Center 1 800 993 3786 1 800 963 3786 customer.service.us@festo.com

Subject to change

f 🗾 in 🛗 www.festo.com/socialmedia

Connect with us



www.festo.com