

#### **Pneumatic Terminal**

with Indicator

Type LT-2-PK-3-DA for 3/16 in / 3 mm Tube

Type LT-2-PK-4-DA for 1/4 in / 4 mm Tube

## End Clamp (2 pieces)

Type LTE

Pneumatic terminals are mounted at control unit inputs or outputs to indicate incoming or outgoing signals.

Each pneumatic terminal has two barbed fittings with direct passage, including a built-in pressure indicator. For labeling, a groove is provided to accommodate Type BZ labels. Pneumatic terminals are fastened to Type NRC mounting rails.

### **Distributor Segment**

Type LTV-2-PK-3

LTV-2-PK-4

#### **Distributor End Piece Kit**

Type LTE-1/4-DA

The distributor segments can be easily interconnected and are secured to the mounting rail with the end pieces.

A maximum of 15 distributor segments with a common air supply may be mounted together. Sections may be combined in any way desired. Each segment has a groove to accommodate Type BZ labels. A pressure indicator is built into one of the end pieces.

Accessories:

# Mounting Rail

Type NRC-32-2000

G-Rail for DIN EN 50035

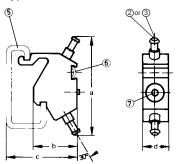
See page 555

Identification Labels Type BZ-NUM-1-50

Type BZ-NUM-51-100

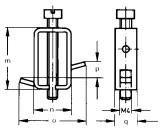
See page 556

#### Type LT-2-PK-...

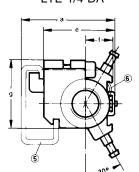


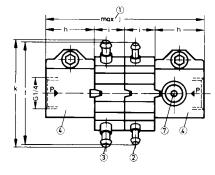
- ① Max. no. of distributor sections = 15
- ② Barbed fitting for 3/16 in / 3 mm tubing
- 3 Barbed fitting for 1/4 in / 4 mm tubing
- 4 End pieces, Type LTE-1/4-DA
- (5) Mounting rail, Type NRC-32-2000 (order separately)
- 6 Label groove
- 7 Pressure indicator

# Type LTE



Type LTV-... LTE-1/4-DA





### Dimensions

a 1.50 in / 38 mm b 0.67 in / 17 mm

c 1.06 in / 27 mm d 0.39 in / 10 mm e 1.14 in / 29 mm

f 0.43 in / 11mm

g 1.08 in / 27.5 mm h 0.79 in / 20 mm i 0.47 in / 12 mm j 8.66 in / 220 mm

k 1.73 in / 44 mm l 1.65 in / 42 mm m 0.91 in / 23 mm

n 0.55 in / 14 mm o 0.98 in / 25 mm p 0.24 in / 6 mm

q 0.31 in / 8 mm

Order Number	Part No./ Type	5866 LT-2-PK-3-DA	5869 LT-2-PK-4-DA	6847 LTV-2-PK-3	6848 LTV-2-PK-4	6849 LTE-1/4-DA	8637 LTE
Medium		Compressed air (filtered, lubricated or unlubricated)					
Design		Pneumatic terminal with pressure indicator		Distributor segment		Distributor end piece kit	End clamp (pair)
Mounting	NRC-32 mounting	32 mounting rail			Clamps in mounting rail		
Connection	Barbed fitting for plastic tubing				Thread		
		3/16 in / 3 mm	1/4 in / 4 mm	3/16 in / 3 mm	1/4 in / 4 mm	G 1/4 ISO	_
Orifice Size		0.09 in / 2.4 mm	0.13 in / 3.4 mm	0.09 in / 2.4 mm	0.13 in / 3.4 mm	0.39 in / 10 mm	-
C <sub>V</sub> Factor	0.175 C <sub>V</sub> / 175 l/min   0.37 C <sub>V</sub> / 370 l/min   -					•	
Pressure Range *		1.5 to 120 psi / 0.1 to 8 bar					-
Materials		Housing: Plastic; Barbed fittings: Brass Pla				Plastic, Al	Steel
Weight		0.011 lb / 0.005 kg	0.013 lb / 0.006 kg	0.015 lb / 0.006 kg	0.013 lb / 0.007 kg	0.110 lb / 0.050 kg	0.022 lb / 0.010 kg

<sup>\* 14</sup> to 140°F / -10 to +60°C

# **Festo - Your Partner in Automation**





1 Festo Inc.

5300 Explorer Drive Mississauga, ON L4W 5G4 Canada

### **Festo Customer Interaction Center**

Tel: 1877 463 3786 Fax: 1877 393 3786



# 2 Festo Pneumatic

Av. Ceylán 3, Col. Tequesquináhuac 54020 Tlalnepantla, Estado de México

### **Multinational Contact Center**

01 800 337 8669



### 3 Festo Corporation

1377 Motor Parkway Suite 310 Islandia, NY 11749



### **Regional Service Center**

7777 Columbia Road Mason, OH 45040

### **Festo Customer Interaction Center**

1 800 993 3786 1 800 963 3786 customer.service.us@festo.com

Connect with us









