

**Connecting Shafts KSK** 

# **Connecting shafts KSK** Key features and type code

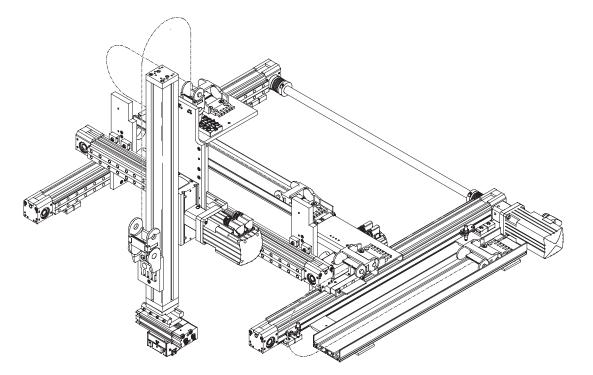
## At a glance

Electrical axes DGE-... are often combined to form multi-axis systems. It is particularly important when realising gantry systems with a long gantry axis and heavy loads that the two basic axes be driven synchronously. For

these systems, two axes with toothed belt drive are generally coupled with a shared motor and synchronised using

a connecting shaft. Connecting shafts are available for sizes 25, 40 and 63.

**FESTO** 



## Type code

		KSK
		Lion
Туре		
KSK	Connecting shaft	
Size		
25	for toothed belt axis DGE-25ZR-KF	
40	for toothed belt axis DGE-40ZR-KF	
63	for toothed belt axis DGE-63ZR-KF	
Centre-to	o-centre distance between the axes	

# Connecting shafts KSK

Technical data

## Connecting shaft KSK

- **O** - Size 25, 40 and 63 mm

General technical data				
Size		25	40	63
Basic moment of inertia	[kg cm <sup>2]</sup>	0.31	1.47	13.10
if L1 = 0 mm				
Additional moment of	[kg cm <sup>2</sup> /m]	0.34	0.80	3.35
inertia per 1 m L1				
Max. permissible	[mm]	±2		
axial offset				
Basic weight	[kg]	0.22	0.36	1.8
if L1 = 0 mm				
Additional weight	[kg/m]	0.32	0.48	0.8
per 1 m L1				

Accessories

Electrical positioning systems

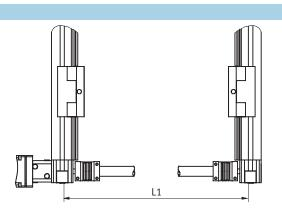
Operating and envir	onmental condition	ns							
Size		25	63						
Ambient temperature [°C] –10 +40									
Corrosion resistance	class CRC <sup>1)</sup>	2							
Materials	Hubs	Wrought aluminium alloy							
Coupling	Dupling Bellows High-alloy steel								
Materials		High-alloy steel							
Connecting tube									

1) Corrosion resistance class 2 according to Festo standard 940 070

Components requiring moderate corrosion resistance. Externally visible parts with primarily decorative surface requirements which are in direct contact with a surrounding industrial atmosphere or media such as cooling or lubricating agents.

#### Distance (centre-to-centre distance L1) between the axes

A connecting shaft consists of a connecting tube with two couplings attached to its ends. The connecting shaft transmits the required torque, and thus avoids misalignment between the axes. It also ensures slip-free transmission, resulting in identical travel at both axes. The centre-to-centre distance between the two axes must be entered under distance (see table).



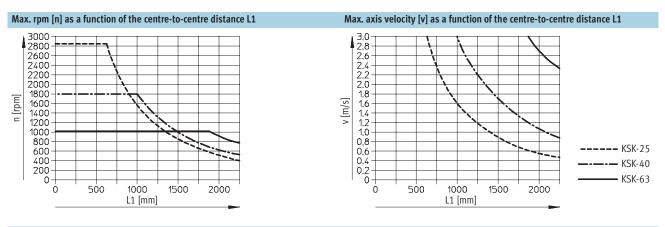
Size		25	40	63
L1 <sub>min.</sub>	[mm]	200	250	350
L1 <sub>max.</sub>	[mm]	2 000	2 000	2 000

# FESTO

# **Connecting shafts KSK**

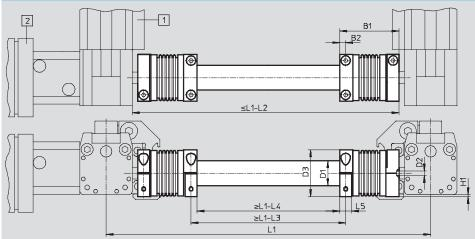
Technical data

# FESTO



## Dimensions and ordering data

Download CAD data → www.festo.com/en/engineering



Size	B1	B2	D1	D2	D3	H1	L1	L2	L3	L4	L5	Part No.	Туре
			Ø	Ø	Ø								
[mm]													
25	50	5.1	21.27	8	40	1.6	Required centre-to-	51.4	133.6	156.4	10.2	196 587	KSK-25
40	59	6.5	26.52	15	49	2.5	centre distance between	71.4	164.4	194.6	13.1	196 588	KSK-40
63	94	10.8	41.6	25	81	6	the axes	114.6	261.4	305.6	21.6	196 589	KSK-63

# - 🗍 - Note

Specify the centre-to-centre distance L1 in the type code when ordering.

#### Ordering example:

Two toothed belt axes DGE-40-ZR are to be linked using a connecting shaft and a centre-to-centre distance L1 = 1 000 mm The following connecting shaft must be ordered: Type: KSK-40-1000 Part No.: 196 588

# **Product Range and Company Overview**

### A Complete Suite of Automation Services

Our experienced engineers provide complete support at every stage of your development process, including: conceptualization, analysis, engineering, design, assembly, documentation, validation, and production.



**Custom Automation Components** Complete custom engineered solutions



**Custom Control Cabinets** Comprehensive engineering support and on-site services



**Complete Systems** Shipment, stocking and storage services

## **The Broadest Range of Automation Components**

With a comprehensive line of more than 30,000 automation components, Festo is capable of solving the most complex automation requirements.



Electromechanical Electromechanical actuators, motors, controllers & drives



**Pneumatics** Pneumatic linear and rotary actuators, valves, and air supply



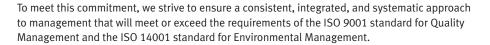
PLC's and I/O Devices PLC's, operator interfaces, sensors and I/O devices

#### Supporting Advanced Automation... As No One Else Can!

Festo is a leading global manufacturer of pneumatic and electromechanical systems, components and controls for industrial automation, with more than 12,000 employees in 56 national headquarters serving more than 180 countries. For more than 80 years, Festo has continuously elevated the state of manufacturing with innovations and optimized motion control solutions that deliver higher performing, more profitable automated manufacturing and processing equipment. Our dedication to the advancement of automation extends beyond technology to the education and development of current and future automation and robotics designers with simulation tools, teaching programs, and on-site services.

#### Quality Assurance, ISO 9001 and ISO 14001 Certifications

Festo Corporation is committed to supply all Festo products and services that will meet or exceed our customers' requirements in product quality, delivery, customer service and satisfaction.





© Copyright 2008, Festo Corporation. While every effort is made to ensure that all dimensions and specifications are correct, Festo cannot guarantee that publications are completely free of any error, in particular typing or printing errors. Accordingly, Festo cannot be held responsible for the same. For Liability and Warranty conditions, refer to our "Terms and Conditions of Sale", available from your local Festo office. All rights reserved. No part of this publication may be reproduced, distributed, or transmitted in any form or by any means, electronic, mechanical, photocopying or otherwise, without the prior written permission of Festo. All technical data subject to change according to technical update.



# **Festo North America**

#### **United States**

#### **Customer Resource Center**

502 Earth City Expy., Suite 125 Earth City, MO 63045

For ordering assistance, or to find your nearest Festo Distributor, Call: 1.800.99.FESTO Fax: 1.800.96.FESTO Email: customer.service@us.festo.com

For technical support, Call: 1.866.GO.FESTO Fax: 1.800.96.FESTO Email: product.support@us.festo.com

#### Headquarters

Festo Corporation 395 Moreland Road P.O. Box 18023 Hauppauge, NY 11788 www.festo.com/us

#### **Sales Offices**

Appleton

N. 922 Tower View Drive, Suite N Greenville, WI 54942

**Boston** 120 Presidential Way, Suite 330 Woburn, MA 01801

**Chicago** 1441 East Business Center Drive Mt. Prospect, IL 60056

Dallas 1825 Lakeway Drive, Suite 600 Lewisville, TX 75057

**Detroit** - Automotive Engineering Center 2601 Cambridge Court, Suite 320 Auburn Hills, MI 48326

New York 395 Moreland Road Hauppauge, NY 11788

Silicon Valley 4935 Southfront Road, Suite F Livermore, CA 94550

#### Mexico

#### Headquarters

Festo Pneumatic, S.A. Av. Ceylán 3, Col. Tequesquinahuac 54020 Tlalnepantla, Edo. de México Call: 011 52 [55] 53 21 66 00 Fax: 011 52 [55] 53 21 66 65 Email: festo.mexico@mx.festo.com www.festo.com/mx



#### **Design and Manufacturing Operations**



East: 395 Moreland Road, Hauppauge, NY 11788



Central: 1441 East Business Center Drive, Mt. Prospect, IL 60056



West: 4935 Southfront Road, Suite F, Livermore, CA 94550

## Canada

Headquarters Festo Inc. 5300 Explorer Drive Mississauga, Ontario L4W 5G4 Call: 1.905.624.9000 Fax: 1.905.624.9001 Email: info.ca@ca.festo.com www.festo.com/ca



#### **Festo Worldwide**

Argentina Australia Austria Belarus Belgium Brazil Bulgaria Canada Chile China Colombia Croatia Czech Republic Denmark Estonia Finland France Germany Great Britain Greece Hong Kong Hungary India Indonesia Iran Ireland Israel Italy Japan Latvia Lithuania Malaysia Mexico Netherlands New Zealand Norway Peru Philippines Poland Romania Russia Serbia Singapore Slovakia Slovenia South Africa South Korea Spain Sweden Switzerland Taiwan Thailand Turkey Ukraine United States Venezuela

#### www.festo.com