FESTO



Key features

FESTO

At a glance

Powerful – reducing cycle times with optimum motion

Reducing cycle times is a requirement of all customers. There are limits, however, to what is possible based on, for example, the mechanical system, the travel distances or the maximum forces acting on a workpiece.

The challenge is to be quick and at the same time protect the mechanical system. The multi-axis controller CMXR offers the following features:

- · Motion path smoothing
- Ramp shapes for acceleration
- · Constant path speed

Economical – reducing costs with easy configuration

Reducing costs is always an important issue. The Festo Configuration Tool (FCT) in combination with the programming language Festo Teach Language (FTL) makes configuration quick and easy and significantly shortens configuration times.

This enables the full focus to be on developing the application, since the basic motion programs are contained in the CMXR. The FTL programming tool utilises these basic programs. The FTL programs can therefore be used immediately.

Reliable – easy handling of tools in three dimensions

The flange is not the end of a kinematic system. Mounted on the flange are the tools, which can, for example, comprise pneumatic drives such as the semi-rotary drive DRQD. Tools oriented other than vertically are a challenge for a controller. The CMXR enables the end position of the tool, for example a vacuum suction cup, to be defined three-dimensionally and

transfers this point to the programmed path. This feature also makes it easy to move the threedimensionally positioned tool in the direction of the tool's path simply by pressing a button on the teach pendant CDSA. The teach-in of positions on parts slides, for example, is thus very easy and efficient.

Reliable – easy integration with finished interfaces

The CMXR system offers fully defined interfaces for actuation via an external controller. This can be done with a simple method using digital signals or via a Profibus.

These interfaces enable programs to be selected, started or stopped, for example. The Profibus variant also offers the option of reading or writing variables from the CMXR controller.

This transfer of variables enables movements to be influenced or even coupled with a process running on the external controller. To minimise the complexity when using an external PLC, modules for the PLC systems Siemens Simatic S7 and systems based on CoDeSys V2.3 are supplied for actuation via Profibus.

Flexible – from simple to complex kinematic systems

Cartesian system



Tripod



The multi-axis controller CMXR is the heart of a complete kinematic system solution. It combines a mechanical system, electrical drive technology and control technology into a complete motion control package with integrated and harmonised interfaces for all system components involved.

The multi-axis controller enables simple axis movements, from point to point to complex path control. It is able to control simple and complex kinematic systems with up to 6 degrees of freedom in three dimensions. These include, among others, linear and three-dimensional gantries (Cartesian systems) as well as tripod kinematic systems.

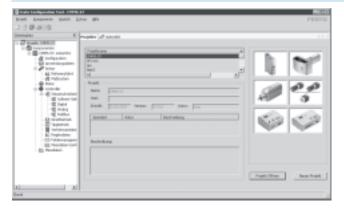


Key features

FESTO

At a glance

Convenient – quick and easy configuration



The main requirements for product configuration software are speed, reliability and user-friendliness. The multi-axis controller CMXR, like other products from Festo, is configured via the Festo Configuration Tool (FCT). Electrical variables (e.g. inputs and

outputs) as well as mechanical variables (e.g. choice of the kinematic system) are defined in the configuration. The sophisticated user guidance system guarantees quick and easy configuration of the complex multi-axis system.

Transparent - programming in plain text with FTL

Via teach pendant CDSA



Via Festo Configuration Tool (FCT)



The motion programs are programmed using the text-based macro programming tool of the Festo Teach Language (FTL). This powerful programming tool contains macros, for example for movements, dynamic settings up to I/O processing of peripheral devices

such as grippers, for example, and has been specially developed for the CMXR. Programming can be done online via the teach pendant CDSA or offline via the FTL programming editor. The FTL editor is integrated in the Festo Configuration Tool (FCT).

Convenient – easy programming via teach-in



When creating a motion program, the motion sequence is very often known but not the precise position to be approached, for example of a gripper or a tray. These can only be determined directly during commissioning by means of accurate approaching. The CMXR in combination with the teach pendant CDSA offers dialogue-based software for this purpose, thus enabling quick and easy teach-in of the necessary positions.

Flexible – mobile operation and monitoring with CDSA



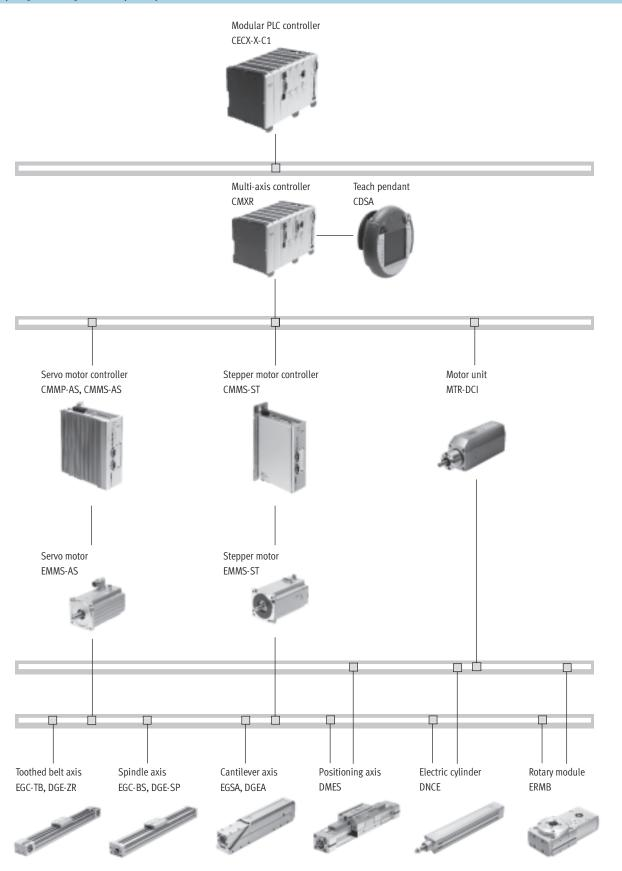
The teach pendant CDSA features an emergency stop switch as well as a 3-stage enabling key. Both devices are designed with two channels and are prepared for integration in the customer's safety circuits. The purpose of the enabling key is to approve the drive power during set-up. In addition to the hardware and ergonomic handle, the CDSA also features a colour touch screen as an alternative to the keypad for starting actions.



FESTO

Key features

Everything from a single source – perfectly co-ordinated



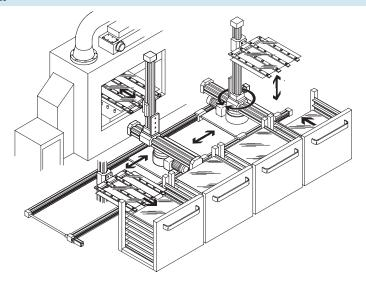


Key features

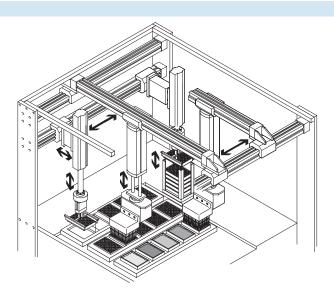
FESTO

Application examples

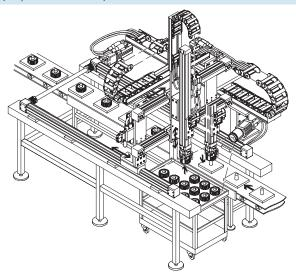
Removing and palletising workpieces



Handling and picking carrier trays



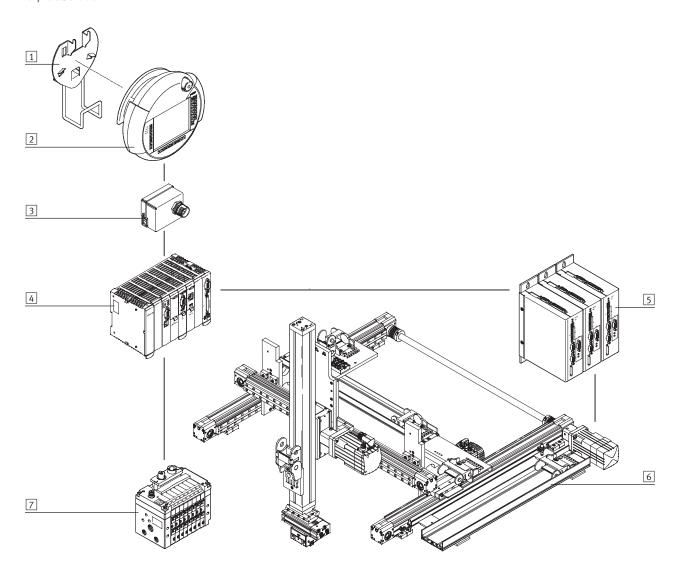
Feeding workpieces with simultaneous quality inspection via a vision system





Multi-axis controllers CMXR Peripherals overview

FESTO





Multi-axis controllers CMXR Peripherals overview



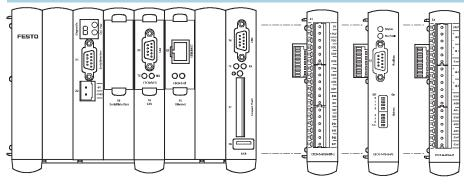
Acces	sories		
	Туре	Brief description	→ Page/Internet
1	Retainer	Wall fixture for the teach pendant CDSA with cable suspension	22
	CAFM		
2	Teach pendant	For operating, monitoring and programming the multi-axis controller CMXR-C1	20
	CDSA		
3	Interface housing	Adapter for connecting the teach pendant CDSA outside a control cabinet with the controller CMXR	23
	CAMI	inside a control cabinet	
4	Multi-axis controller	Enables simple axis movements, from point to point to complex path control	9
	CMXR		
5	Motor controller	For controlling stepper or servo motors from Festo via a CAN interface	cmm
	CMM		
6	Three-dimensional gantry	Wide range of kinematic systems within the multi-axis modular system from Festo	three-dimensional
			gantry
7	Valve terminal	The multi-axis controller enables the connection of peripheral devices, for example valve terminals,	valve terminal
		via a CAN interface	
-	Cables and plugs	Connecting cables and plugs for connecting the individual devices	23



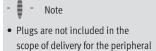
FESTO

Peripherals overview and type codes

Controller CMXR-C1 with peripheral modules



Peripheral modules	eripheral modules						
Туре	Brief description	→ Page/Internet					
Input/output module, digital	8 digital inputs	12					
CECX-D-8E8A-NP-2	8 digital outputs						
Input module, digital	16 digital inputs	14					
CECX-D-16E							
Output module, digital	• 14 digital outputs	15					
CECX-D-14A-2							
Input/output module, analogue	4 analogue voltage inputs	16					
CECX-A-4E4A-V	4 analogue voltage outputs						
Input/output module, analogue	4 analogue current inputs	16					
CECX-A-4E4A-A	4 analogue current outputs						
Encoder interface	2 encoder interfaces	18					
CECX-C-2G2							
Fieldbus interface	Profibus slave DP-V0	19					
CECX-F-PB-S-VO							



modules (plugs → 23)

Additional product information www.festo.com

- Max. 1 Profibus slave module can be used
- Max. 8 peripheral modules can be used

Type codes

CMXR — C1

Type

CMXR Multi-axis controller

Controller

C1 Controller 1



Multi-axis controllers CMXR Technical data

FESTO

Controller CMXR-C1





General technical data					
Operating voltage range	[V DC]	19.2 30			
Nominal operating voltage	[V DC]	24			
Power consumption at 24 V	[W]	14			
Max. power consumption	[W]	69			
Max. protection	[A]	10			
Type of mounting		On H-rail (TS 35x7.5)			
Controller operating mode		Manual			
Operating elements		CTRL button			
Status display		7-segment display			
		LED green = power			
Supported kinematic systems		2-axis gantries			
		3-axis gantries			
		Any interpolation			
		Tripod			
Total number of axes		6			
Breakdown of the axes		3 basic axes			
		3 auxiliary axes			
		1 manual axis			
CPU data		64 MB DRAM			
		400 MHz processor			
Memory card		Compact Flash ≥ 128 MB			
Control methods		I/O standalone			
		1/0 (161/160)			
		I/O + Profibus DP			
		Profibus DP			
Program organisation		Via FTL programs			
Configuration support		FCT (Festo Configuration Tool)			
Command set		Mathematical functions			
Max. number of commands		Approx. 1,500			
Programming software		FCT (Festo Configuration Tool)			
		CDSA-D1-VX			
Programming language		FTL (Festo Teach Language)			
		Text-based macro language			
USB interface		USB 1.1			
Protection class					
Product weight	[g]	580			
Materials					
Note on materials		Contains PWIS (paint-wetting impairment substances)			
		RoHS-compliant			

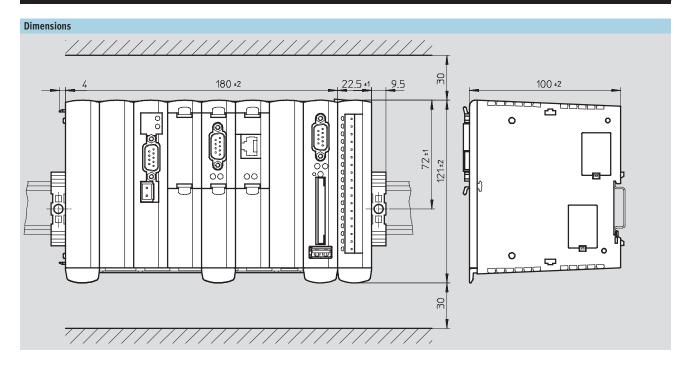


FESTO

Technical data

Technical data – Interfaces		
Ethernet		
Connector plug		RJ45 socket, 8-pin
Transmission speed	[Mbps]	10/100
Supported protocols		TCP/IP
Fieldbus interface		
Туре		CAN bus
Number		2x CANopen masters
Connection technology		Sub-D plug, 9-pin
Max. fieldbus transmission rate	[Mbps]	1
		Can be set via software
Electrical isolation		No

Operating and environmental condition	Pperating and environmental conditions					
Ambient temperature	[°C]	5 55				
Storage temperature	[°C]	-40 +70				
Resistance to shock		EN 60068-2-27 EA				
		15 g, 11 ms (half-sine)				
Resistance to vibration		EN 60068-2-6-FC				
		5 9 Hz 3.5 mm				
		9 150 Hz 1g				
Relative air humidity	[%]	10 95				
Protection class		IP20				
CE mark (see declaration of conformity)		To EU EMC Directive				
Certification		cULus Listed (OL)				
		C-Tick				





FESTO

Technical data

Ordering data	
Controller	Part No. Type
	552095 CMXR-C1

Ordering data – Docum	nentation ¹⁾			
	Language	Part No. Type		Part No. Type
		System manual		Programming manual
	DE	560309 GDCP-CMXR-SY-DE	1	560315 GDCP-CMXR-SW-DE
	EN	560310 GDCP-CMXR-SY-EN		560316 GDCP-CMXR-SW-EN
	ES	560311 GDCP-CMXR-SY-ES	1	560317 GDCP-CMXR-SW-ES
	FR	560312 GDCP-CMXR-SY-FR	1	560318 GDCP-CMXR-SW-FR
	IT	560313 GDCP-CMXR-SY-IT		560319 GDCP-CMXR-SW-IT
	SV	560314 GDCP-CMXR-SY-SV	1	560320 GDCP-CMXR-SW-SV
		Hardware manual		Control interface manual
	DE	560321 GDCP-CMXR-HW-DE		560327 GDCP-CMXR-F-DE
	EN	560322 GDCP-CMXR-HW-EN		560328 GDCP-CMXR-F-EN
	ES	560323 GDCP-CMXR-HW-ES		560329 GDCP-CMXR-F-ES
	FR	560324 GDCP-CMXR-HW-FR		560330 GDCP-CMXR-F-FR
	IT	560325 GDCP-CMXR-HW-IT		560331 GDCP-CMXR-F-IT
	SV	560326 GDCP-CMXR-HW-SV		560332 GDCP-CMXR-F-SV

¹⁾ User manual in paper form is not included in the scope of delivery



Multi-axis controllers CMXR Technical data

FESTO

Input/output module, digital CECX-D-8E8A-NP-2





General technical data					
Operating voltage range	[V DC]	19.2 30			
Nominal operating voltage	[V DC]	24			
Electrical connection technology for I/O		Socket strip, grid 5.08 mm			
Power consumption at 5 V	[W]	0.4			
Power consumption at 24 V	[W]	1.9			
Protection class					
Product weight [g]		135			
Materials					
Note on materials		Contains PWIS (paint-wetting impairment substances)			
		RoHS-compliant			

Technical data					
Digital inputs					
Number		8			
Fast clock pulse inputs		2, interruptible, response time 50 µs			
Input voltage	[V DC]	24			
Nominal value for FALSE	[V DC]	≤5			
Nominal value for TRUE	[V DC]	≥15			
Input signal delay	[ms]	20, 100, adjustable			
	[kHz]	12 with interrupt input			
Electrical isolation		Yes, via optocoupler			
Status display		Green LED			
Switching logic		NPN (negative switching)			
Digital outputs					
Number		8			
Contact		Transistor			
Output voltage	[V DC]	24			
Output current [A]		2 with 50% concurrence			
Short circuit proof		Yes			
Electrical isolation		Yes, via optocoupler			
Status display		Orange LED			
Switching logic		PNP (positive switching)			



FESTO

Technical data

Operating and environmental conditions				
Ambient temperature	[°C]	5 55		
Storage temperature	[°C]	-40 +70		
Resistance to shock		EN 60068-2-27 EA		
		15 g, 11 ms (half-sine)		
Resistance to vibration		EN 60068-2-6-FC		
		5 9 Hz 3.5 mm		
		9 150 Hz 1g		
Relative air humidity	[%]	10 95		
Protection class		IP20		
Certification		cULus Listed (OL)		

Ordering data	Ordering data							
Input/output module, o	Input/output module, digital			Documentation ¹⁾				
	Part No.	Туре			Language	Part No.	Туре	
	552099	CECX-D-8E8A-NP-2			DE	560585	GDCC-CECX-D-8E8A-NP-DE	
					EN	560586	GDCC-CECX-D-8E8A-NP-EN	
					ES	560587	GDCC-CECX-D-8E8A-NP-ES	
					FR	560588	GDCC-CECX-D-8E8A-NP-FR	
**•• *					IT	560589	GDCC-CECX-D-8E8A-NP-IT	
					SV	560590	GDCC-CECX-D-8E8A-NP-SV	

¹⁾ User manual in paper form is not included in the scope of delivery



Technical data

FESTO

Input module, digital CECX-D-16E





General technical data					
Electrical connection technology for I/O		Socket strip, grid 5.08 mm			
Power consumption at the system bus	[W]	0.4			
Protection class					
Product weight	[g]	130			
Materials					
Note on materials		Contains PWIS (paint-wetting impairment substances)			
		RoHS-compliant			

Technical data	Technical data				
Digital inputs					
Number		16			
Fast clock pulse inputs		2, interruptible, response time 100 μs			
Input voltage	[V DC]	24			
Nominal value for FALSE	[V DC]	≤5			
Nominal value for TRUE	[V DC]	≥15			
Input signal delay	[ms]	20, 200, adjustable			
	<u> </u>	Additionally 0.2 ms with interrupt inputs			
Electrical isolation		Yes, via optocoupler			
Status display	[V DC]	LED			

Operating and environmental conditions			
Ambient temperature	[°C]	5 55	
Storage temperature	[°C]	-40 +70	
Resistance to shock		EN 60068-2-27 EA	
		15 g, 11 ms (half-sine)	
Resistance to vibration		EN 60068-2-6-FC	
		5 9 Hz 3.5 mm	
		9 150 Hz 1g	
Relative air humidity	[%]	10 95	
Protection class		IP20	
Certification		cULus Listed (OL)	

Ordering data						
Input module, digital			Documentation ¹⁾			
	Part No.	Туре		Language	Part No.	Туре
	552096	CECX-D-16E		DE	560573	GDCC-CECX-D-16E-DE
				EN	560574	GDCC-CECX-D-16E-EN
				ES	560575	GDCC-CECX-D-16E-ES
				FR	560576	GDCC-CECX-D-16E-FR
				IT	560577	GDCC-CECX-D-16E-IT
				SV	560578	GDCC-CECX-D-16E-SV

¹⁾ User manual in paper form is not included in the scope of delivery



Technical data

FESTO

Output module, digital CECX-D-14A-2





General technical data			
Operating voltage range	[V DC]	19.2 30	
Nominal operating voltage	[V DC]	24	
Electrical connection technology for I/O		Socket strip, grid 5.08 mm	
Power consumption at the system bus	[W]	0.4	
Protection class			
Product weight	[g]	135	
Materials			
Note on materials		Contains PWIS (paint-wetting impairment substances)	
		RoHS-compliant	

Technical data		
Digital outputs		
Number		14
Contact		Transistor
Output voltage	[V DC]	24
Output current	[A]	2 with 50% concurrence per group
Short circuit proof		Yes
Electrical isolation		Yes, via optocoupler
Electrical isolation in groups		Yes, in 2 groups
Status display	[V DC]	LED

Operating and environmental conditions			
Ambient temperature	[°C]	5 55	
Storage temperature	[°C]	-40 +70	
Resistance to shock		EN 60068-2-27 EA	
		15 g, 11 ms (half-sine)	
Resistance to vibration		EN 60068-2-6-FC	
		5 9 Hz 3.5 mm	
		9 150 Hz 1g	
Relative air humidity	[%]	10 95	
Protection class		IP20	
Certification		cULus Listed (OL)	

Ordering data	Ordering data							
Output module, digital				Documentation ¹⁾				
	Part No.	Туре			Language	Part No.	Туре	
	552097	CECX-D-14A-2			DE	560579	GDCC-CECX-D-14A-DE	
					EN	560580	GDCC-CECX-D-14A-EN	
					ES	560581	GDCC-CECX-D-14A-ES	
					FR	560582	GDCC-CECX-D-14A-FR	
**•• 					IT	560583	GDCC-CECX-D-14A-IT	
					SV	560584	GDCC-CECX-D-14A-SV	

¹⁾ User manual in paper form is not included in the scope of delivery



Multi-axis controllers CMXR Technical data

FESTO

Input/output module, analogue CECX-A-4E4A





General technical data					
		CECX-A-4E4A-V	CECX-A-4E4A-A		
Variant		Voltage inputs/outputs	Current inputs/outputs		
Electrical connection technology for	r I/0	Socket strip, grid 5.08 mm			
Power consumption at 5 V	[W]	0.3	0.3		
Power consumption at 24 V	[W]	3.3	3.6		
Protection class		III			
Product weight	[g]	135			
		•			
Materials					
Note on materials		Contains PWIS (paint-wetting impairment substances)			
		RoHS-compliant			

Technical data			
		CECX-A-4E4A-V	CECX-A-4E4A-A
Analogue inputs			
Number		4	4
Resolution	[bit]	14	14
Signal range	[V]	0 10 Vref	-
		±10	-
	[mA]	-	0 20
		-	4 20
Value of the least significant bit (LSB)	[mV]	1.3	-
	[µA]	-	1.35
Supply voltage for actuators	[V DC]	10 ±2.5 % (max. 20 mA)	-
Input resistance	[Ω]	10x10 ⁶	< 200
Absolute accuracy at 25 °C	[%]	±0.01	±0.01
Sampling repeat time	[ms]	1	1
Electrical isolation		No	No
Analogue outputs			
Number		4	4
Resolution	[bit]	12	12
Max. load resistance	[Ω]	≥ 1 000	≤ 600
Signal range	[V]	±10	-
	[mA]	-	0 20
Value of the least significant bit (LSB)	[mV]	5.32	-
	[µA]	-	5.39
Conversion time	[ms]	1	1
Absolute accuracy at 25 °C	[%]	±0.15	±0.15



Technical data



Operating and environmental conditions			
Ambient temperature	[°C]	5 55	
Storage temperature	[°C]	-40 +70	
Resistance to shock		EN 60068-2-27 EA	
		15 g, 11 ms (half-sine)	
Resistance to vibration		EN 60068-2-6-FC	
		5 9 Hz 3.5 mm	
		9 150 Hz 1g	
Relative air humidity	[%]	10 95	
Protection class		IP20	
Certification		cULus Listed (OL)	

Ordering data						
Input/output module,	analogue	Do	ocumentation ¹⁾			
	Part No. Type			Language	Part No.	Туре
	Voltage inputs/outputs			Voltage input	s/outputs	
	552100 CECX-A-4E4A-V			DE	560591	GDCC-CECX-A-4E4A-V-DE
				EN	560592	GDCC-CECX-A-4E4A-V-EN
				ES	560593	GDCC-CECX-A-4E4A-V-ES
***				FR	560594	GDCC-CECX-A-4E4A-V-FR
				IT	560595	GDCC-CECX-A-4E4A-V-IT
				SV	560596	GDCC-CECX-A-4E4A-V-SV
	Current inputs/outputs			Current input	s/outputs	
	552101 CECX-A-4E4A-A			DE	560597	GDCC-CECX-A-4E4A-A-DE
				EN	560598	GDCC-CECX-A-4E4A-A-EN
				ES	560599	GDCC-CECX-A-4E4A-A-ES
				FR	560600	GDCC-CECX-A-4E4A-A-FR
				IT	560601	GDCC-CECX-A-4E4A-A-IT
				SV	560602	GDCC-CECX-A-4E4A-A-SV

¹⁾ User manual in paper form is not included in the scope of delivery

Multi-axis controllers CMXR Technical data

Encoder interface CECX-C-2G2





General technical data		
Operating voltage range	[V DC]	19.2 30
Nominal operating voltage	[V DC]	24
Electrical connection technology for I/O		Socket strip, grid 5.08 mm
Power consumption at 5 V	[W]	0.6
Protection class		
Product weight	[g]	135
Materials		
Note on materials		Contains PWIS (paint-wetting impairment substances)
		RoHS-compliant

Technical data – Interfaces		
Digital inputs		
Fast clock pulse inputs		2 (latch function) response time 20 μs NPN/PNP
Electrical isolation		No
Encoder inputs		
Number		2
Connection technology		Sub-D socket, 9-pin
Resolution	[bit]	Speed measurement: 32
	[bit]	Distance measurement: 24
Transmitter supply voltage	[V DC]	24
	[V DC]	5.05 ±4 % (100 mA/channel)
Max. input frequency [kHz]		250
Signal range	[V]	5 differential (RS422)
	[V]	24 single-ended

Operating and environmental conditions					
Ambient temperature	[°C]	5 55			
Storage temperature	[°C]	-40 +70			
Resistance to shock		EN 60068-2-27 EA			
		15 g, 11 ms (half-sine)			
Resistance to vibration		EN 60068-2-6-FC			
		5 9 Hz 3.5 mm			
		9 150 Hz 1g			
Relative air humidity	[%]	10 95			
Protection class		IP20			
Certification		cULus Listed (OL)			

Ordering data							
Encoder interface				Documentation ¹⁾			
	Part No.	Туре			Language	Part No.	Туре
	552117	CECX-C-2G2			DE	560603	GDCC-CECX-C-2G2-DE
					EN	560604	GDCC-CECX-C-2G2-EN
					ES	560605	GDCC-CECX-C-2G2-ES
					FR	560606	GDCC-CECX-C-2G2-FR
					IT	560607	GDCC-CECX-C-2G2-IT
					SV	560608	GDCC-CECX-C-2G2-SV

¹⁾ User manual in paper form is not included in the scope of delivery



Technical data

FESTO

Fieldbus interface, Profibus slave DP-V0 CECX-F-PB-S-V0





General technical data					
Power consumption at 5 V	[W]	1.4			
Status displays		LED (status)			
		LED red = bus fault			
Protection class		III			
Product weight	[g]	140			
Materials					
Note on materials		Contains PWIS (paint-wetting impairment substances)			
		RoHS-compliant			

Technical data – Interface				
Fieldbus				
Туре	Profibus slave DP-V0			
Connection technology	Sub-D socket, 9-pin			
Transmission rate	9.6 kbps 12 Mbps			
Electrical isolation	Yes			

Operating and environmental c	onditions	
Ambient temperature	[°C]	5 55
Storage temperature	[°C]	-40 +70
Resistance to shock		EN 60068-2-27 EA
		15 g, 11 ms (half-sine)
Resistance to vibration		EN 60068-2-6-FC
		5 9 Hz 3.5 mm
		9 150 Hz 1g
Relative air humidity	[%]	10 95
Protection class		IP20
Certification		cULus Listed (OL)

Ordering data	Ordering data							
Fieldbus interface, Prof	Fieldbus interface, Profibus slave DP-V0			Documentation ¹⁾				
	Part No.	Туре			Language	Part No.	Туре	
552102 CECX-F-PB-S-V0	1		DE	560567	GDCC-CECX-F-PB-S-VO-DE			
					EN	560568	GDCC-CECX-F-PB-S-VO-EN	
					ES	560569	GDCC-CECX-F-PB-S-V0-ES	
					FR	560570	GDCC-CECX-F-PB-S-V0-FR	
* .					IT	560571	GDCC-CECX-F-PB-S-V0-IT	
*					SV	560572	GDCC-CECX-F-PB-S-V0-SV	

1) User manual in paper form is not included in the scope of delivery



FESTO

Accessories

Teach pendant CDSA-D1-VX



General technical data					
Operating voltage range	[V DC]	19 30			
Nominal operating voltage	[V DC]	24			
Current consumption ¹⁾	[A]	0.4			
User memory	[MB]	256			
Display		Colour TFT			
Display size		6.5"			
Display resolution		VGA, 640x480 pixels			
Display properties		Touch screen			
Number of function keys		31			
Number of system LEDs		4			
Operating elements		2 enabler keys			
		Emergency stop			
Area of application		Only with multi-axis controller CMXR-C1			
Ethernet interface		2 interfaces			
		RJ45, 10/100 Mbps			
USB interface		Yes			
Backup battery		Yes			
Product weight	[g]	1,250			
Materials					
Note on materials		Contains PWIS (paint-wetting impairment substances)			
		RoHS-compliant			

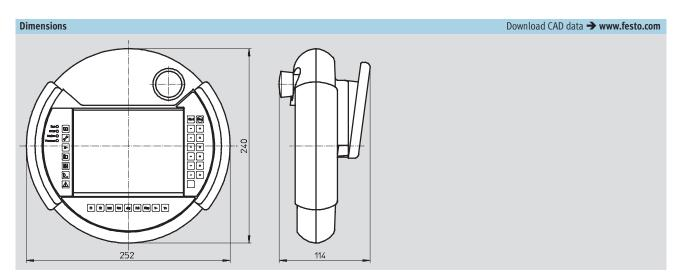
¹⁾ At nominal operating voltage

Operating and environmental conditions				
Ambient temperature	[°C]	0 +50		
Storage temperature	[°C]	-20 +70		
Relative air humidity	[%]	5 95		
Protection class		IP65		
CE mark (see declaration of confo	rmity)	To EU EMC Directive		



FESTO

Accessories



Ordering data		
	Part No.	Туре
Teach pendant	552103	CDSA-D1-VX

Ordering data – Documentation ¹⁾								
	Language	Part No. Type		Part No. Type				
	System manual			Software manual				
	DE	560333 GDCP-CDSA-SY-DE		560339 GDCP-CDSA-SW-DE				
	EN	560334 GDCP-CDSA-SY-EN	1	560340 GDCP-CDSA-SW-EN				
	ES	560335 GDCP-CDSA-SY-ES		560341 GDCP-CDSA-SW-ES				
	FR	560336 GDCP-CDSA-SY-FR		560342 GDCP-CDSA-SW-FR				
	IT	560337 GDCP-CDSA-SY-IT	1	560343 GDCP-CDSA-SW-IT				
	SV	560338 GDCP-CDSA-SY-SV		560344 GDCP-CDSA-SW-SV				

¹⁾ User manual in paper form is not included in the scope of delivery

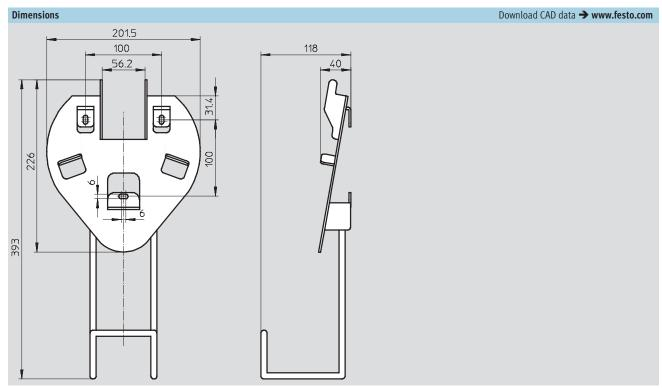


FESTO

Accessories

Retainer CAFM-D1-W





Ordering data		
	Part No.	Туре
Retainer	552107	CAFM-D1-W



FESTO

Accessories

Interface housing CAMI-C



General technical data				
Type of mounting		On control cabinet wall (M25)		
Mounting position		Any		
Electrical connection		Ethernet interface: RJ45		
		Coninver connector M25, 17-pin		
		Spring force connector, 11-pin		
Protection class		IP65 to IEC 60529		
Dimensions				
Length	[mm]	26		
Width	[mm]	67.2		
Height	[mm]	76.1		
Materials				
Note on materials		Contains PWIS (paint-wetting impairment substances)		
		RoHS-compliant		

Ordering data		
	Part No.	Туре
Interface housing	552116	CAMI-C

Ordering data – Cables and plugs						
	Brief description	Cable length	Part No.	Туре		
		[m]				
	Connecting cable:	5	552104	NESC-C-D1-5-C1		
	between multi-axis controller CMXR and teach pendant CDSA via interface housing CAMI-C	10	552105	NESC-C-D1-10-C1		
	interface flousing Camir-C	15	552106	NESC-C-D1-15-C1		
A STATE OF THE STA	Plug for interface housing CAMI-C, 11-pin	-	558328	NECC-L1G11-C1		
	Plug for peripheral modules, 2-pin	- - - -	553857	NECC-L1G2-C1		
	Plug for peripheral modules, 4-pin		553858	NECC-L1G4-C1		
	Plug for peripheral modules, 6-pin		553859	NECC-L1G6-C1		
	Plug for peripheral modules, 8-pin		553860	NECC-L1G8-C1		
	Plug for peripheral modules, 18-pin		553861	NECC-L1G18-C1		
	Plug:	-	555676	CAMF-B-M25-G4		
	is used to bridge the emergency stop circuit when the teach pen-					
	dant is disconnected					
673						
	Plug:	-	533780	FBS-SUB-9-WS-PB-K		
	for Profibus interface;					
	Sub-D, 9-pin, without terminating resistor					
	Plug:	-	533783	FBS-SUB-9-WS-CO-K		
	for CAN bus interface;					
	Sub-D, 9-pin, without terminating resistor					

Product Range and Company Overview

A Complete Suite of Automation Services

Our experienced engineers provide complete support at every stage of your development process, including: conceptualization, analysis, engineering, design, assembly, documentation, validation, and production.



Custom Automation Components Complete custom engineered solutions



Custom Control Cabinets Comprehensive engineering support and on-site services



Complete Systems Shipment, stocking and storage services

The Broadest Range of Automation Components

With a comprehensive line of more than 30,000 automation components, Festo is capable of solving the most complex automation requirements.



Electromechanical Electromechanical actuators, motors, controllers & drives



Pneumatics Pneumatic linear and rotary actuators, valves, and air supply



PLCs and I/O Devices PLC's, operator interfaces, sensors and I/O devices

Supporting Advanced Automation... As No One Else Can!

Festo is a leading global manufacturer of pneumatic and electromechanical systems, components and controls for industrial automation, with more than 12,000 employees in 56 national headquarters serving more than 180 countries. For more than 80 years, Festo has continuously elevated the state of manufacturing with innovations and optimized motion control solutions that deliver higher performing, more profitable automated manufacturing and processing equipment. Our dedication to the advancement of automation extends beyond technology to the education and development of current and future automation and robotics designers with simulation tools, teaching programs, and on-site services.

Quality Assurance, ISO 9001 and ISO 14001 Certifications

Festo Corporation is committed to supply all Festo products and services that will meet or exceed our customers' requirements in product quality, delivery, customer service and satisfaction.

To meet this commitment, we strive to ensure a consistent, integrated, and systematic approach to management that will meet or exceed the requirements of the ISO 9001 standard for Quality Management and the ISO 14001 standard for Environmental Management.



© Copyright 2008, Festo Corporation. While every effort is made to ensure that all dimensions and specifications are correct, Festo cannot guarantee that publications are completely free of any error, in particular typing or printing errors. Accordingly, Festo cannot be held responsible for the same. For Liability and Warranty conditions, refer to our "Terms and Conditions of Sale", available from your local Festo office. All rights reserved. No part of this publication may be reproduced, distributed, or transmitted in any form or by any means, electronic, mechanical, photocopying or otherwise, without the prior written permission of Festo. All technical data subject to change according to technical update.



Festo North America

Festo Regional Contact Center

5300 Explorer Drive Mississauga, Ontario L4W 5G4 Canada

USA Customers:

For ordering assistance,

Call: 1.800.99.FESTO (1.800.993.3786)
Fax: 1.800.96.FESTO (1.800.963.3786)
Email: customer.service@us.festo.com
For technical support,

Call: 1.866.G0.FESTO (1.866.463.3786)
Fax: 1.800.96.FESTO (1.800.963.3786)
Email: product.support@us.festo.com

Canadian Customers:

Call: 1.877.GO.FESTO (1.877.463.3786)
Fax: 1.877.FX.FESTO (1.877.393.3786)
Email: festo.canada@ca.festo.com

USA Headquarters

Festo Corporation 395 Moreland Road P.O. Box 18023 Hauppauge, NY 11788, USA www.festo.com/us

USA Sales Offices

Appleton

North 922 Tower View Drive, Suite N Greenville, WI 54942, USA

Boston

120 Presidential Way, Suite 330 Woburn, MA 01801, USA

Chicago

1441 East Business Center Drive Mt. Prospect, IL 60056, USA

Dallas

1825 Lakeway Drive, Suite 600 Lewisville, TX 75057, USA

Detroit – Automotive Engineering Center 2601 Cambridge Court, Suite 320 Auburn Hills, MI 48326, USA

New York

395 Moreland Road Hauppauge, NY 11788, USA

Silicon Valley

4935 Southfront Road, Suite F Livermore, CA 94550, USA

United States



USA Headquarters, East: Festo Corp., 395 Moreland Road, Hauppauge, NY 11788 Phone: 1.631.435.0800; Fax: 1.631.435.8026;

Email: info@festo-usa.com www.festo.com/us

Canada



Headquarters: Festo Inc., 5300 Explorer Drive, Mississauga, Ontario L4W 5G4 Phone: 1.905.624.9000; Fax: 1.905.624.9001; Email: festo.canada@ca.festo.com www.festo.ca

Mexico



Headquarters: Festo Pneumatic, S.A., Av. Ceylán 3, Col. Tequesquinahuac, 54020 Tlalnepantla, Edo. de México Phone: 011 52 [55] 53 21 66 00; Fax: 011 52 [55] 53 21 66 65; Email: [6sto.mexico@mx.festo.com www.festo.com/mx

Central USA

Festo Corporation 1441 East Business Center Drive Mt. Prospect, IL 60056, USA Phone: 1.847.759.2600 Fax: 1.847.768.9480



Western USA

Festo Corporation 4935 Southfront Road, Suite F Livermore, CA 94550. USA

Livermore, CA 94550, US. Phone: 1.925.371.1099 Fax: 1.925.245.1286



Festo Worldwide

Argentina Australia Austria Belarus Belgium Brazil Bulgaria Canada Chile China Colombia Croatia Czech Republic Denmark
Estonia Finland France Germany Great Britain Greece Hong Kong Hungary India Indonesia Iran Ireland Israel Italy Japan Latvia
Lithuania Malaysia Mexico Netherlands New Zealand Norway Peru Philippines Poland Romania Russia Serbia Singapore
Slovakia Slovenia South Africa South Korea Spain Sweden Switzerland Taiwan Thailand Turkey Ukraine United States Venezuela