
# Service units MSB4/MSB6, MS series





**★**/**☆** 

Festo core product range

Covers 80% of your automation tasks

Worldwide:

Always in stock

Superb: Easy: Festo quality at an attractive price Simplified procurement and warehousing

- ★ Generally ready for shipping ex works in 24 hours In stock at 13 Service Centres worldwide More than 2200 products
- ☆ Generally ready for shipping ex works in 5 days Assembled for you at 4 Service Centres worldwide Up to 6 × 10<sup>12</sup> variants per product family



### MS series service unit components

Solutions for every application

With its large product range, highly effective components and a wide choice of functions, the MS series from Festo offers a complete concept for compressed air preparation. It is suitable for simple standard applications as well as application-specific solutions to the highest quality standards. Available as individual components, pre-assembled combinations ex-stock,

application-specific combinations or complete turnkey solutions. The five sizes in the MS series achieve maximum flow rates with minimum space requirements.

#### Freely combinable function modules

All the individual components, such as pressure regulators, on/off and soft-start valves with safety function, filters, pressure and flow sensors, dryers, sensors and lubricators, can be assembled into a suitable solution for every task. Their modular structure means that the components are freely combinable. The simple connection method saves time when replacing

individual modules without needing to dismantle the entire combination. Many of the components are also UL and ATEX certified.

#### CAD models and configurator

Convenient aids for planning and selecting application-specific individual components and combinations. The product configurator lets you configure customised solutions quickly and transfer the order data with no hassle.

#### Engineering tools

Selection tool for choosing the right service unit without oversizing, and with the right air quality class:

→ www.festo.com/engineering/ wartungseinheit



#### Integrated sensors

Pressure and flow sensors

# Safety functions

Soft-start/quick exhaust valves MS6-SV/MS9-SV



#### Intelligent mix of sizes



- Maximum machine availability through controlled processes
- Reliable air preparation and supply for systems
- Integrated or stand-alone
- Easy to connect with M8/M12 plug



- Fast and reliable exhausting of systems up to Performance Level e, certified to EN ISO 13849-1
- Integrated soft-start function



- Fully automatic monitoring and regulation of compressed air supply
- Automatic shut-off of the compressed air in stand-by mode
- Detection and notification of leakages
- Condition monitoring of relevant process data



- Optimum flow rate with up to 18% smaller size
- · Excellent energy efficiency
- Cost-optimised combinations save up to 30%!

Size differences						
Size		MS2	MS4	MS6	MS9	MS12
Grid dimension	[mm]	25	40	62	90	124
Connection sizes		M5, QS-6	G1/8, G1/4, G3/8	G1/4, G3/8, G1/2, G3/4	G1/2, G3/4, G1, G1 1/4,	G1, G1 1/4, G1 1/2, G2
					G1 1/2	
Standard nominal flow rate qnN <sup>1)</sup>	[l/min]	350	1800	6500	20000	22000

<sup>.)</sup> Using pressure regulator MS-LR as an example

#### Note

#### Information

The next few pages provide a brief overview of the complete product range for the MS series service unit components.

You can find detailed information and all of the technical data in the documentation for the corresponding service unit component.

Accessories such as connecting plates or mounting brackets can be ordered either via the configurator or separately.

#### Structure of a service unit

The order of the individual components within a service unit is relevant for safety and functionality. It is not possible to assemble the service unit components in any order in the flow direction. There are restrictions and rules.

The configurator for the service unit MSB is a reliable and convenient way of arranging individual service unit components and it ensures that the applicable rules are complied with. As a result, you get a completely assembled unit with UL or ATEX certification if you need it.

When arranging a combination of individually configured and ordered service unit components, the points on the right must be adhered to under all circumstances.

- Regulators MS-LFR/LR/LRP/LRE are only permissible in the flow direction with the same or decreasing pressure regulation range
- Filters MS-LFR/LF/LFM/LFX are only permissible in the flow direction with an increasing grade of filtration
- Lubricators MS-LOE are not permitted in the flow direction upstream of a filter MS-LFR/LFM/LF/LFX, water separator MS-LWS or membrane air dryer MS-LDM1
- A micro filter MS-LFM must be installed in the flow direction upstream of an activated carbon filter MS-LFX or membrane air dryer MS-LDM1
- A flow sensor SFAM cannot be installed directly downstream of a regulator MS-LFR/LR; a branching module MS-FRM must be positioned between them
- A soft-start/quick exhaust valve MS-SV must be the last service unit component in the flow direction

Туре	Description	Size	Pneumatic connection					
			Push-in	Female thread			Connecting plate with thre	ad
			connector	M	G	NPT	G	NPT
Combinations								
Service units	MSB-FRC							Data sheets → Internet: m
	Combinations of filter	4	-	-	1/8, 1/4	-	_	-
	regulator and lubricator	6	-	-	1/4, 3/8, 1/2	-	-	-
ervice units	MSB							Data sheets → Internet: m
(3)	7 combinations, predefined	4	-	-	1/4	-	_	-
	·	6	-	-	1/2	-	-	-
material.	Freely configurable	4	-	-	1/8, 1/4	-	1/8, 1/4, 3/8	1/8, 1/4, 3/8
	combinations	6	-	-	1/4, 3/8, 1/2	-	1/4, 3/8, 1/2, 3/4	1/4, 3/8, 1/2, 3/4
可提出	ř	9	-	-	3/4, 1	3/4, 1	1/2, 3/4, 1, 1 1/4, 1 1/2	1/2, 3/4, 1, 1 1/4, 1 1/2
In								
Service units	MSE6							Data sheets → Internet: ms
a also	Combinations with fieldbus	6	-	-	-	_	1/2	_
611	connection for measuring pressure, flow rate and consumption							

Гуре	Description	Size	Pneumatic connection						
			Push-in	Female th	read		Connecting plate with thre	ad	
			connector	М	G	NPT	G	NPT	
ndividual com	ponents								
ilter regulator	s MS-LFR							Data sheets → Internet: ms-	
-	Filter and pressure	2	QS-6	M5	-	-	-	=	
- 8-	regulator in a single device,	4	_	-	1/8, 1/4	-	1/8, 1/4, 3/8	1/8, 1/4, 3/8	
<b>B</b> 13	filtration grade 5 or 40 µm	6	-	-	1/4, 3/8, 1/2	-	1/4, 3/8, 1/2, 3/4	1/4, 3/8, 1/2, 3/4	
111		9	_	-	3/4, 1	3/4, 1	1/2, 3/4, 1, 1 1/4, 1 1/2	1/2, 3/4, 1, 1 1/4, 1 1/2	
Щ		12	-	-	-	-	1, 1 1/4, 1 1/2, 2	-	
ilter MS-LF								Data sheets → Internet: ms	
-	Grade of filtration 5 or	4	_	-	1/8, 1/4	1-	1/8, 1/4, 3/8	1/8, 1/4, 3/8	
7	40 μm	6	1_	-	1/4, 3/8, 1/2	-	1/4, 3/8, 1/2, 3/4	1/4, 3/8, 1/2, 3/4	
-		9	-	-	3/4, 1	3/4, 1	1/2, 3/4, 1, 1 1/4, 1 1/2	1/2, 3/4, 1, 1 1/4, 1 1/2	
-		12	-	-	-	-	1, 1 1/4, 1 1/2, 2	-	
Fine and micro	filters MS-LFM							Data sheets → Internet: ms-l	
1000	Grade of filtration 0.01 or	4	-	-	1/8, 1/4	-	1/8, 1/4, 3/8	1/8, 1/4, 3/8	
-	1 μm	6	_	-	1/4, 3/8, 1/2	1-	1/4, 3/8, 1/2, 3/4	1/4, 3/8, 1/2, 3/4	
		9	-	-	3/4, 1	3/4, 1	1/2, 3/4, 1, 1 1/4, 1 1/2	1/2, 3/4, 1, 1 1/4, 1 1/2	
1		12	-	-	-	-	1, 1 1/4, 1 1/2, 2	-	
activated carbo	on filters MS-LFX							Data sheets → Internet: ms-	
200	For removing liquid and	4	_	-	1/8, 1/4	-	1/8, 1/4, 3/8	1/8, 1/4, 3/8	
<u> </u>	gaseous oil particles	6	-	-	1/4, 3/8, 1/2	-	1/4, 3/8, 1/2, 3/4	1/4, 3/8, 1/2, 3/4	
		9	-	-	3/4, 1	3/4, 1	1/2, 3/4, 1, 1 1/4, 1 1/2	1/2, 3/4, 1, 1 1/4, 1 1/2	
1		12	-	_	-	-	1, 1 1/4, 1 1/2, 2	-	
Nater separato								Data sheets → Internet: ms-l	
District	Remove condensate from	6	-	-	1/4, 3/8, 1/2	-	1/4, 3/8, 1/2, 3/4	1/4, 3/8, 1/2, 3/4	
	compressed air,	9	-	-	3/4, 1	3/4, 1	1/2, 3/4, 1, 1 1/4, 1 1/2	1/2, 3/4, 1, 1 1/4, 1 1/2	
	maintenance-free	12	-	-	-	-	1, 1 1/4, 1 1/2, 2	-	

	Description	Size	Pneumatic (	connection					
			Push-in	Female thre	ad		Connecting plate with thre	ad	
			connector	M	G	NPT	G	NPT	
ndividual com	ponents								
ressure regul	ators MS-LR							Data sheets → Internet: m	
0.00	For setting the required	2	QS-6	M5	-	-	-	=	
M	operating pressure,	4	-		1/8, 1/4	-	1/8, 1/4, 3/8	1/8, 1/4, 3/8	
-	4 pressure regulation	6	-		1/4, 3/8, 1/2	-	1/4, 3/8, 1/2, 3/4	1/4, 3/8, 1/2, 3/4	
2	ranges	9		-	3/4, 1	3/4, 1	1/2, 3/4, 1, 1 1/4, 1 1/2	1/2, 3/4, 1, 1 1/4, 1 1/2	
		12	-	-	-	-	1, 1 1/4, 1 1/2, 2	-	
ressure regul	ators MS-LRB							Data sheets → Internet: ms	
	For configuring a regulator	4	1-	1-	1/4	Ι_	1/8, 1/4, 3/8	-	
(4)	manifold with independent	6	-	-	1/2	-	1/4, 3/8, 1/2, 3/4		
400	pressure regulation ranges.	<u> </u>			1/2		114, 5/0, 1/2, 5/4		
100	Pressure output is to the								
	front or rear.								
recision nres	sure regulators MS-LRP							Data sheets → Internet: ms	
- Coloron press	For precisely setting of the	6	1-	_	1/4, 3/8, 1/2	Τ_	1/4, 3/8, 1/2, 3/4	1/4, 3/8, 1/2, 3/4	
1.1	required operating	0		<u>                                     </u>	1/4, 5/0, 1/2		1/4, 3/6, 1/2, 3/4	1/4, 5/0, 1/2, 5/4	
	pressure,								
Section 18	· ·								
. 00	4 pressure regulation								
. 10	4 pressure regulation ranges,								
	4 pressure regulation ranges, pressure hysteresis								
0	4 pressure regulation ranges, pressure hysteresis 0.02 bar								
recision press	4 pressure regulation ranges, pressure hysteresis 0.02 bar							Data sheets → Internet: ms-l	
recision pres	4 pressure regulation ranges, pressure hysteresis 0.02 bar  sure regulators MS-LRPB  For configuring a regulator	6	-	-	1/2		1/4, 3/8, 1/2, 3/4	Data sheets → Internet: ms-l	
Precision press	4 pressure regulation ranges, pressure hysteresis 0.02 bar  sure regulators MS-LRPB  For configuring a regulator manifold with independent	6	-	-	1/2	-		Data sheets → Internet: ms-l	
Precision press	4 pressure regulation ranges, pressure hysteresis 0.02 bar  sure regulators MS-LRPB  For configuring a regulator	6	-	-	1/2	-		Data sheets → Internet: ms-l   –	
Precision press	4 pressure regulation ranges, pressure hysteresis 0.02 bar  sure regulators MS-LRPB  For configuring a regulator manifold with independent	6	-	-	1/2	-		Data sheets → Internet: ms-l  -	
Precision press	4 pressure regulation ranges, pressure hysteresis 0.02 bar  sure regulators MS-LRPB  For configuring a regulator manifold with independent pressure regulation ranges.	6	-	-	1/2	-		Data sheets → Internet: ms-l   –	
	4 pressure regulation ranges, pressure hysteresis 0.02 bar  sure regulators MS-LRPB  For configuring a regulator manifold with independent pressure regulation ranges. Pressure output is to the	6	-	-	1/2	-		-	
	4 pressure regulation ranges, pressure hysteresis 0.02 bar  Sure regulators MS-LRPB  For configuring a regulator manifold with independent pressure regulation ranges. Pressure output is to the front or rear.	6	-	-		-	1/4, 3/8, 1/2, 3/4		
	4 pressure regulation ranges, pressure hysteresis 0.02 bar  Sure regulators MS-LRPB  For configuring a regulator manifold with independent pressure regulation ranges. Pressure output is to the front or rear.  Ter regulators MS-LRE  Electrically adjustable			-	1/2			-	
	4 pressure regulation ranges, pressure hysteresis 0.02 bar  Sure regulators MS-LRPB  For configuring a regulator manifold with independent pressure regulation ranges. Pressure output is to the front or rear.  Ter regulators MS-LRE  Electrically adjustable pressure regulator,			-			1/4, 3/8, 1/2, 3/4		
	4 pressure regulation ranges, pressure hysteresis 0.02 bar  Sure regulators MS-LRPB  For configuring a regulator manifold with independent pressure regulation ranges. Pressure output is to the front or rear.  Ter regulators MS-LRE  Electrically adjustable pressure regulator, 4 pressure regulation			-			1/4, 3/8, 1/2, 3/4		
	4 pressure regulation ranges, pressure hysteresis 0.02 bar  Sure regulators MS-LRPB  For configuring a regulator manifold with independent pressure regulation ranges. Pressure output is to the front or rear.  Ter regulators MS-LRE  Electrically adjustable pressure regulator,			-			1/4, 3/8, 1/2, 3/4	Data sheets → Internet: ms-l  —  Data sheets → Internet: ms  1/4, 3/8, 1/2, 3/4	
lectric pressu	4 pressure regulation ranges, pressure hysteresis 0.02 bar  Sure regulators MS-LRPB  For configuring a regulator manifold with independent pressure regulation ranges. Pressure output is to the front or rear.  Ter regulators MS-LRE  Electrically adjustable pressure regulator, 4 pressure regulation ranges			-			1/4, 3/8, 1/2, 3/4	Data sheets → Internet: ms 1/4, 3/8, 1/2, 3/4	
lectric pressu	4 pressure regulation ranges, pressure hysteresis 0.02 bar  Sure regulators MS-LRPB  For configuring a regulator manifold with independent pressure regulation ranges. Pressure output is to the front or rear.  Ter regulators MS-LRE  Electrically adjustable pressure regulator, 4 pressure regulation ranges  1-10E	6	-	-	1/4, 3/8, 1/2	-	1/4, 3/8, 1/2, 3/4	Data sheets → Internet: ms  1/4, 3/8, 1/2, 3/4  Data sheets → Internet: ms	
lectric pressu	4 pressure regulation ranges, pressure hysteresis 0.02 bar  Sure regulators MS-LRPB  For configuring a regulator manifold with independent pressure regulation ranges. Pressure output is to the front or rear.  Ter regulators MS-LRE  Electrically adjustable pressure regulator, 4 pressure regulation ranges  S-LOE  Add a precisely adjustable	6	-	-	1/4, 3/8, 1/2	-	1/4, 3/8, 1/2, 3/4	Data sheets → Internet: ms  1/4, 3/8, 1/2, 3/4  Data sheets → Internet: ms  1/8, 1/4, 3/8	
lectric pressu	4 pressure regulation ranges, pressure hysteresis 0.02 bar  Sure regulators MS-LRPB  For configuring a regulator manifold with independent pressure regulation ranges. Pressure output is to the front or rear.  Ter regulators MS-LRE  Electrically adjustable pressure regulator, 4 pressure regulation ranges  S-LOE  Add a precisely adjustable amount of oil to the com-	6	-	-	1/4, 3/8, 1/2 1/8, 1/4 1/4, 3/8, 1/2		1/4, 3/8, 1/2, 3/4  1/4, 3/8, 1/2, 3/4  1/8, 1/4, 3/8  1/4, 3/8, 1/2, 3/4	Data sheets → Internet: ms  1/4, 3/8, 1/2, 3/4  Data sheets → Internet: ms  1/8, 1/4, 3/8  1/4, 3/8, 1/2, 3/4	
lectric pressu	4 pressure regulation ranges, pressure hysteresis 0.02 bar  For configuring a regulator manifold with independent pressure regulation ranges. Pressure output is to the front or rear.  Ter regulators MS-LRE  Electrically adjustable pressure regulator, 4 pressure regulation ranges  FOR THE PROPER OF THE PROPERTOR	6 4 6 9	-   -   -   -	-   -   -   -	1/4, 3/8, 1/2	-  -  -  -  3/4,1	1/4, 3/8, 1/2, 3/4  1/4, 3/8, 1/2, 3/4  1/8, 1/4, 3/8  1/4, 3/8, 1/2, 3/4  1/2, 3/4, 1, 1 1/4, 1 1/2	Data sheets → Internet: ms  1/4, 3/8, 1/2, 3/4  Data sheets → Internet: ms-  1/8, 1/4, 3/8	
Electric pressu	4 pressure regulation ranges, pressure hysteresis 0.02 bar  For configuring a regulator manifold with independent pressure regulation ranges. Pressure output is to the front or rear.  For eregulators MS-LRE  Electrically adjustable pressure regulation ranges  4 pressure regulation ranges  4 dd a precisely adjustable amount of oil to the compressed air. The amount of oil mist is proportional to	6	-	-	1/4, 3/8, 1/2 1/8, 1/4 1/4, 3/8, 1/2		1/4, 3/8, 1/2, 3/4  1/4, 3/8, 1/2, 3/4  1/8, 1/4, 3/8  1/4, 3/8, 1/2, 3/4	Data sheets → Internet: ms  1/4, 3/8, 1/2, 3/4  Data sheets → Internet: ms-  1/8, 1/4, 3/8  1/4, 3/8, 1/2, 3/4	
	4 pressure regulation ranges, pressure hysteresis 0.02 bar  For configuring a regulator manifold with independent pressure regulation ranges. Pressure output is to the front or rear.  Ter regulators MS-LRE  Electrically adjustable pressure regulator, 4 pressure regulation ranges  FOR THE PROPER OF THE PROPERTOR	6 4 6 9	-   -   -   -	-   -   -   -	1/4, 3/8, 1/2 1/8, 1/4 1/4, 3/8, 1/2	-  -  -  -  3/4,1	1/4, 3/8, 1/2, 3/4  1/4, 3/8, 1/2, 3/4  1/8, 1/4, 3/8  1/4, 3/8, 1/2, 3/4  1/2, 3/4, 1, 1 1/4, 1 1/2	Data sheets → Internet: ms  1/4, 3/8, 1/2, 3/4  Data sheets → Internet: ms-  1/8, 1/4, 3/8  1/4, 3/8, 1/2, 3/4	

Туре	Description	Size	Pneumatic	connection				
			Push-in	Female th	read		Connecting plate with three	ead
			connector	M	G	NPT	G	NPT
ndividual comp	ponents							
On/off valves M	IS-EM							Data sheets → Internet: ms-e
	Manually operated on/off	4	-	-	1/8, 1/4	-	1/8, 1/4, 3/8	1/8, 1/4, 3/8
	valve for pressurising and	6	-	-	1/4, 3/8, 1/2	-	1/4, 3/8, 1/2, 3/4	1/4, 3/8, 1/2, 3/4
200	exhausting pneumatic	9	-	-	3/4, 1	3/4, 1	1/2, 3/4, 1, 1 1/4, 1 1/2	1/2, 3/4, 1, 1 1/4, 1 1/2
	installations.	12	_	-	-	-	1, 1 1/4, 1 1/2, 2	-
On/off valves M	IS-EE							Data sheets → Internet: ms-
ile.	Solenoid actuated on/off	4	-	-	1/8, 1/4	-	1/8, 1/4, 3/8	1/8, 1/4, 3/8
400	valve for pressurising and	6	-	-	1/4, 3/8, 1/2	-	1/4, 3/8, 1/2, 3/4	1/4, 3/8, 1/2, 3/4
-	exhausting pneumatic	9	-	-	3/4, 1	3/4, 1	1/2, 3/4, 1, 1 1/4, 1 1/2	1/2, 3/4, 1, 1 1/4, 1 1/2
-	installations.	12	-	-	-	-	1, 1 1/4, 1 1/2, 2	-
•								
Soft-start valve:	s MS-DL							Data sheets → Internet: ms-
460	Pneumatically actuated	4	-	T-	1/8, 1/4	-	1/8, 1/4, 3/8	1/8, 1/4, 3/8
100	soft-start valve for slowly	6	-	T-	1/4, 3/8, 1/2	-	1/4, 3/8, 1/2, 3/4	1/4, 3/8, 1/2, 3/4
	pressurising and exhaust-	12	-	-	-	-	1, 1 1/4, 1 1/2, 2	-
	ing pneumatic installations.							
Soft-start valve	s MS-DE							Data sheets → Internet: ms-c
all a	Solenoid actuated soft-start	4	-	-	1/8, 1/4	-	1/8, 1/4, 3/8	1/8, 1/4, 3/8
	valve for slowly pressuris-	6	-	-	1/4, 3/8, 1/2	-	1/4, 3/8, 1/2, 3/4	1/4, 3/8, 1/2, 3/4
	ing and exhausting	12	-	-	-	-	1, 1 1/4, 1 1/2, 2	-
	pneumatic installations.							
Soft-start/quick	c exhaust valves MS-SV							Data sheets → Internet: ms-
	For building up pressure	6	-	-	1/2	-	1/4, 3/8, 1/2, 3/4	1/4, 3/8, 1/2, 3/4
	gradually and reducing	9	-	-	3/4, 1	3/4, 1	1/2, 3/4, 1, 1 1/4, 1 1/2	1/2, 3/4, 1, 1 1/4, 1 1/2
	pressure quickly and safely in pneumatic piping systems. Up to category 1, PL c.							
20.	Up to category 3, PL d.	6	-	-	1/2	-	1/4, 3/8, 1/2, 3/4	1/4, 3/8, 1/2, 3/4
1	Up to category 4, PL e in the case of optional extension.							
-	Up to category 4, PL e.	6	-	-	1/2	-	1/4, 3/8, 1/2, 3/4	_
			1	,	'	1	,	

Туре	Description	Size	Pneumatic o	connection				
			Push-in	Female thread			Connecting plate with thre	ad
			connector	M	G	NPT	G	NPT
Individual com	ponents							
Membrane air	dryer MS-LDM1							Data sheets → Internet: ms-l
201	Wear-free membrane dryer	4	-	-	1/8, 1/4	-	1/8, 1/4, 3/8	1/8, 1/4, 3/8
W	with internal air	6	-	-	1/4, 3/8, 1/2	-	1/4, 3/8, 1/2, 3/4	1/4, 3/8, 1/2, 3/4
- 1	consumption						•	
- 1								
Branching mod								Data sheets → Internet: ms-
940	Compressed air distributors	4	-	-	1/8, 1/4	-	1/8, 1/4, 3/8	-
-	with 4 connections	6	-	-	1/4, 3/8, 1/2	-	1/4, 3/8, 1/2, 3/4	-
3		9	_	-	3/4, 1	3/4, 1	1/2, 3/4, 1, 1 1/4, 1 1/2	1/2, 3/4, 1, 1 1/4, 1 1/2
		12	-	-	-	-	1, 1 1/4, 1 1/2, 2	_
Distributor blo	cks MS-FRM-FRZ		,	-			Da	ta sheets → Internet: ms-frm
DISTINUTO DIO	Compressed air distributors	/	T_	1-	T_	1-	Da	
-	with 4 connections and half		-	-  -	<u> </u>	-  -		<del> -</del>
.67	the grid width	0		1-	-	-		
4	the gha wiath							
						,		
Flow sensors S	FAM							Data sheets → Internet: sf
(Taxas)	For absolute flow rate infor-	6	-	-	-	-	1/2	1/2
100	mation and accumulated	9	-	-	-	-	1, 1 1/2	1, 1 1/2
0	air consumption		•	•	•	•		•
	measurement							
		1						

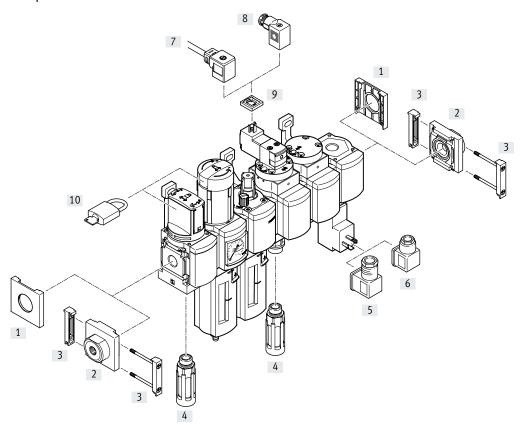
# Service units MSB4/MSB6, MS series

# Product range overview

Combinations		Combination 1	Combination 2	Combination 3
Comprising:				
Manually operated on/off valve	EM1	•	•	-
Filter regulator with pressure	LFR	_	-	-
gauge, lockable		_	_	_
Lubricator	LOE	•	-	-
Solenoid actuated on/off valve	EE	-	-	•
Solenoid actuated on/off valve, with pressure sensor	EE	-	-	-
Pneumatically actuated soft-start valve	DL	-	-	•
Branching module with pressure switch	FRM	•	-	-
Branching module with pressure sensor	FRM	-	-	-
Mounting bracket	WP	•	•	•
Data sheet → page		10	13	17

Combinations		Combination 4		Combination 5	Combination 6	Combination 7
Comprising:						
Manually operated on/off valve	EM1	•	•	•	•	•
Filter regulator with pressure gauge, lockable	LFR	•	•	•	•	•
Lubricator	LOE	-	-	-	•	-
Solenoid actuated on/off valve	EE	-	-	•	-	-
Solenoid actuated on/off valve, with pressure sensor	EE	-	-	-	-	•
Pneumatically actuated soft-start valve	DL	-	-	•	-	-
Branching module with pressure switch	FRM	•	-	•	-	-
Branching module with pressure sensor	FRM	-	•	-	-	-
Mounting bracket	WP	•	•	•	•	•
Data sheet → page		20	20	25	28	31

# Peripherals overview





The range of accessories depends on the service unit selected.

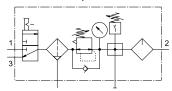
Range of accessories

→ Peripherals pages of the individual components

Moun	nting components and accessories	→ Page/ Internet
[1]	Cover cap	ms4-end,
	MS4/6-END	ms6-end
[2]	Connecting plate SET	ms4-ag,
	MS4/6-AG	ms6-ag
[3]	Module connector	ms4-mv,
	MS4/6-MV	ms6-mv
[4]	Silencer	35
	U	
[5]	Angled plug socket	35
	PEV-1/4-WD-LED	
[6]	Plug socket	35
	MSSD-C-4P	
[7]	Plug socket with cable	35
	KMEB	
[8]	Plug socket	35
	MSSD-EB	
[9]	Illuminating seal	35
	MEB-LD	
[10]	Padlock	35
	LRVS-D	
-	Mounting bracket	ms4-wp,
	MS4/6-WP/WPB/WPE/WPM	ms6-wp

#### Function

With manual rotary condensate drain



- On/off valve MS...-EM1, manually operated
- Filter regulator MS...-LFR-D7 with pressure gauge
- Branching module MS...-FRM-Y with pressure switch without display
- Lubricator MS...-LOE-R
- Mounting bracket MS...-WP



Flow rate 950 l/min



Temperature range





Pressure regulation range 1 ... 12 bar



Spare parts service



- For filtered and lubricated compressed air
- Supply pressure can be switched on or off
- Output pressure is infinitely adjustable within the pressure regulation range
- The unit is vented when switched off
- Electrical pressure monitoring with adjustable switching pressure
- Removal of filtered and unlubricated compressed air at the branching module ports

General technical data		
Size		MSB4
Pneumatic connection 1, 2, 3		G1/4
Regulator function		Output pressure constant, with primary pressure compensation, with return flow, with secondary venting
Type of mounting		With accessories
Mounting position		Vertical ±5°
Grade of filtration	[µm]	40
Air quality class at the output		Compressed air to ISO 8573-1:2010 [7:4:-]
Bowl guard		Plastic bowl guard
Condensate drain		Manual rotary
Actuator lock		Rotary knob with detent, can be locked using accessories
Pressure regulation range	[bar]	112
Pressure indication		Via pressure gauge

<sup>♦</sup> Note: This product conforms to ISO 1179-1 and ISO 228-1.

Standard nominal flow rate qnN [l/min]				
Size		MSB4		
Grade of filtration	40 μm	950		

Operating and environmental cor	ditions	
Condensate drain		Manual rotary
Size	_	MSB4
Operating pressure	[bar]	1.5 14
Operating medium		Compressed air to ISO 8573-1:2010 [7:4:4]
		Inert gases
Note on the operating/pilot mediu	m	Lubricated operation possible (in which case lubricated operation will always be required)
Ambient temperature	[°C]	-10 +60
Temperature of medium	[°C]	-10+60
Storage temperature	[°C]	-10+60
Corrosion resistance class CRC <sup>1)</sup>		2
Food-safe <sup>2)</sup>		See supplementary information on materials

<sup>1)</sup> Corrosion resistance class CRC 2 to Festo standard FN 940070

<sup>2)</sup> Additional information is available at www.festo.com/sp → Certificates.

Weight [g]	
Size	MSB4
Service unit	1700
Mounting bracket	40

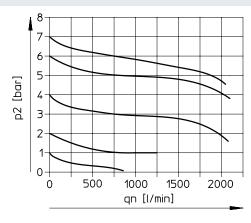


Materials → Data sheet for the individual components

#### Standard flow rate qn as a function of output pressure p2

Pressure regulation range 1 ... 12 bar  $\,$  Degree of filtration 40  $\mu m$  MSB4-1/4  $\,$ 

Primary pressure p1 = 10 bar



Moderate corrosion stress. Indoor applications in which condensation can occur. External visible parts with primarily decorative surface requirements which are in direct contact with a normal industrial environment.

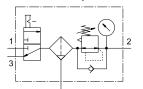
#### **Dimensions** Download CAD data → www.festo.com Manually operated on/off valve, filter regulator with pressure gauge, branching module with pressure switch, lubricator В2 ВЗ В5 LFR 7 R LOE $\subseteq$ 1 1 [1] Installation dimension Flow direction Туре В1 B2 В3 В4 В5 В6 D1 L1 L2 MSB4 87 160.8 40.2 80.4 44 80 G1/4 201 Туре L10 MSB4 25 53 46.5 93.2 106 80 17.7 5.6

 $<sup>\</sup>mid$  Note: This product conforms to ISO 1179-1 and ISO 228-1.

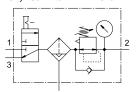
Ordering data						
Size	Connection	Condensate drain	Degree of filtration [µm]	Part no.	Туре	
Pressure regulation	Pressure regulation range 1 12 bar, pressure gauge with outer scale in bar and inner scale in psi					
MSB4	G1/4	Manual rotary	40	542295	MSB4-1/4:C3J1F3M1-WP	

#### Function

With manual rotary condensate drain



Fully automatic condensate drain



- On/off valve MS...-EM1, manually operated
- Filter regulator MS...-LFR with pressure gauge
- Mounting bracket MS...-WP



Flow rate 950 ... 5500 l/min

Temperature range -10 ... +60°C



Pressure regulation range 0.5 ... 12 bar



Spare parts service



- For filtered and unlubricated compressed air
- Supply pressure can be switched on or off
- Output pressure is infinitely adjustable within the pressure regulation range

General technical data				
Size		MSB4	MSB6	
Pneumatic connection 1, 2, 3		G1/4	G1/2	
Regulator function		Output pressure constant, with primary pressure compensation, with	return flow, with secondary venting	
Type of mounting		With accessories		
Mounting position		Vertical ±5°		
Grade of filtration	[µm]	5		
		40		
Air quality class at the output		Compressed air to ISO 8573-1:2010 [6:4:4] (grade of filtration 5 µm)		
		Compressed air to ISO 8573-1:2010 [7:4:4] (grade of filtration 40 µm)		
Bowl guard		Plastic bowl guard		
Condensate drain		Manual rotary		
		Fully automatic		
Actuator lock	Actuator lock Rotary knob with detent, can be locked using accessories			
Pressure regulation range	[bar]	0.5 7		
		0.5 12		
Pressure indication		Via pressure gauge		

Note: This product conforms to ISO 1179-1 and ISO 228-1.

Standard nominal flow rate qnN [l/min]						
Condensate drain Manua		Manual rotary	Manual rotary F			
Size		MSB4	MSB6	MSB4	MSB6	
Pressure regulation range 0.5 7 bar						
Grade of filtration	40 μm	1150	5500	-	-	
Pressure regulation range 0.5 1	Pressure regulation range 0.5 12 bar					
Grade of filtration	5 μm	950	4800	950	4800	
	40 µm	1700	5100	1000	5100	

 $<sup>\</sup>phi$  . 125 l/min must be available for the fully automatic condensate drain to close correctly.

Operating and environmental conditions						
Condensate drain		Manual rotary		Fully automatic		
Size		MSB4	MSB6	MSB4	MSB6	
Operating pressure	[bar]	0.8 14	0.8 18	2 12	2 12	
Operating medium		Compressed air to ISC	Compressed air to ISO 8573-1:2010 [7:4:4]			
		Inert gases				
Note on the operating/pilot m	edium	m Lubricated operation possible (in which case lubricated operation will always be required)				
Ambient temperature	[°C]	-10 +60		+5 +60		
Temperature of medium	[°C]	-10 +60		+5 +60	+5 +60	
Storage temperature	[°C]	-10 +60		-10 +60		
Corrosion resistance class CRC	<u></u>	2				
Food-safe <sup>2)</sup>		See supplementary ir	formation on materials			

<sup>1)</sup> Corrosion resistance class CRC 2 to Festo standard FN 940070

Additional information is available at www.festo.com/sp → Certificates.

Weight [g]				
Size	MSB4	MSB6		
Service unit	1300	1100		
Mounting bracket	40	76		

- 🖣 - Note

Materials → Data sheet for the individual components

#### Standard flow rate qn as a function of output pressure p2

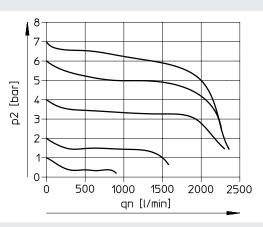
Pressure regulation range

0.5 ... 12 bar

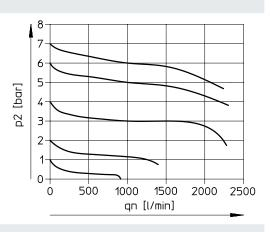
MSB4-1/4

Primary pressure p1 = 10 bar

Degree of filtration 5 μm

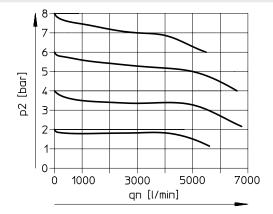


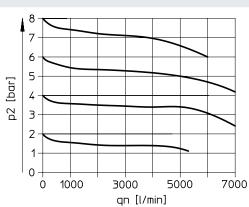
Degree of filtration 40 µm



MSB6-1/2

Primary pressure p1 = 10 bar





Moderate corrosion stress. Indoor applications in which condensation can occur. External visible parts with primarily decorative surface requirements which are in direct contact with a normal industrial environment.

#### Dimensions Download CAD data → www.festo.com Manually operated on/off valve, filter regulator with pressure gauge В6 В2 В5 8 1 [1] Installation dimension Flow direction Туре В1 В2 В4 В5 В6 D1 L1 L2 MSB4 80.4 40.2 4 44 80 G1/4 201 87 MSB6 124 62 4.5 100 G1/2 134.5 Туре L3 L4 L7 L8 L9 L6 Condensate drain Manual rotary Fully automatic MSB4 17.7 20.4 25 46.5 93.2 106 5.6 MSB6 15.8 18.5 68 142 158 6.6

Note: This product conforms to ISO 1179-1 and ISO 228-1.

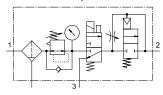
### ★ Core product range

Ordering data					
Size	Connection	Condensate drain	Degree of filtration [µm]	Part no.	Туре
Pressure regulation range 0.5 12 bar, pressure gauge with outer scale in bar and inner scale in psi					
MSB4	G1/4	Manual rotary	40	<b>★</b> 8025354	MSB4-1/4:C3:J1-WP
MSB6	G1/2	Manual rotary	40	<b>★</b> 8025355	MSB6-1/2:C3:J1-WP

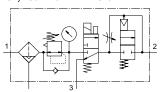
Ordering data						
Size	Connection	Condensate drain	Degree of filtration [µm]	Part no.	Туре	
Pressure regu	ulation range 0.5 7 bar, ¡	oressure gauge with outer scale in	MPa			
MSB4	G1/4	Manual rotary	40	8042668	MSB4-1/4:C3:J120-WP	
MSB6	G1/2	Manual rotary	40	8042672	MSB6-1/2:C3:J120-WP	
Pressure regu	ulation range 0.5 12 bar,	pressure gauge with outer scale in	n bar and inner scale in psi			
MSB4	G1/4	Manual rotary	5	542304	MSB4-1/4:C3J3-WP	
		Fully automatic	40	542298	MSB4-1/4:C3J2-WP	
			5	542310	MSB4-1/4:C3J4-WP	
MSB6	G1/2	Manual rotary	5	542280	MSB6-1/2:C3J3-WP	
		Fully automatic	40	542274	MSB6-1/2:C3J2-WP	
			5	542286	MSB6-1/2:C3J4-WP	

#### Function

With manual rotary condensate drain



Fully automatic condensate drain

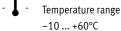


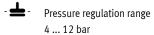
- Filter regulator MS...-LFR-D7 with pressure gauge
- On/off valve MS...-EE-V24, solenoid actuated
- Soft-start valve MS...-DL, pneumatically actuated
- Mounting bracket MS...-WP




Flow rate

750 ... 3100 l/min









- For filtered and unlubricated compressed air
- Output pressure is infinitely adjustable within the pressure regulation range
- Gradual pressure build-up prevents sudden, unpredictable movements

 When the unit is switched off, quick venting ensures rapid pressure reduction

General technical data			
Size	MSB4	MSB6	
Pneumatic connection 1, 2, 3	G1/4	G1/2	
Regulator function	Output pressure constant, with primary pressure compensation, with	return flow, with secondary venting	
Type of mounting	With accessories		
Mounting position	Vertical ±5°		
Grade of filtration [µm]	40		
Air quality class at the output	Compressed air to ISO 8573-1:2010 [7:4:4] (grade of filtration 40 µm)		
Bowl guard	Plastic bowl guard		
Condensate drain	Manual rotary		
	-	Fully automatic	
Actuator lock	Rotary knob with detent, can be locked using accessories		
Pressure regulation range [bar]	412		
Pressure indication	Via pressure gauge		
Characteristic coil data	24 V DC: 1.5 W	24 V DC: 1.5 W	

 $<sup>\ \ \</sup>phi$  - Note: This product conforms to ISO 1179-1 and ISO 228-1.

Standard nominal flow rate qnN [l/min]				
Size MSB4			MSB6	
Grade of filtration	40 μm	750	3100	

<sup>. \$\(\</sup>cdot\) 125 l/min must be available for the fully automatic condensate drain to close correctly.

Operating and environmenta	l conditions					
Condensate drain		Manual rotary		Fully automatic		
Size		MSB4	MSB6	MSB6		
Operating pressure	[bar]	4.5 14	4.5 18	4.5 12		
Operating medium	Operating medium		-1:2010 [-:4:-]	Compressed air to ISO 8573-1:2010 [7:4:-]		
		Inert gases		·		
Note on the operating/pilot medium		Lubricated operation possib	Lubricated operation possible (in which case lubricated operation will always be required)			
Ambient temperature	[°C]	-10 +60		+5 +60		
Temperature of medium	[°C]	-10 +60		+5 +60		
Storage temperature	[°C]	-10 +60		-10 +60		
Corrosion resistance class CRC	21)	2		•		
Food-safe <sup>2)</sup>	,	See supplementary information	See supplementary information on materials			

<sup>1)</sup> Corrosion resistance class CRC 2 to Festo standard FN 940070

Additional information is available at www.festo.com/sp → Certificates.

Weight [g]				
Size	MSB4	MSB6		
Service unit	1600	2400		
Mounting bracket	40	76		

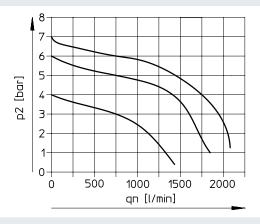


Materials → Data sheet for the individual components

#### Standard flow rate qn as a function of output pressure p2

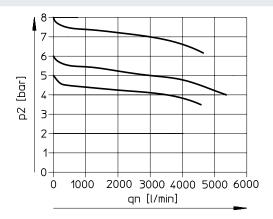
Pressure regulation range 4 ... 12 bar  $\,$  Degree of filtration 40  $\mu m$  MSB4-1/4  $\,$ 

Primary pressure p1 = 10 bar



### MSB6-1/2

Primary pressure p1 = 10 bar



Moderate corrosion stress. Indoor applications in which condensation can occur. External visible parts with primarily decorative surface requirements which are in direct contact with a normal industrial environment.

#### **Dimensions** Download CAD data → www.festo.com Filter regulator with pressure gauge, solenoid actuated on/off valve, pneumatically actuated soft-start valve В1 B5 В2 ВЗ LFR <sub>8</sub> ΕE DL [1] Installation dimension Flow direction Туре В1 В2 В3 В4 B5 В6 D1 L2 L1 MSB4 120.6 40.2 40.2 4 44 80 G1/4 201 87 MSB6 4.5 54 100 G1/2 285 134.5 L4 L7 L9 Туре L3 L5 L6 L8 Condensate drain Manual rotary Fully automatic MSB4 17.7 25 51.7 46.5 93.2 106 5.6

MSB6

Ordering dat	ta								
Size	Connection	Condensate drain	Degree of filtration [µm]	Part no.	Туре				
Pressure reg	Pressure regulation range 4 12 bar, pressure gauge with outer scale in bar and inner scale in psi								
MSB4	G1/4	Manual rotary	40	531101	MSB4-1/4:J1D1A1-WP				
MSB6	G1/2	Manual rotary	40	530222	MSB6-1/2:J1D1A1-WP				
		Fully automatic	40	530224	MSB6-1/2:I2D1A1-WP				

68

71

71

142

18.5

15.8

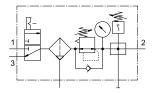
158

6.6

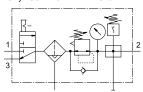
 $<sup>\</sup>mbox{\ensuremath{\psi}}$  - Note: This product conforms to ISO 1179-1 and ISO 228-1.

#### Function

With manual rotary condensate drain



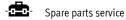
#### Fully automatic condensate drain

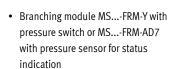


- On/off valve MS...-EM1, manually operated
- Filter regulator MS...-LFR with pressure gauge



Pressure regulation range 0.5 ... 12 bar









- For filtered and unlubricated compressed air
- Supply pressure can be switched on or off
- Output pressure is infinitely adjustable within the pressure regulation range
- Electrical pressure monitoring with adjustable switching pressure

General technical data							
Size		MSB4		MSB6			
Branching module with		Pressure switch	Pressure sensor	Pressure switch	Pressure sensor		
Pneumatic connection 1, 2, 3		G1/4		G1/2			
Regulator function		Output pressure constant, with pr	imary pressure compensation, with	return flow, with secondary venting	3		
Type of mounting		With accessories					
Mounting position		Vertical ±5°					
Grade of filtration	[µm]	40					
Air quality class at the output		Compressed air to ISO 8573-1:2010 [7:4:4] (grade of filtration 40 µm)					
Bowl guard		Plastic bowl guard					
Condensate drain		Manual rotary	Manual rotary	Manual rotary	Manual rotary		
		Fully automatic	-	Fully automatic	-		
Actuator lock		Rotary knob with detent, can be locked using accessories					
Pressure regulation range	[bar]	-	0.5 7	-	0.5 7		
		0.5 12	0.5 10	0.5 12	0.5 10		
Pressure indication		Via pressure gauge for indicating the output pressure					

 $<sup>\ \ \</sup>phi$  - Note: This product conforms to ISO 1179-1 and ISO 228-1.

Standard nominal flow rat	te qnN [l/min]								
Size		MSB4		MSB6					
Branching module with		Pressure switch	Pressure sensor	Pressure switch	Pressure sensor				
Pressure regulation range	Pressure regulation range 0.5 7 bar								
Grade of filtration	40 μm	-	1750	-	5300				
Pressure regulation range	0.5 10 bar								
Grade of filtration	40 μm	-	1600	_	4500				
Pressure regulation range 0.5 12 bar									
Grade of filtration	40 μm	1300	-	4500	-				

<sup>.</sup>  $\phi$  . 125 l/min must be available for the fully automatic condensate drain to close correctly.

Operating and environmental o	Conditions	ı				1				
Condensate drain		Manual rotary				Fully automatic				
Size		MSB4		MSB6		MSB4	MSB6			
Branching module with		Pressure switch	e switch Pressure sensor Pressure switch Pressure s		Pressure sensor	Pressure switch	Pressure switch			
Operating pressure	[bar]	0.8 14		0.8 18		2 12	2 12			
Operating medium		Compressed air to I	Compressed air to ISO 8573-1:2010 [7:4:4]							
		Inert gases	Inert gases							
Note on the operating/pilot med	dium	Lubricated operatio	Lubricated operation possible (in which case lubricated operation will always be required)							
Ambient temperature	[°C]	-10 +60	0 +50	-10 +60	0 +50	+5 +60				
Temperature of medium	[°C]	-10 +60	0 +50	-10 +60	0 +50	+5 +60				
Storage temperature	[°C]	-10 +60				-10 +60				
Corrosion resistance class CRC <sup>1)</sup>		2	2							
Food-safe <sup>2)</sup>		See supplementary	See supplementary information on materials							

<sup>1)</sup> Corrosion resistance class CRC 2 to Festo standard FN 940070

<sup>2)</sup> Additional information is available at www.festo.com/sp → Certificates.

Weight [g]								
Size	MSB4	MSB6						
Service unit	1500	2000						
Mounting bracket	40	76						



Materials → Data sheet for the individual components

### Standard flow rate qn as a function of output pressure p2

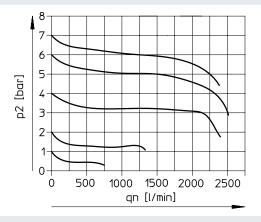
Pressure regulation range

Degree of filtration 40  $\mu m$ 

0.5 ... 12 bar

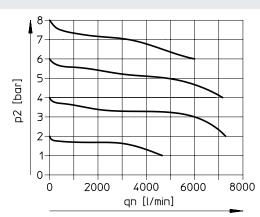
MSB4-1/4

Primary pressure p1 = 10 bar



#### MSB6-1/2

Primary pressure p1 = 10 bar



Moderate corrosion stress. Indoor applications in which condensation can occur. External visible parts with primarily decorative surface requirements which are in direct contact with a normal industrial environment.

#### **Dimensions** Download CAD data → www.festo.com Manually operated on/off valve, filter regulator with pressure gauge, branching module with pressure switch В1 В2 ВЗ В5 LFR 7 8 FRM $\Box$ [1] Installation dimension Pressure switch PEV-1/4-B-0D with adjustable pressure switching point, plug, square design to EN 175301, type A → Internet: pev Flow direction Туре В1 В2 В3 В4 В5 В6 L1 L2 MSB4 120.6 40.2 44 G1/4 201 87 40.2 80 MSB6 186 62 4.5 54 100 G1/2 285 134.5 62 Туре L3 L4 L5 L6 L7 L8 L9 Condensate drain Manual rotary Fully automatic MSB4 20.4 46.5 93.2 17.7 25 27 106 5.6 MSB6 71 15.8 18.5 68 39 142 158 6.6

 $<sup>| \</sup>label{eq:Note:This product conforms to ISO 1179-1}$  and ISO 228-1.

#### **Dimensions** Download CAD data → www.festo.com Manually operated on/off valve, filter regulator with pressure gauge, branching module with pressure sensor В1 В2 ВЗ В5 LFR 7 EM1 8 2 Installation dimension Pressure sensor SDE5-D10-O-...-P-M8 with 3-pin plug M8x1, threshold value comparator, 1 switching output PNP, N/O contact 1 → Internet: sde5 Flow direction Туре В1 В2 В3 В4 B5 В6 D1 MSB4 120.6 40.2 40.2 4 44 82 G1/4 MSB6 102 G1/2 186 62 62 4.5 54 Туре L3 L4 L5 L8 L9 L1 L2 L6 MSB4 201 87 17.7 25 29.4 46.5 106 5.6

15.8

41.7

71

158

6.6

285

134.5

MSB6

<sup>· ♦ ·</sup> Note: This product conforms to ISO 1179-1 and ISO 228-1.

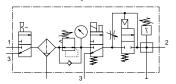
# ★ Core product range

Ordering data									
Size	Connection	Condensate drain	Degree of filtration [µm]	Part no.	Туре				
Pressure regulation range 0.5 10 bar, pressure gauge with outer scale in bar and inner scale in psi, branching module with pressure sensor									
MSB4	G1/4	Manual rotary	40	<b>★</b> 8025356	MSB4-1/4:C3:J1:F12-WP				
MSB6	G1/2	Manual rotary	40	★ 8025357 MSB6-1/2:C3:J1:F12-WP					

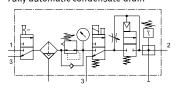
0.1					
Ordering data Size	a   Connection	Condensate drain	Degree of filtration [µm]	Part no.	Туре
			n MPa, branching module with pressure sens		1,190
					I
MSB4	G1/4	Manual rotary	40	8042667	MSB4-1/4:C3:J120:F12-WP
MSB6	G1/2	Manual rotary	40	8042671	MSB6-1/2:C3:J120:F12-WP
Droceuro rogu	ulation range 0.E 12 har	proceure gauge with outer scale	in bar and inner scale in psi, branching mod	ulo with proceuro ewit	ch
MSB4	G1/4	Manual rotary	40	542294	MSB4-1/4:C3J1F3-WP
		Fully automatic	40	542300	MSB4-1/4:C3J2F3-WP
MSB6	G1/2	Manual rotary	40	542270	MSB6-1/2:C3J1F3-WP
		Fully automatic	40	542276	MSB6-1/2:C3J2F3-WP

#### Function

With manual rotary condensate drain



Fully automatic condensate drain



- On/off valve MS...-EM1, manually operated
- Filter regulator MS...-LFR-D7 with pressure gauge
- On/off valve MS...-EE-V24, solenoid actuated



Flow rate 750 ... 3100 l/min



Temperature range −10 ... +60°C



Pressure regulation range 4 ... 12 bar



Spare parts service

• Soft-start valve MS...-DL,

pneumatically actuated

• Mounting bracket MS...-WP

• Branching module MS...-FRM-Y with

pressure switch without display



- For filtered and unlubricated compressed air
- Supply pressure can be switched on
- Output pressure is infinitely adjustable within the pressure regulation
- Gradual pressure build-up prevents sudden, unpredictable movements



- To shut-off and vent the following device or the system
- Electrical pressure monitoring with adjustable switching pressure

General technical data			1			
Size		MSB4	MSB6			
Pneumatic connection 1, 2, 3		G1/4	G1/2			
Regulator function		Output pressure constant, with primary pressure compensation, with	return flow, with secondary venting			
Type of mounting		With accessories				
Mounting position		Vertical ±5°				
Grade of filtration	[µm]	-	5			
		40				
Air quality class at the output		Compressed air to ISO 8573-1:2010 [6:4:4] (grade of filtration 5 µm)				
		Compressed air to ISO 8573-1:2010 [7:4:4] (grade of filtration 40 μm)				
Bowl guard		Plastic bowl guard				
Condensate drain		Manual rotary				
		Fully automatic				
Actuator lock		Rotary knob with detent, can be locked using accessories				
Pressure regulation range	[bar]	412				
Pressure indication		Via pressure gauge				
Characteristic coil data		24 V DC: 1.5 W	24 V DC: 1.5 W			

♦ Note: This product conforms to ISO 1179-1 and ISO 228-1.

Standard nominal flow rate qnN [l/min]							
Size		MSB4	MSB6				
Grade of filtration	5 μm	-	3000				
	40 μm	750	3100				

 $_{\mbox{\scriptsize $|$}}$  .  $\,$  125 l/min must be available for the fully automatic condensate drain to close correctly.

Operating and environmental	conditions							
Condensate drain		Manual rotary		Fully automatic				
Size		MSB4	MSB6	MSB4	MSB6			
Operating pressure	[bar]	4.5 14	4.5 18	4.5 12	4.5 12			
Operating medium		Compressed air to ISO	8573-1:2010 [7:4:4]					
		Inert gases	Inert gases					
Note on the operating/pilot me	dium	Lubricated operation p	Lubricated operation possible (in which case lubricated operation will always be required)					
Ambient temperature	[°C]	-10 +60		+5 +60	+5 +60			
Temperature of medium	[°C]	-10 +60		+5 +60	+5 +60			
Storage temperature	[°C]	-10 +60		-10 +60	-10 +60			
Corrosion resistance class CRC	1)	2	2					
Food-safe <sup>2)</sup>		See supplementary info	See supplementary information on materials					

<sup>1)</sup> Corrosion resistance class CRC 2 to Festo standard FN 940070

Additional information is available at www.festo.com/sp → Certificates.

Weight [g]							
Size	MSB4	MSB6					
Service unit	2200	3500					
Mounting bracket	40	76					



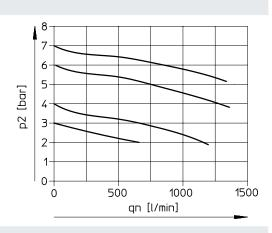
Materials → Data sheet for the individual components

#### Standard flow rate qn as a function of output pressure p2

Pressure regulation range 4 ... 12 bar  $$\sf Degree\ of\ filtration\ 5\ \mu m\ MSB4-1/4}$ 

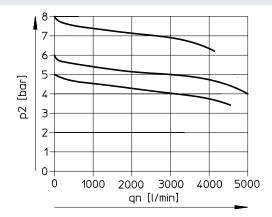
Primary pressure p1 = 10 bar

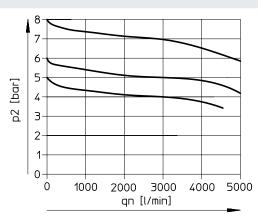
### Degree of filtration 40 μm



### MSB6-1/2

Primary pressure p1 = 10 bar

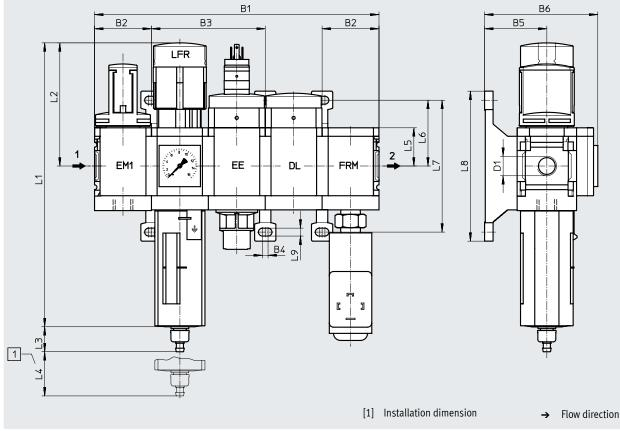




Moderate corrosion stress. Indoor applications in which condensation can occur. External visible parts with primarily decorative surface requirements which are in direct contact with a normal industrial environment.

### Download CAD data → <u>www.festo.com</u>

Manually operated on/off valve, filter regulator with pressure gauge, solenoid actuated on/off valve, pneumatically actuated soft-start valve, branching module with pressure switch



Туре	B1	B2	В3	B4	B5	B6	D1	L1	L2
MSB4	201	40.2	80.4	4	44	80	G1/4	201	87
MSB6	310	62	124	4.5	54	100	G1/2	285	134.5

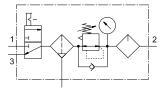
Туре	L3 Condensate drain		L4	L5	L6	L7	L8	L9
	Manual rotary	Fully automatic						
MSB4	17.7	20.4	25	27	46.5	93.2	106	5.6
MSB6	15.8	18.5	68	39	71	142	158	6.6

 $<sup>\ \ \</sup>phi$  - Note: This product conforms to ISO 1179-1 and ISO 228-1.

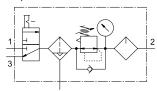
Ordering data	1				
Size	Connection	Condensate drain	Degree of filtration [μm]	Part no.	Туре
Pressure regu	ılation range 4 12 bar, p	ressure gauge with outer scale in	bar and inner scale in psi		
MSB4	G1/4	Manual rotary	40	542293	MSB4-1/4:C3J1D1A1F3-WP
		Fully automatic	40	542299	MSB4-1/4:C3J2D1A1F3-WP
MSB6	G1/2	Manual rotary	40	542269	MSB6-1/2:C3J1D1A1F3-WP
			5	542281	MSB6-1/2:C3J3D1A1F3-WP
		Fully automatic	40	542275	MSB6-1/2:C3J2D1A1F3-WP
			5	542287	MSB6-1/2:C3J4D1A1F3-WP

#### Function

With manual rotary condensate drain



#### Fully automatic condensate drain



- On/off valve MS...-EM1, manually operated
- Filter regulator MS...-LFR-D7 with pressure gauge
- Lubricator MS...-LOE-R
- Mounting bracket MS...-WP



Flow rate 750 ... 3100 l/min



Temperature range −10 ... +60°C



Pressure regulation range 1 ... 12 bar



Spare parts service



- For filtered and lubricated compressed air
- Supply pressure can be switched on or off
- Output pressure is infinitely adjustable within the pressure regulation range

General technical data				
Size		MSB4	MSB6	
Pneumatic connection 1, 2, 3		G1/4	G1/2	
Regulator function		Output pressure constant, with primary pressure compensation, with	return flow, with secondary venting	
Type of mounting		With accessories		
Mounting position		Vertical ±5°		
Grade of filtration	[µm]	40		
Air quality class at the output		Compressed air to ISO 8573-1:2010 [7:4:-] (grade of filtration 40 µm)		
Bowl guard		Plastic bowl guard		
Condensate drain		Manual rotary		
		- Fully automatic		
Actuator lock	,	Rotary knob with detent, can be locked using accessories		
Pressure regulation range	[bar]	112		
Pressure indication		Via pressure gauge		

 $<sup>| \ |</sup>$  Note: This product conforms to ISO 1179-1 and ISO 228-1.

Standard nominal flow rate qnN [l/min]				
Size		MSB4	MSB6	
Grade of filtration	40 μm	750	3100	

<sup>125</sup> l/min must be available for the fully automatic condensate drain to close correctly.

Operating and environmental co	nditions				
Condensate drain		Manual rotary		Fully automatic	
Size		MSB4	MSB6	MSB6	
Operating pressure	[bar]	1.5 14	1.5 18	2 12	
Operating medium		Compressed air to ISO 8573-1:2010 [7:4:4]	Compressed air to ISO 8573-1:2010 [7:4:4]		
		Inert gases			
Note on the operating/pilot media	ım	Lubricated operation possible (in which case l	ubricated operation will always be required)		
Ambient temperature	[°C]	-10 +60		+5 +60	
Temperature of medium	[°C]	-10 +60		+5 +60	
Storage temperature	[°C]	-10 +60			
Corrosion resistance class CRC <sup>1)</sup>		2			
Food-safe <sup>2)</sup>		See supplementary information on materials			

<sup>1)</sup> Corrosion resistance class CRC 2 to Festo standard FN 940070

<sup>2)</sup> Additional information is available at www.festo.com/sp → Certificates.

Weight [g]				
Size	MSB4	MSB6		
Service unit	1500	1750		
Mounting bracket	40	76		

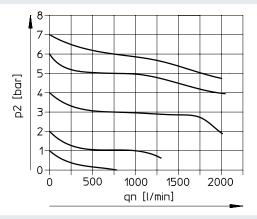


Materials → Data sheet for the individual components

#### Standard flow rate qn as a function of output pressure p2

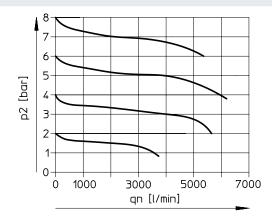
Pressure regulation range 1 ... 12 bar  $\,$  Degree of filtration 40  $\mu m$  MSB4-1/4  $\,$ 

Primary pressure p1 = 10 bar



### MSB6-1/2

Primary pressure p1 = 10 bar



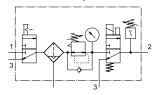
Moderate corrosion stress. Indoor applications in which condensation can occur. External visible parts with primarily decorative surface requirements which are in direct contact with a normal industrial environment.

#### **Dimensions** Download CAD data → www.festo.com Manually operated on/off valve, filter regulator with pressure gauge, lubricator В1 В5 В2 ВЗ LFR 7 <u>8</u> 1 [1] Installation dimension Flow direction Туре В1 В2 В3 В4 В5 В6 D1 L2 L1 MSB4 120.6 40.2 40.2 4 44 80 G1/4 201 87 MSB6 4.5 54 100 134.5 L4 L9 L10 Туре L3 L5 L6 L7 L8 Condensate drain Manual rotary Fully automatic MSB4 25 53 46.5 93.2 106 80 MSB6 15.8 18.5 130 68 142 158

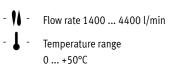
Ordering data						
Size	Connection	Condensate drain	Degree of filtration [µm]	Part no.	Туре	
Pressure regulation	Pressure regulation range 1 12 bar, pressure gauge with outer scale in bar and inner scale in psi					
MSB4	G1/4	Manual rotary	40	542296	MSB4-1/4:C3J1M1-WP	
MSB6	G1/2	Manual rotary	40	542272	MSB6-1/2:C3J1M1-WP	
		Fully automatic	40	542278	MSB6-1/2:C3J2M1-WP	

#### Function

With manual rotary condensate drain



- On/off valve MS...-EM1, manually operated
- Filter regulator MS...-LFR with pressure gauge
- On/off valve MS...-EE-10V24P-AD7, solenoid actuated, with pressure sensor for status indication
- Mounting bracket MS...-WP



Pressure regulation range

Spare parts service

0.5 ... 10 bar



- For filtered and unlubricated compressed air
- Supply pressure can be switched on or off
- Output pressure is infinitely adjustable within the pressure regulation range
- When the unit is switched off, quick venting ensures rapid pressure reduction
- Electrical pressure monitoring with adjustable switching pressure

General technical data				
Size		MSB4	MSB6	
Pneumatic connection 1, 2, 3		G1/4	G1/2	
Regulator function		Output pressure constant, with primary pressure compensation, with	return flow, with secondary venting	
Type of mounting		With accessories		
Mounting position		Vertical ±5°		
Grade of filtration	[µm]	40		
Air quality class at the output		Compressed air to ISO 8573-1:2010 [7:4:4]		
Bowl guard		Plastic bowl guard		
Condensate drain		Manual rotary		
Actuator lock		Rotary knob with detent, can be locked using accessories		
Pressure regulation range	[bar]	0.5 7		
		0.5 10		
Pressure indication		Via pressure sensor with status indication for displaying the output pressure and with electrical output		
		Via pressure gauge for indicating the output pressure		

<sup>♦</sup> Note: This product conforms to ISO 1179-1 and ISO 228-1.

Electrical data – On/off valve MSEE-10V24P-AD7			
Characteristic coil data		24 V DC: 1.8 W; perm. voltage fluctuations –15%/+10%	
Electrical connection		M12x1 to IEC 61076-2-101	
Degree of protection for so	olenoid coil	IP65	
Duty cycle	[%]	100	

Standard nominal flow rate qnN [l/min]					
Size		MSB4	MSB6		
Pressure regulation range 0	Pressure regulation range 0.5 7 bar				
Grade of filtration	40 µm	1600	4400		
Pressure regulation range 0.5 10 bar					
Grade of filtration	40 μm	1400	4000		

Operating and environmental	conditions			
Condensate drain		Manual rotary		
Size		MSB4	MSB6	
Operating pressure	[bar]	0.8 14	0.8 18	
Operating medium		Compressed air to ISO 8573-1:2010 [7:4:4]	•	
		Inert gases		
Note on the operating/pilot med	dium	Lubricated operation possible (in which case lubricated operation will always be required)		
Ambient temperature	[°C]	0 +50		
Temperature of medium	[°C]	0 +50		
Storage temperature	[°C]	-10 +60		
Corrosion resistance class CRC <sup>1)</sup>		2		
Food-safe <sup>2)</sup>		See supplementary information on materials		

<sup>1)</sup> Corrosion resistance class CRC 2 to Festo standard FN 940070

Moderate corrosion stress. Indoor applications in which condensation can occur. External visible parts with primarily decorative surface requirements which are in direct contact with a normal industrial environment.

Additional information is available at www.festo.com/sp → Certificates.

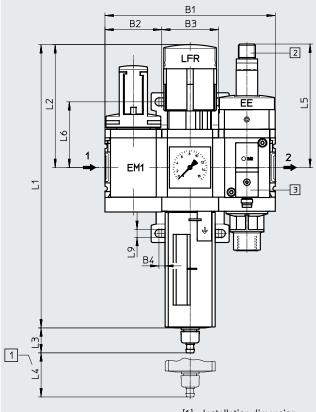
Weight [g]		
Size	MSB4	MSB6
Service unit	1600	2000
Mounting bracket	40	76

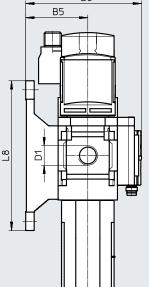


Materials → Data sheet for the individual components

#### **Dimensions**

Manually operated on/off valve, filter regulator with pressure gauge, solenoid actuated on/off valve with pressure sensor





Download CAD data → www.festo.com



- 1 = not in use
- 2 = not in use
- 3 = com(-)
- 4 = Signal (+) solenoid 14

- [1] Installation dimension
- [2] Electrical connection to IEC 61076-2-101, plug M12x1, 2-pin for NEBU-M12
- [3] Pressure sensor SDE5-D10-O-...-P-M8 with 3-pin plug M8x1, threshold value comparator, 1 switching output
  - PNP, N/O contact → Internet: sde5

Flow direction

Туре	B1	B2	В3	B4	B5	В6	D1
MSB4	120.6	40.2	40.2	4	44	82	G1/4
MSB6	186	62	62	4.5	54	102	G1/2

Туре	L1	L2	L3	L4	L5	L6	L8	L9
MSB4	201	87	17.7	25	86.3	46.5	106	5.6
MSB6	285	134.5	15.8	68	104	71	158	6.6

<sup>♦</sup> Note: This product conforms to ISO 1179-1 and ISO 228-1.

# ★ Core product range

Ordering data					
Size Con	nnection	Condensate drain	Degree of filtration [μm]	Part no.	Туре
Pressure regulation range	ge 0.5 10 bar, pressu	ure gauge with outer scale in bar and i	nner scale in psi		
MSB4 G1/	./4	Manual rotary	40	<b>★</b> 8025358	MSB4-1/4:C3:J1:D14-WP
MSB6 G1/	./2	Manual rotary	40	<b>★</b> 8025359	MSB6-1/2:C3:J1:D14-WP

Ordering data					
Size	Connection	Condensate drain	Degree of filtration [µm]	Part no.	Туре
Pressure regulation	range 0.5 7 bar, pressu	re gauge with outer scale in MPa			
MSB4	G1/4	Manual rotary	40	8042666	MSB4-1/4:C3:J120:D14-WP
MSB6	G1/2	Manual rotary	40	8042670	MSB6-1/2:C3:J120:D14-WP

# Accessories

Ordering data - Sil	lencers U								Data sheets → Internet: u
J	Description			Pneumatio	c connection			Part no.	Туре
100	For MS4-EM1/EE			G1/4				6842	U-1/4-B
	For MS6-EM1/EE			G1/2				6844	U-1/2-B
Ordering data – An	~ ,	1		1		1		ı	Data sheets → Internet: pev
	Description	Operating voltage i	range	Electrical co	onnection	Switch indica	ning status Ition	Part no.	Туре
	For PEV-1/4OD	15 30 V DC		4-pin		Yellow	/ LED	164274	PEV-1/4-WD-LED-24
		≤ 230 V AC ≤ 180 V DC		4-pin		Yellow	, LED	164275	PEV-1/4-WD-LED-230
Ordering data – Pl	ug socket MSSD	·							Data sheets → Internet: mssc
g 1 N	Description	Operating voltage	range	Electrical co	onnection	1 ''	of mounting for connection	Part no.	Type
<b>6</b>	For PEV-1/4OD	≤ 250 V AC/DC		3-pin		Clamp	oing screws	171157	MSSD-C-4P
	For MS4/6-EE/DE	≤ 250 V AC/DC		3-pin		Clamp	oing screws	<b>★</b> 151687	MSSD-EB
		,		4-pin		Insula techno	ition displacement	192745	MSSD-EB-S-M14
	- NC(// FF/DF	Operating voltage	+	ection	Switching indication		Cable length [m]		Туре
	For MS4/6-EE/DE	24 V DC	2-pin		LED		2.5	547268 547269	KMEB-3-24-2.5-LED  KMEB-3-24-5-LED
					_		2.5	547270	KMEB-3-24-2.5
The state of the s							5	547271	KMEB-3-24-5
			3-pin		LED		2.5	<b>*</b> 151688	KMEB-1-24-2.5-LED
~			'				5	151689	KMEB-1-24-5-LED
							10	193457	KMEB-1-24-10-LED
		230 V AC	3-pin		-		2.5	151690	KMEB-1-230AC-2.5
							5	151691	KMEB-1-230AC-5
Ordering data – Illo	uminating seal MEB-LD								Data sheets → Internet: mel
	Description			Operating	voltage range	9		Part no.	Туре
	For plug socket with o	able KMEB and plug s	ocket	12 24 V	/ DC			151717	MEB-LD-12-24DC
	MSSD-EB			230 V DC/AC ±10%				151718	MEB-LD-230AC
								-0-7	WED-ED-2JOAC
Ordering data – Pa	1			l					
Ordering data – Pa	dlock LRVS-D Description			Weight [g]				Part no.	Type
Ordering data – Pa	1	e regulators		Weight [g]					

Festo core product range



Generally ready for shipping ex works in 24 hours

Generally ready for shipping ex works in 5 days

# Accessories

Ordering data – Co	nnecting cable NEBU-M8				Data sheets → Internet: nebu
	Electrical connection	Number of wires	Cable length [m]	Part no.	Туре
	M8x1, straight socket	3	2.5	<b>★</b> 541333	NEBU-M8G3-K-2.5-LE3
			5	<b>★</b> 541334	NEBU-M8G3-K-5-LE3
	M8x1, angled socket	3	2.5	<b>★</b> 541338	NEBU-M8W3-K-2.5-LE3
Service Control of the Control of th			5	<b>★</b> 541341	NEBU-M8W3-K-5-LE3
Ordering data – Co	nnecting cable NEBU-M12				Data sheets → Internet: nebu
Ordering data – Co	nnecting cable NEBU-M12   Electrical connection	Number of wires	Cable length	Part no.	Data sheets → Internet: nebu Type
Ordering data – Co	_	Number of wires		Part no.  ★ 550326	1
Ordering data – Col	Electrical connection		[m]		Туре
Ordering data – Col	Electrical connection		[m] 2.5	★ 550326	Type NEBU-M12G5-K-2.5-LE4