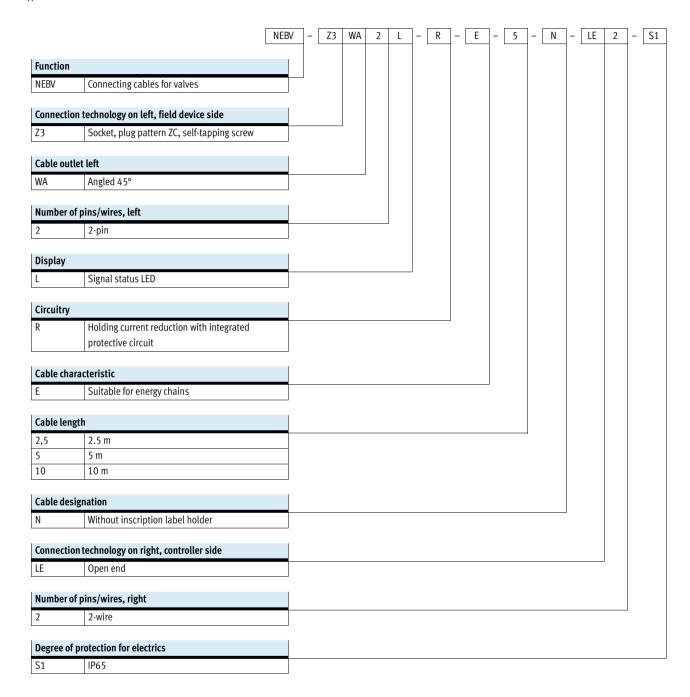
Connecting cables for valves, plug pattern ZC, self-tapping screw



1

Type codes

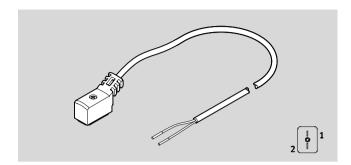


Connecting cables for valves, plug pattern ZC, self-tapping screw Technical data



Connecting cable NEBV-Z3WA2L

- Connecting cable
- Pre-assembled at both ends
- For connecting valves



General technical data	
Electrical connection 1	
Function	Field device side
Connection type	Socket
Cable outlet	Angled
Constructional design	Square
Connection technology	Plug pattern ZC, self-tapping screw
Number of pins/wires	2
Assigned pins/wires	2
Type of mounting	On solenoid valve via self-tapping screw
Signal status display	Yellow LED
Additional functions	Holding current reduction, protective circuit
Electrical connection 2	
Function	Controller side
Connection type	Cable
Connection technology	Open end
Number of pins/wires	2
Assigned pins/wires	2

Technical data – Electrical		
Nominal operating voltage	[V DC]	24
Operating voltage range	[V DC]	20.4 26.4
Surge resistance	[kV]	2.4
Degree of contamination		3
Connection frequency		50
Protection against polarity		Bipolar
reversal		
Protective earth connection		Not present

Technical data – Cable		
Cable composition	[mm ²]	2 x 0.14
Cable diameter	[mm]	2.9
Cable diameter tolerance	[%]	±0.1
Conductor nominal cross	[mm ²]	0.14
section		
Cable characteristic		Suitable for use with energy chains
Cable test conditions		Test conditions on request
Bending radius, flexible	[mm]	≥29
cable installation		
Cable identification		Without inscription label holder

Connecting cables for valves, plug pattern ZC, self-tapping screw Technical data



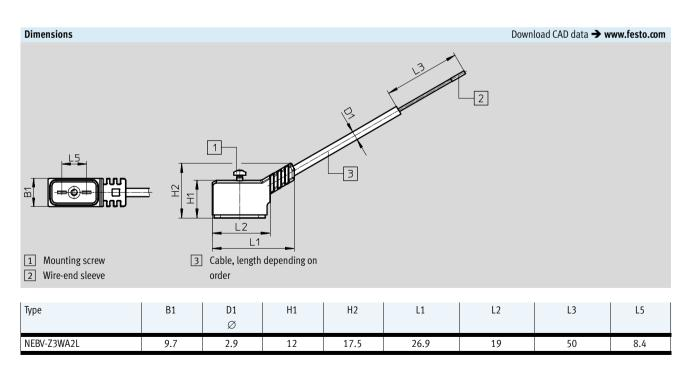
Materials	
Housing	TPE-U(PU)
Housing colour	Black
Insulating sheath	PP
Screws	Steel
Pin contacts	Tin-plated copper alloy
Cable sheath	TPE-U (PUR)
Cable sheath colour	Grey
Note on materials	RoHS compliant

Operating and environmental conditions			
Ambient temperature [°C]	−10 +50		
CE marking (see declaration	To EU EMC Directive ¹⁾		
of conformity)			
Degree of protection	IP65		
Note on degree of protection	In mounted state		

¹⁾ For information about the applicability of the component see the manufacturer's EC declaration of conformity at: www.festo.com/sp → Certificates. If the component is subject to restrictions on usage in residential, office or commercial environments or small businesses, further measures to reduce the emitted interference may be necessary.

Circuitry (socket/plug view)				
Electrical connection 1	Pin	Wire colour ¹⁾	Pin	Electrical connection 2
	1	ВК	-	Open end
2 📱	2	BK	-	

1) To IEC 757



Connecting cables for valves, plug pattern ZC, self-tapping screw Technical data



Ordering data				
Electrical connection	Cable length	Weight	Part No.	Туре
	[m]	[g]		
Angled socket, plug pattern ZC, self-tapping screw	2.5	50	8047676	NEBV-Z3WA2L-R-E-2.5-N-LE2-S1
	5	90	8047677	NEBV-Z3WA2L-R-E-5-N-LE2-S1
	10	170	8047675	NEBV-Z3WA2L-R-E-10-N-LE2-S1

Connecting cables for valves, plug pattern ZC, self-tapping screw Ordering data – Modular product system



		Condi- tions	Code	Entry code
Module no.	8003577			
Connecting cable	Connecting cables for valves		NEBV	NEBV
Connection technology on le	ft, Socket, plug pattern ZC, self-tapping screw		-Z3	-Z3
Cable outlet, left	Angled 45°		WA	WA
Number of pins/wires, left	2-pin		2	2
Display	Signal status LED		L	L
Circuitry	Holding current reduction with integrated protective circuit		-R	-R
Cable characteristic	Suitable for use with energy chains		-E	-E
Line length	m] 2.5		-2,5	
[m	m] 5		-5	
Ī	m] 10		-10	
Cable identification	Without inscription label holder		-N	-N
Connection technology on ri control side	ght, Open end		-LE	-LE
Number of pins/wires, right	2-pin		2	2
Degree of protection for elec	trics IP65		-S1	-S1

M Mandatory data O Options

Transfer order code

