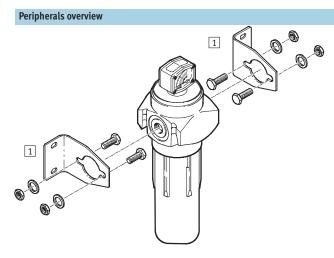
Fine and micro filters, LFMB-H/LFMA-H, H series Peripherals overview and type codes





Мо	unting attachments and accessories	Brief description	→ Page
1	Mounting bracket (2 pcs.)	The fine and micro filters are mounted on the wall using mounting	3 / 4.3-5
	LFMM	brackets LFMM	

Type cod	es							
турс соц		LFMB		1/2]- [Н]- [A
Service	e function		1					
LFMA	Micro filter							
LFMB	Fine filter							
	-		4					
Pneum	natic connection							
1/2	Thread G½							
3/4	Thread G ³ / ₄							
1	Thread G1							
			-					
Series								
Н	Series						_	
	•							
Conde	nsate drain							
Α	Fully automatic							

- 7 - Type discontinued Available up until 12/2008

Fine and micro filters, LFMB-H/LFMA-H, H series

Technical data

FESTO

Function



Fine filter function

- N - Flow rate 1,100 ... 5,200 l/min



- lnput pressure 0 ... 16 bar

www.festo.com/en/ Spare_parts_service

Various industries require fine or micro-filtered air: chemicals, pharmaceuticals, process technology, food industry, etc. Festo fine and micro filters clean compressed air almost completely of any remaining minute water and oil droplets, together with any dirt particles.

Compressed air flows through a filter cartridge made of borosilicate fibreglass, from the inside to the outside. As the compressed air flows through the fibre tissues, large particles are prevented from passing the filtration bed by simple inertia, or are collected by collision with the fibres.



- Robust die-cast design
- Very high flow rates
- All filter units with automatic condensate drain and differential pressure gauge for displaying filter pollution

Separation of fine and very fine oil

Vapour particles and solid impurities
down to 0.01 micron results from an
extremely fine filter tissue. The
smallest particles collect on the fibres
where they form larger droplets

(coalescing effect), which run off due

to gravity.

 Fine and micro-filters fulfil stringent air quality requirements in accordance with ISO 8573-1

- Easy replacement of filter components
- Resistant to mineral and synthetic lubricants

The flow rate recommended for each filter must be observed in order to prevent the oil-water emulsion which has accumulated in the foam jacket from being drawn in by the compressed air. Compressed air should be pre-filtered to 5 μ m where fine filters and micro-filters are used.

T		LAN: CIA I FMA			F: 614 1	E. Cl. LEND			
Туре		Micro filters LFMA			Fine filters L	.FMB			
Pneumatic connection		G ¹ / ₂	G½ G¾ G1 G½ G¾ G1						
Design		Fibre filter	•	•	<u>.</u>	•	•		
Type of mounting		In-line installatio	n						
		Via accessories							
Mounting position	ounting position Vertical ±5°								
Operating medium		Compressed air, filtered, grade of filtration 1 µm			Compressed	Compressed air, filtered, grade of filtration 5 µm			
Grade of filtration	[µm]	0.01			1	1			
Residual oil content	[mg/m ³]	≤0.01			≤0.5				
Filter efficiency	[%]	99.9999							
Input pressure	[bar]	016							
Air purity classes per ISO	8573-1								
Particulate		1			2				
Atomised oil		2			3				

 $\|\cdot\|$ Note: This product conforms with the ISO 1179-1 standard and the ISO 228-1 standard.

Fine and micro filters, LFMB-H/LFMA-H, H series

Technical data

FESTO

Standard nominal flow rate ¹⁾ qnN [l/min]									
Connection	G ¹ / ₂	G3/4	G1						
Micro filters LFMA	1,100	2,000	3,400						
Fine filters LFMB	1,600	3,300	5,200						

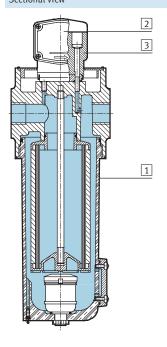
1) With 6 bar input pressure and $\Delta p = 0.07$ bar.

Ambient conditions		
Ambient temperature	[°C]	-10 +60
Corrosion resistance	CRC ¹⁾	2

1) Corrosion resistance class 2 according to Festo standard 940 070 Components requiring moderate corrosion resistance. Externally visible parts with primarily decorative surface requirements which are in direct contact with a surrounding industrial atmosphere or media such as cooling or lubricating agents.

Weights [g]								
	G ¹ / ₂	G3/4	G1					
Micro filters LFMA	1,100	2,800	3,200					
Fine filters LFMB	1,100	2,800	3,200					

Materials Sectional view



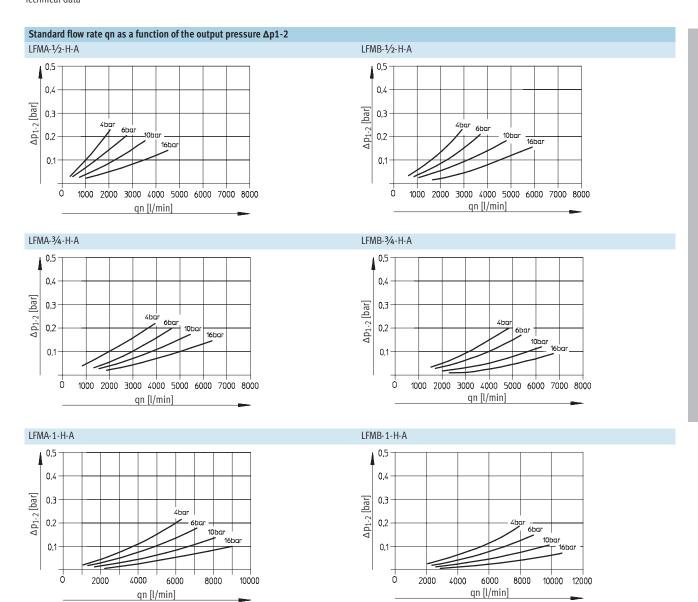
Fine	Fine and micro filters							
1	Housing/bowl	Die-cast zinc						
2	Pressure gauge sight glass	Polymethylmethacrylate						
3	Pressure gauge housing	Polyamide						
-	Seals	Nitrile rubber						

- Type discontinued Available up until 12/2008

Fine and micro filters, LFMB-H/LFMA-H, H series

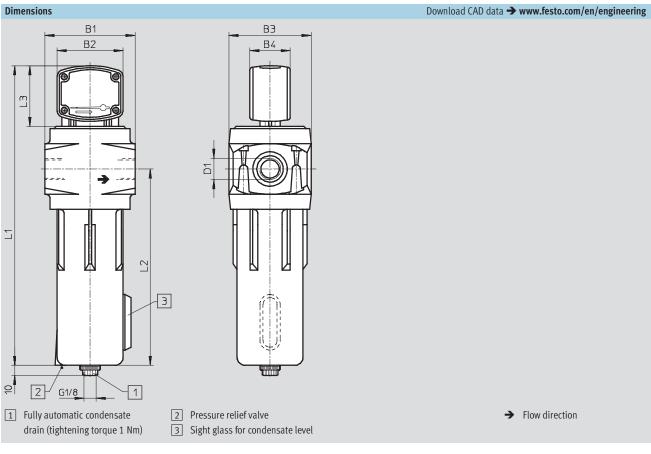
FESTO

Technical data



Fine and micro filters, LFMB-H/LFMA-H, H series

Technical data



Туре	B1	B2	В3	B4	D1	L1	L2	L3
LFMA-1/2-H-A LFMB-1/2-H-A	89		81		G¹⁄2	294	194	
LFMA-3/4-H-A LFMB-3/4-H-A	120	65	112	39	G3/4	366	251	60
LFMA-1-H-A LFMB-1-H-A	120		112		G1	466	351	

Note: This product conforms with the ISO 1179-1 standard and the ISO 228-1 standard.

Ordering data		
Connection	Grade of filtration 1 µm	Grade of filtration 0.01 µm
	Part No. Type	Part No. Type
G ¹ / ₂	162 818 LFMB-½-H-A	162 815 LFMA-½-H-A
G½ G¾	162 818 LFMB-½-H-A 162 819 LFMB-¾-H-A	 162 815 LFMA-½-H-A 162 816 LFMA-¾-H-A

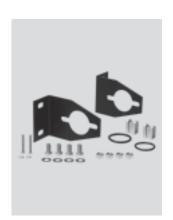
Individual units Filter

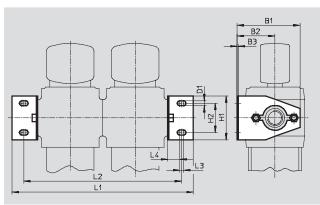
4.3

Type discontinued Available up until 12/2008

Fine and micro filters, H series Accessories

Mounting bracket LFMM



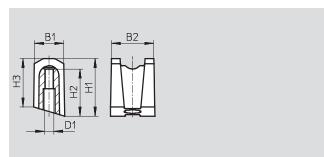


Ordering data												
Connection	B1	B2	В3	D1	H1	H2	L1	L2	L3	L4	Part No.	Туре
G1/2	86	52	1.6	7	60	40	159	127	5	16.5	162 830	LFMM-1/2-H
G3/4, G1	116	68	2	9	80	60	200	157	5	16	162 831	LFMM-3/4-1-H

Connection piece for filter LFMV

for connecting two filters






Ordering data								
Connection	B1	B2	D1	H1	H2	Н3	Part No.	Туре
G ¹ / ₂	9.75	14	M3x0.5	19	15.5	16	162 832	LFMV-1/2-H
G3/4, G1	12.5	20	M4	29	26	25.5	162 833	LFMV-3/4-1-H

Filter cartridge LFMBP/LFMAP





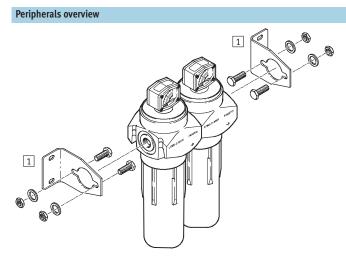
Ordering data				
Connection	D1	D2	L1	Part No. Type
	Ø	Ø		
For fine filter				
G1/4	35	6.75	74	185 689 LFMBP-1/4-H
G ¹ / ₂	48	21.7	126	162 827 LFMBP-1/2-H
G3/4	72	33	168.8	162 828 LFMBP- ³ / ₄ -H
G1	72	33	268.8	162 829 LFMBP-1-H
For micro filter				
G1/4	35	6.75	74	185 688 LFMAP-1/4-H
G1/2	48	21.7	126	162 824 LFMAP-1/2-H
G3/4	72	33	168.8	162 825 LFMAP-3/4-H
G1	72	33	268.8	162 826 LFMAP-1-H

Individual units Filter

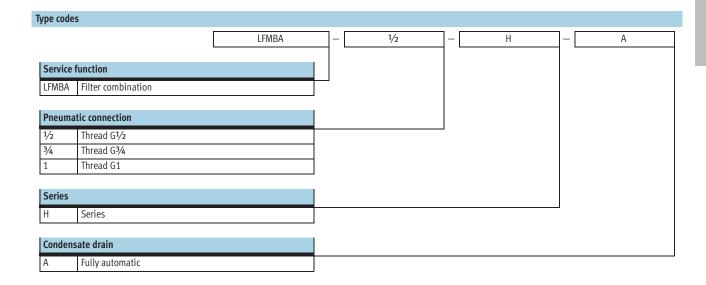
- Type discontinued Available up until 12/2008

Filter combinations LFMBA-H, H series Peripherals overview





M	ounting attachments and accessories	Brief description	→ Page
1	Mounting bracket (2 pcs.)	The filter combination is attached to the wall by means of the	3 / 4.3-11
	LFMM	mounting brackets LFMM	



- Type discontinued Available up until 12/2008

Filter combinations LFMBA-H, H series

Technical data

FESTO

Function



Flow rate 800 ... 2,600 l/min

Temperature range -10 ... +60 °C

Input pressure 0 ... 16 bar

www.festo.com/en/ Spare_parts_service

Various industries require fine or micro-filtered air: chemicals, pharmaceuticals, process technology, food industry, etc. Festo fine and micro filters clean compressed air almost completely of any remaining minute water and oil droplets, together with any dirt particles.



- Available as pre-assembled filter combination
- Very high flow rates
- All filter units with automatic condensate drain and differential pressure gauge for displaying filter pollution
- Fine and micro-filters fulfil stringent air quality requirements in accordance with ISO 8573-1
- Easy to replace filter components
- Resistant to mineral and synthetic lubricants

General technical data								
Туре		Filter combination LFME	Filter combination LFMBA					
Pneumatic connection		G ¹ / ₂	G3/4	G1				
Design		Fibre filter						
Type of mounting		In-line installation						
		Via accessories						
Mounting position		Vertical ±5°						
Grade of filtration	[µm]	0.01						
Residual oil content	[mg/m ³]	≤0.01						
Filter efficiency	[%]	99.9999						
Input pressure	[bar]	0 16						
Air purity classes per ISO	8573-1							
Particulate		1						
Atomised oil		2						

 $\|\cdot\|$ Note: This product conforms with the ISO 1179-1 standard and the ISO 228-1 standard.

Standard nominal flow rate ¹⁾ qnN [l/min]									
Connection	G ¹ / ₂	G3/4	G1						
LFMBAH-A	800	1,400	2,600						

1) With 6 bar input pressure and $\Delta p = 0.07$ bar.

Ambient conditions								
Variant		G1/2	G1					
Ambient temperature	[°C]	-10 +60						
Corrosion resistance	CRC ¹⁾	2						

1) Corrosion resistance class 2 according to Festo standard 940 070 Components requiring moderate corrosion resistance. Externally visible parts with primarily decorative surface requirements which are in direct contact with a surrounding industrial atmosphere or media such as cooling or lubricating agents.

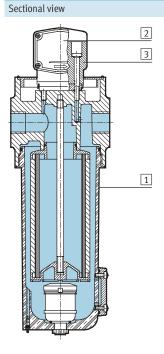
- Type discontinued Available up until 12/2008

Filter combinations LFMBA-H, H series

Technical data

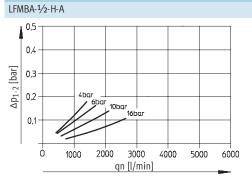
Weights [g]			
	G½	G ³ / ₄	G1
LFMBA	2,300	5,700	6,500

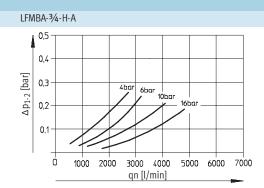
Materials



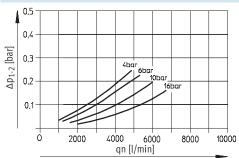
Fine	Fine and micro filters								
1	Housing/bowl	Die-cast zinc							
2	Pressure gauge sight glass	Polymethylmethacrylate							
3	Pressure gauge housing	Polyamide							
-	Seals	Nitrile rubber							

Standard flow rate qn as a function of the output pressure $\Delta p1\text{--}2$

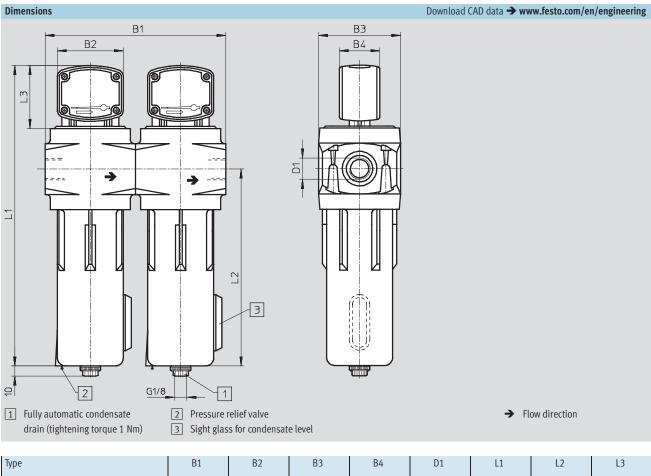




LFMBA-1-H-A



Technical data



Type	B1	B2	B3	B4	D1	L1	L2	L3
LFMBA-1/2-H-A	178		81		G ¹ / ₂	294	194	
LFMBA-3/4-H-A	240	65	112	39	G3/4	366	251	60
LFMBA-1-H-A	240		112		G1	466	351	

 $[\]cdot$ | \cdot | Note: This product conforms with the ISO 1179-1 standard and the ISO 228-1 standard.

Part No.	Туре
162 821	LFMBA-½-H-A
162 822	LFMBA-3/4-H-A
162 823	LFMBA-1-H-A
	162 821 162 822

Individual units Filter

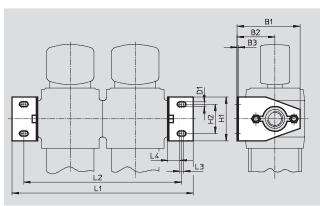
4.3

Type discontinued Available up until 12/2008

Fine and micro filters, H series Accessories

Mounting bracket LFMM



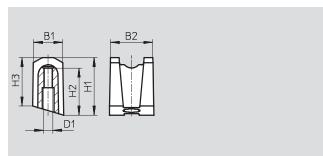


Ordering data	Ordering data											
Connection	B1	B2	В3	D1	H1	H2	L1	L2	L3	L4	Part No.	Туре
G1/2	86	52	1.6	7	60	40	248	216	5	16.5	162 830	LFMM-1/2-H
G3/4, G1	116	68	2	9	80	60	320	277	5	16	162 831	LFMM-3/4-1-H

Connection piece for filter LFMV

for connecting two filters






Ordering data								
Connection	B1	B2	D1	H1	H2	Н3	Part No.	Туре
G½	9.75	14	M3x0.5	19	15.5	16	162 832	LFMV-1/2-H
G3/4, G1	12.5	20	M4	29	26	25.5	162 833	LFMV-3/4-1-H

Filter cartridge LFMBP/LFMAP





Ordering data				
Connection	D1	D2	L1	Part No. Type
	Ø	Ø		
For fine filter				
G1/4	35	6.75	74	185 689 LFMBP-1/4-H
G ¹ / ₂	48	21.7	126	162 827 LFMBP-1/2-H
G3/4	72	33	168.8	162 828 LFMBP- ³ / ₄ -H
G1	72	33	268.8	162 829 LFMBP-1-H
For micro filter				
G1/4	35	6.75	74	185 688 LFMAP-1/4-H
G1/2	48	21.7	126	162 824 LFMAP-1/2-H
G3/4	72	33	168.8	162 825 LFMAP-3/4-H
G1	72	33	268.8	162 826 LFMAP-1-H

Filter silencers LFU

Technical data

Function



Flow rate 4,000 ... 12,500 l/min

Temperature range −10 ... +100 °C

Input pressure 0 ... 16 bar

All exhaust air from pneumatic control systems is cleaned by the filter silencer.

Exhaust air is discharged into the atmosphere via a fine filter cartridge (degree of filtration: >99.99%). At the same time, exhaust noise is greatly reduced. Condensate is collected in the lower plastic bowl and can be discharged via the condensate drain.



- Exhaust air is up to 99.99% free of oil and other contaminants.
- Condensate drain, manual rotary.
- The silencer reduces exhaust noise regardless of frequency.

General technical data								
Size		G1/4	G3//8	G½	G1			
Pneumatic connection		G1/4	G3/8	G ¹ / ₂	G1			
Mounting position		Vertical ±5°	/ertical ±5°					
Flow rate ¹⁾	[l/min]	≥4,000	≥4,700	≤6,000	≤12,500			
Input pressure	[bar]	016						
Noise reduction ¹⁾	Reduction of 40 db(A)			>40 db(A)				

- 1) At 6 bar with respect to atmosphere.

 || Note: This product conforms with the ISO 1179-1 standard and the ISO 228-1 standard.

Ambient conditions					
Ambient temperature	[°C]	-10 +60	0 +100		
Corrosion resistance	CRC ¹⁾	2			

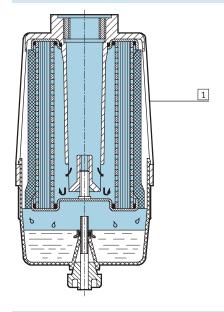
1) Corrosion resistance class 2 according to Festo standard 940 070 Components requiring moderate corrosion resistance. Externally visible parts with primarily decorative surface requirements which are in direct contact with a surrounding industrial atmosphere or media such as cooling or lubricating agents.

Weights [g]				
Size	G1/4	G3/8	G ¹ / ₂	G1
Filter silencer	190	190	570	1,010

Technical data

Materials

Sectional view

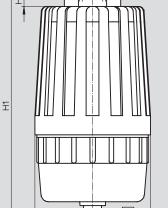


Filter silencer	
1 Housing	Polypropylen
Note on material	Free of copper and PTFE

Download CAD data → www.festo.com/en/engineering

Dimensions and ordering data

=€1



1 Condensate drain, manual rotary

Connection	D1	D2	H1	H2	=©1	Part No.	Туре
G1/4	G1/4	77	131	7	26	539 132	LFU-1/4 • New
G3/8	G3/8	77	131	7	26	539 133	LFU-3/8 New
G ¹ / ₂	G½	90	180	12	41	10 494	LFU-1/2
G1	G1	100	252	15	50	10 495	LFU-1

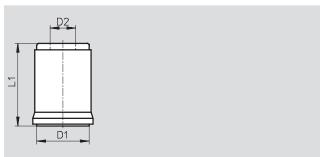
 $^{\|\}cdot\|$ Note: This product conforms with the ISO 1179-1 standard and the ISO 228-1 standard.

Accessories

Filter cartridge LFPU

Note on material: Free of copper and PTFE





Dimensions and ordering data						
For connection	D1	D2	L1	Part No.	Туре	
	Ø	Ø				
G1/4,3/8	60	28	69	539134	LFPU-1/4-3/8 - New	
G ¹ / ₂	70	34.8	110	10 496	LFPU-1/2	
G1	82	42.8	180	10 497	LFPU-1	