
Adsorption dryers PDAD

FESTO



Adsorption dryers PDAD

Key features



Description

Cold-regenerating adsorption dryer with defined pressure dew point and high flow rate for decentralised compressed air drying The utilisation of adsorption dryers is always required when pressure dew

points of less than -20 °C need to be

Areas of application

- Sensors
- · Semiconductor manufacturing
- · Manufacture of foils and packaging
- Transportation of powder
- · Dental technology
- Painting systems
- · Food industry
- Pharmaceuticals

Features/Advantages/Benefits

- The solution for dry and clean compressed air
- Greater service life of pneumatic components
- Pressure dew point -40 °C or -70 °C (with reduced flow rate)
- Additional filtering of oil and particulate
- Produced for decentralised compressed air drying
- High flow rate performance up to 2,400 l/min
- Selectable voltage for electrical connection
- Low purge air consumption and noise levels
- Complies with air purity class at the output up to 2:1:2 in accordance with ISO 8573-1:2010 at a pressure dew point of -70 °C

Lower costs

achieved reliably.

Controlled, decentralised drying directly at the consuming device is advantageous because only the actually required amount of dry air is prepared. This reduces energy costs, and prevents corrosion, thus extending the service life of components.

Reduced maintenance costs

Complete cartridges containing drying agent allow fast and easy replacement of the drying agent. Pre-filled cartridges guarantee fast and clean cartridge replacement. Maintenance costs are reduced because the integrated secondary filter (grade of filtration 1 μ m) in every cartridge retains the abraded particles of the drying agent.

Flexible installation

Space-optimised and flexible mounting thanks to the integrated secondary filter.

User-friendly

A clear operating display shows drying cycles and service functions.

Function

The air stream is passed through the supplied prefilter, a micro filter with grade of filtration 0.01 µm. It protects the drying agents from contaminating dirt and oil particles (oil significantly reduces the service life of the drying agent). The adsorption dryer consists of two cartridges (four in the case of the PDAD-100) filled with drying agent. Moist compressed air flows

through the two cartridges alternately, and the water from the air accumulates on the surface of the drying agent. After a predetermined period of time, the flow of air is switched to the other cartridge and a portion of the dried air (purge air) is used to regenerate the drying agent in the first cartridge. The purge air escapes into the atmosphere.

Notes

The drying agent has a service life of approx. 12,000 operating hours.

The average purge air requirement under nominal conditions
(7 bar/25 °C) is approx. 17%. If the dryer is used under different operating conditions, the input air/purge air ratio may change as the purge air

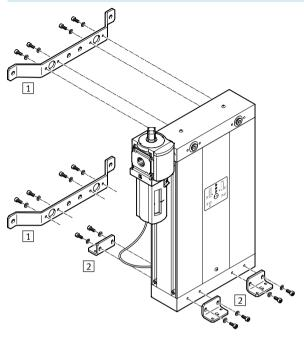
consumption is only dependent on the input air and not on the used output flow rate.

The volume of purge air must therefore be adapted to different supply pressures by replacing the air blast nozzle (air nozzle set with 3 air blast nozzles ADNA \rightarrow 9).

Adsorption dryers PDAD Peripherals overview and type codes

FESTO

Peripherals overview



Mou	nting attachments and accessories	
		→ Page/Internet
1	Wall mounting kit	8
	ABMW	
2	Foot mounting	8
	ABMF	
-	Service kit	9
	PDAD-SP	
-	Air nozzle	9
	ADNA	

Type codes PDAD G3/8 22 **Basic function** PDAD Adsorption dryer Output flow rate under nominal conditions (supply pressure 7 bar, pressure $\,$ dew point -40 °C, temperate of medium at input 25 °C) 09 87 l/min 13 126 l/min 22 212 l/min 51 506 l/min 73 729 l/min 100 994 l/min Pneumatic connection PDAD-09/13/22/51 G3/8 Thread G3/8

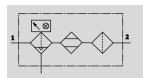
Thread G1/2

PDAD-73/100 G1/2

Adsorption dryers PDAD Technical data



Function



- N - Flow rate 40 ... 2,400 l/min

Temperature range +2 ... +50 °C

Supply pressure 4 ... 16 bar

Pressure dew point -40 °C or -70 °C



General technical data											
Туре		PDAD-09	PDAD-13	PDAD-22	PDAD-51	PDAD-73	PDAD-100				
Pneumatic connection 1,	2	G ³ / ₈	G3/8								
Design		Cold regenerating	ng adsorption dryer			•					
Type of mounting		With accessorie	S								
Mounting position		Upright									
		Horizontal									
Pressure dew point	[°C]	-40									
		-70 (with reduced flow rate)									
Air purity class at the out	put	Compressed air	in accordance with	ISO 8573-1:2010 [2	:2:2] (at a pressure d	ew point of -40 °C)					
		Compressed air	in accordance with	ISO 8573-1:2010 [2	:1:2] (at a pressure d	ew point of -70 °C)					
		<u> </u>									
Electrical data											
Electrical connection		2 connections (12 24 V DC or 11	0 240 V AC) for po	wer supply sockets						
Power consumption	DC	Approx. 9.6 W (24 V/0.4 A typ.)								
	AC	Approx. 16 VA (230 V/0.07 A typ.)								
Protection class		IP65 (to DIN 40	050)								

Operating and environmental	conditions						
Туре		PDAD-09	PDAD-13	PDAD-22	PDAD-51	PDAD-73	PDAD-100
Supply pressure	[bar]	4 16					
Operating medium		Compressed air in a	ccordance with ISO	3573-1:2010 [6:4:4]			
Note on operating/pilot mediur	m	Operation with lubri	icated medium not p	ossible			
Ambient temperature	[°C]	+5 +50					
Temperature of medium	[°C]	+2 +50					
Storage temperature	[°C]	-20 +60					
Corrosion resistance class CRC	1)	2					
CE mark (see declaration of cor	nformity)	In accordance with E	EU EMC directive				
		In accordance with E	U Low Voltage Direc	tive			
		In accordance with E	EU Pressure Equipme	nt Directive			

Components with medium corrosion exposure. Externally visible components with significant decorative function in direct contact with normal industrial atmosphere or media such as coolants and lubricants.

Weights [g]						
Туре	PDAD-09	PDAD-13	PDAD-22	PDAD-51	PDAD-73	PDAD-100
Adsorption dryer	13,000	14,000	16,500	24,000	31,000	47,000

Materials	
Housing	Wrought aluminium alloy
Note on materials	RoHS-compliant

Adsorption dryers PDAD



Technical data



Note

Please do not use the average consumption values (flow rate) as your guide when setting up the dryer, instead use

- a) the inlet pressure of the dryer,
- b) the peak value for the flow rate and
- c) the maximum permissible supply temperature.

The adsorption dryers are designed for continuous operation.
Intensely pulsed or intermittent operation leads to the premature aging of and/or damage to the drying agent and thus to the failure of the dryer. If the adsorption dryer PDAD is nonetheless to be used in pulsed or intermittent mode the use of buffer

reservoirs, through which the compressed air flows, is recommended for smoothing the pressure peaks. Depending on the application these can be mounted upstream and/or downstream of the dryer. The volume of a reservoir should be approx. 50% of the flow rate for one minute.



On delivery the adsorption dryer PDAD is configured with an air nozzle for a supply pressure of 7 ... 9 bar.

If a different supply pressure is used, the air nozzle must be replaced. The set containing the other air nozzles must be ordered separately \rightarrow 9.

q _n	Supply p	ressure p [bar]										
	4	5	6	7	8	9	10	11	12	13	14	15	16
PDAD-09													
Inlet	73.6	88.3	103.1	117.8	132.5	147.2	162.0	176.7	191.4	206.1	220.9	235.6	250.3
	Air nozzl	e no. 9		Air nozzle no. 7			Air nozzle	no. 6		Air nozzle	e no. 5	-	
Purge air	33.0	30.0	34.0	31.0	36.0	40.0	31.0	34.0	37.0	30.0	32.0	34.0	36.0
Outlet	40.6	58.3	69.1	86.8	96.5	107.2	131.0	142.7	154.4	176.1	188.9	201.6	214.3
PDAD-13													
Inlet	109.6	132.5	153.7	176.7	197.9	220.9	242.1	265.1	286.3	309.2	330.4	353.4	374.6
	Air nozzl	e no. 10	-	Air nozzle	e no. 8		Air nozzle	e no. 7	1	Air nozzle	e no. 6		
Purge air	42.0	52.0	61.0	51.0	54.0	68.0	45.0	49.0	54.0	62.0	67.0	71.0	76.0
Outlet	67.6	80.5	92.7	125.7	143.9	152.9	197.1	216.1	232.3	247.2	263.4	282.4	298.6
PDAD-22													
Inlet	186.2	225.3	261.3	300.4	336.4	375.5	411.5	450.6	486.6	525.7	561.7	600.8	636.8
	Air nozzl		201.5	Air nozzle		3, 3.3	Air nozzle		10010	Air nozzle		000.0	0,000
Purge air	76.0	89.0	106.0	88.0	97.0	107.0	86.0	96.0	106.0	89.0	96.0	103.0	111.0
Outlet	110.2	136.3	155.3	212.4	239.4	268.5	325.5	354.6	380.6	436.7	465.7	497.8	525.8
PDAD-51													
Inlet	416.3	503.6	584.2	671.5	752.0	839.3	919.9	1,007.2	1,087.8	1,175.1	1,255.6	1,342.9	1,423.5
	Air nozzl	e no. 23		Air nozzle	e no. 17		Air nozzle no. 14			Air nozzle no. 12			
Purge air	166.0	204.0	230.0	165.5	194.5	216.0	165.0	182.5	198.5	160.5	176.0	182.5	201.5
Outlet	250.3	299.6	354.2	506.0	557.5	623.3	754.9	824.7	889.3	1,014.6	1,079.6	1,160.4	1,222.0
PDAD-73													
Inlet	613.5	742.1	860.9	989.5	1,108.3	1,236.9	1,355.7	1,484.3	1,603.0	1,731.7	1,850.4	1,979.1	2,097.8
	Air nozzl	e no. 29	-	Air nozzle	e no. 24	1	Air nozzle	no. 17	1	Air nozzle	e no. 15		.1
Purge air	233.0	270.0	311.0	261.0	302.0	339.0	248.0	272.0	295.0	243.0	261.0	282.0	301.0
Outlet	380.5	472.1	549.9	728.5	806.3	897.9	1,107.7	1,212.3	1,308.0	1,488.7	1,589.4	1,697.1	1,796.8
PDAD-100													
Inlet	821.7	993.9	1,153.0	1,325.3	1,484.3	1,656.6	1,815.6	1,987.9	2,146.9	2,319.2	2,478.2	2,650.5	2,809.6
	Air nozzl	e no. 23	1	Air nozzle	e no. 17		Air nozzle	no. 14	1	Air nozzle	e no. 12	1	
Purge air	332.0	408.0	460.0	331.0	389.0	432.0	330.0	365.0	397.0	321.0	352.0	365.0	403.0
Outlet	489.7	585.9	693.0	994.3	1,095.3	1,224.6	1,485.6	1,622.9	1,749.9	1,998.2	2,126.2	2,285.5	2,406.6

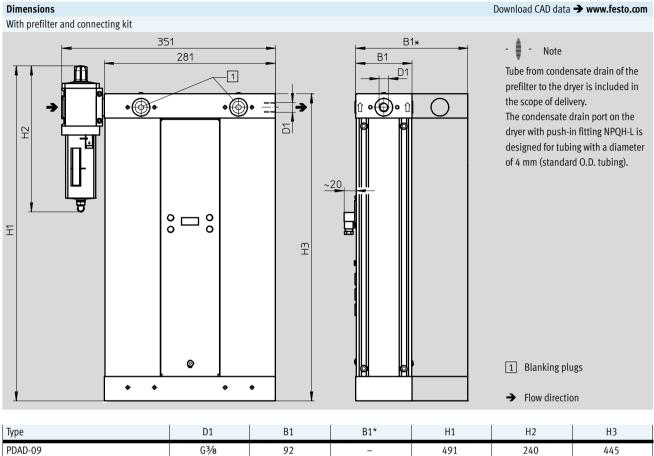
Adsorption dryers PDAD Technical data



q _n	Supply p	ressure [ba	ar]										
	4	5	6	7	8	9	10	11	12	13	14	15	16
PDAD-09	•	·	·		•	·			•				
Inlet	51.5	61.8	72.1	82.5	92.8	103.1	113.4	123.7	134.0	144.3	154.6	164.9	175.2
	Air nozz	le no. 9		Air nozz	le no. 7	*	Air nozzl	e no. 6		Air nozzle	e no. 5		
Purge air	33.0	30.0	34.0	31.0	36.0	40.0	31.0	34.0	37.0	30.0	32.0	34.0	36.0
Outlet	18.5	31.8	38.1	51.5	56.8	63.1	82.4	89.7	97.0	114.3	122.6	130.9	139.2
PDAD-13													
Inlet	77.3	92.8	108.2	123.7	139.2	154.6	170.1	185.5	201.0	216.5	231.9	247.4	262.8
intet		le no. 10	100.2	Air nozz		134.0	Air nozzl		201.0	Air nozzle		247.4	202.0
Purge air	42.0	52.0	61.0	51.0	54.0	68.0	45.0	49.0	54.0	62.0	67.0	71.0	76.0
Outlet	35.3	40.8	47.2	72.7	85.2	86.6	125.1	136.5	147.0	154.5	164.9	176.4	186.8
Outlet	73.5	40.0	47.2	12.1	03.2	80.0	123.1	150.5	147.0	134.3	104.9	170.4	100.0
PDAD-22													
Inlet	131.4	157.7	184.0	210.3	236.6	262.8	289.1	315.4	341.7	368.0	394.3	420.6	446.8
	Air nozz	le no. 14		Air nozz	le no. 12	*	Air nozzl	e no. 10		Air nozzle	e no. 9		
Purge air	76.0	89.0	106.0	88.0	97.0	107.0	86.0	96.0	106.0	89.0	96.0	103.0	111.0
Outlet	55.4	68.7	78.0	122.3	139.6	155.8	203.1	219.4	235.7	279.0	298.3	317.6	335.8
PDAD-51													
Inlet	293.8	352.5	411.3	470.0	528.8	587.5	646.3	705.0	763.8	822.5	881.3	940.1	998.8
inict		le no. 23	411.7		le no. 17	307.5	Air nozzl		703.0	Air nozzle		740.1	770.0
Purge air	166.0	204.0	230.0	165.5	194.5	216.0	165.0	182.5	198.5	160.5	176.0	182.5	201.5
Outlet	127.8	148.5	181.3	304.5	334.3	371.5	481.3	522.5	565.3	662.0	705.3	757.6	797.3
Outlet	127.0	140.5	101.5	504.5	334.3	371.3	401.5	322.3	303.5	002.0	703.5	737.0	171.5
PDAD-73													
Inlet	432.9	519.5	606.1	692.7	779.3	865.8	952.4	1,039.0	1,125.6	1,212.2	1,298.8	1,385.3	1,471.9
	Air nozz	le no. 29		Air nozz	le no. 24		Air nozzl	e no. 17		Air nozzle	e no. 15		
Purge air	233.0	270.0	311.0	261.0	302.0	339.0	248.0	272.0	295.0	243.0	261.0	282.0	301.0
Outlet	199.9	249.5	295.1	431.7	477.3	526.8	704.4	767.0	830.6	969.2	1,037.8	1,103.3	1,170.9
PDAD-100													
Inlet	579.8	695.8	811.7	927.7	1,043.6	1,159.6	1,275.6	1,391.5	1,507.5	1,623.4	1,739.4	1,855.4	1,971.3
met		le no. 23	011./		le no. 17	1,137.0			1,507.5			1,000.4	1,7/1.7
Purge air	332.0	408.0	460.0	331.0	389.0	432.0	Air nozzle no. 14 Air nozzle no. 12 432.0 330.0 365.0 397.0 321.0 352.0 365.0				365.0	403.0	
Outlet	247.8	287.8	351.7	596.7	654.6	727.6	945.6	1,026.5	1,110.5	1,302.4	1,387.4	1,490.4	1,568.3

Adsorption dryers PDAD Technical data

FESTO



Туре	D1	B1	B1*	H1	H2	H3
PDAD-09	G3/8	92	-	491	240	445
PDAD-13	G3/8	92	-	550	240	504
PDAD-22	G3/8	92	-	681	240	635
PDAD-51	G3/8	92	-	1,111	240	1,065
PDAD-73	G1/2	92	-	1,506	360	1,460
PDAD-100	G ¹ / ₂	_	184	1,111	360	1,065

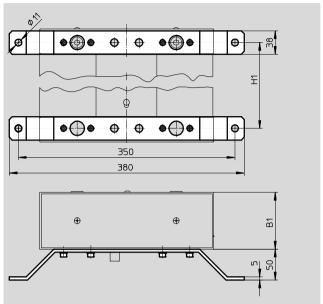
Ordering data			
With prefilter, cor	nnecting kit, power sup	ply socket	
Pneumatic	Outlet flow rate	Part No.	Туре
connection	under nominal		
	conditions ¹⁾		
	[l/min]		
G3/8	0.7	FF2470	22.2.2.2.2.2.2.2.2.2.2.2.2.2.2.2.2.2.2.2
0 / 0	87	552170	PDAD-09-G3/8
070	126	552170	PDAD-09-G3/8 PDAD-13-G3/8
070			
0,0	126	552171	PDAD-13-G ³ / ₈
G ¹ / ₂	126 212	552171 552172	PDAD-13-G3/8 PDAD-22-G3/8

¹⁾ Supply pressure 7 bar, pressure dew point –40 °C, temperature of mediums at inlet 25 °C

FESTO

Wall mounting kit ABMW



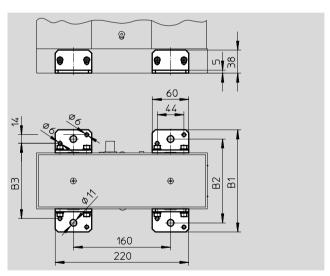


Dimensi	Dimensions and ordering data													
PDAI	D-09	PDAI	D-13	PDAI	D-22	PDA	D-51	PDA	D-73	PDAD	-100	CRC ¹⁾	Part No.	Туре
B1	H1	B1	H1	B1	H1	B1	H1	B1	H1	B1	H1			
92	401	92	460	92	591	92	1,021	92	1,416	184	1,021	2	553756	ABMW-PDAD

CRC2: Corrosion resistance class to Festo standard 940 070
Components with medium corrosion exposure. Externally visible components with significant decorative function in direct contact with normal industrial atmosphere or media such as coolants and lubricants.

Foot mounting ABMF





Dimensions and	Dimensions and ordering data								
PD/	AD-09/13/22/51/	73		PDAD-100		CRC ¹⁾	Part No.	Туре	
B1	B2	В3	B1	B2	В3				
168	138	124	260	230	216	2	553755	ABMF-PDAD	

¹⁾ CRC2: Corrosion resistance class to Festo standard 940 070 Components with medium corrosion exposure. Externally visible components with significant decorative function in direct contact with normal industrial atmosphere or media such as coolants and lubricants.

Adsorption dryers PDAD Accessories

FESTO

Service kit PDAD-SP

with 2 drying agent cartridges (4 drying agent cartridges in service kit PDAD-100-SP-...), sealing rings, plastic discs and a reset disc



Operating and environmen	perating and environmental conditions										
Operating pressure	[bar]	416									
Operating medium		Compressed air in accordance with ISO 8573-1:2010 [1:4:1]									
Note on operating/		Operation with lubricated medium not possible									
pilot medium											
Ambient temperature	[°C]	+5 +50									
Temperature of medium	[°C]	+2 +50									

Ordering data	
For type	Part No. Type
PDAD-09	553749 PDAD-09-SP-12000
PDAD-13	553750 PDAD-13-SP-12000
PDAD-22	553751 PDAD-22-SP-12000
PDAD-51	553752 PDAD-51-SP-12000
PDAD-73	553753 PDAD-73-SP-12000
PDAD-100	553754 PDAD-100-SP-12000

Air nozzle ADNA

Set comprising 3 air nozzles for PDAD-09 ... PDAD-73 and 6 air nozzles for PDAD-100 for adjusting the purge air at a supply pressure < 7 bar or > 9 bar



Ordering data							
For type	Air nozzle for supply	Air nozzle for supply pressure p			Туре		
	4 6 bar	10 12 bar	13 16 bar				
PDAD-09	No. 9	No. 6	No. 5	553763	ADNA-PDAD-09		
PDAD-13	No. 10	No. 7	No. 6	553764	ADNA-PDAD-13		
PDAD-22	No. 14	No. 10	No. 9	553765	ADNA-PDAD-22		
PDAD-51	No. 23	No. 14	No. 12	553766	ADNA-PDAD-51		
PDAD-73	No. 29	No. 17	No. 15	553767	ADNA-PDAD-73		
PDAD-100	No. 23 (2x)	No. 14 (2x)	No. 12 (2x)	553768	ADNA-PDAD-100		

Adsorption dryers PDAD Accessories

FESTO

Micro-filter cartridge MS6-LFM-A For prefilter

Grade of filtration: 0.01 μm



Ordering data		
For type	Part No.	Туре
PDAD-09/13/22/51	532909	MS6-LFM-A
PDAD-73/100	552093	MS6-LFM-A-HF