
Accessories, D series

FESTO



FESTO

Mounting bracket HFOE-D

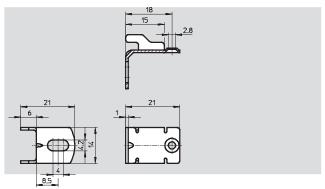
Micro size

· For wall mounting

Material:

Galvanised steel





| Ordering data | | |
|---------------|----------|--------------|
| Size | Part No. | Туре |
| Micro | 526317 | HFOE-D-MICRO |

Mounting bracket HFOE-D

Mini/Midi/Maxi size

• For wall mounting

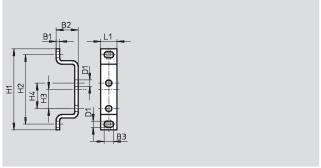
Material:

Galvanised steel

Note on material:

Free of copper and PTFE





| Dimensions and o | Dimensions and ordering data | | | | | | | | | | | | |
|------------------|------------------------------|----|-----|-----|----|----|------|----|----|-------------------|----------|------------------|--|
| Size | B1 | B2 | В3 | D1 | H1 | H2 | Н3 | H4 | L1 | CRC ¹⁾ | Part No. | Туре | |
| Mini | 2 | 19 | 7.3 | 4.3 | 43 | 35 | 5.5 | 11 | 12 | 2 | 159638 | HFOE-D-MINI | |
| Midi/Maxi | 3 | 19 | 8.3 | 5.3 | 70 | 60 | 16.5 | 22 | 14 | 2 | 159593 | HFOE-D-MIDI/MAXI | |

1) Corrosion resistance class 2 as per Festo standard 940 070 Components subject to moderate corrosion stress. Externally visible parts with primarily decorative surface requirements which are in direct contact with a normal industrial environment or media such as coolants or lubricating agents.

Mouning bracket set HRBS-DB

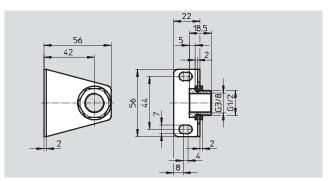
• For wall mounting

Material

Hollow bolt, bracket: Galvanised steel Sealing ring: Polyvinyl chloride

Note on material: Free of copper and PTFE





| Dimensions and ordering data | | | | | | | | | | |
|------------------------------|----------------------|-------------------|--------|----------|--------------|--|--|--|--|--|
| Size | Pneumatic connection | CRC ¹⁾ | Weight | Part No. | Туре | | | | | |
| | | | [g] | | | | | | | |
| Mini | G3/8 | 2 | 150 | 540791 | HRBS-DB-MINI | | | | | |

¹⁾ Corrosion resistance class 2 as per Festo standard 940 070 Components subject to moderate corrosion stress. Externally visible parts with primarily decorative surface requirements which are in direct contact with a normal industrial environment or media such as coolants or lubricating agents.

Accessories, D series Mounting attachments **FESTO**

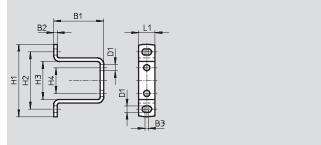
Mounting bracket HRB-D

- For wall mounting
- For pressure regulators LRB/LRBS

Material:

Galvanised steel





| Dimensions and o | imensions and ordering data | | | | | | | | | | | | | |
|------------------|-----------------------------|-----|----|-----|------|----|------|----|----|----------|------------|--|--|--|
| Size | B1 | B2 | В3 | D1 | H1 | H2 | Н3 | H4 | L1 | Part No. | Туре | | | |
| | | | | Ø | | | | | | | | | | |
| Mini | 38.8 | 2.5 | 3 | 4.3 | 47.3 | 35 | 20 | 11 | 12 | 525029 | HRB-D-MINI | | | |
| Midi | 42.7 | 3 | 3 | 5.3 | 62 | 49 | 32.5 | 22 | 14 | 525030 | HRB-D-MIDI | | | |

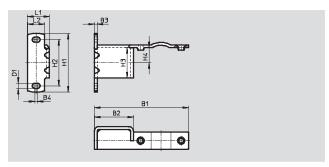
Mounting bracket HRBK-D

- For wall mounting
- For pressure regulators LRB/LRBS

Material:

Galvanised steel





| Dimensions and o | Dimensions and ordering data | | | | | | | | | | | | |
|------------------|------------------------------|------|-----|----|---------|------|----|----|----|------|----|----------|-------------|
| Size | B1 | B2 | В3 | B4 | D1 ∅ | H1 | H2 | Н3 | H4 | L1 | L2 | Part No. | Туре |
| Mini | 80.5 | 37.5 | 2.5 | 3 | 4.3 | 47.3 | 35 | 20 | 10 | 18.5 | 14 | 525031 | HRBK-D-MINI |
| Midi | 99.8 | 41.3 | 3 | 3 | 5.3 | 62.3 | 49 | 32 | 16 | 24 | 18 | 525032 | HRBK-D-MIDI |

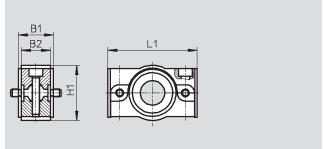
Connecting kit HRBC-D

• For pressure regulators LRB/LRBS

Material:

Die-cast zinc





| Dimensions and o | limensions and ordering data | | | | | | | | | | | |
|------------------|------------------------------|------|----|------|---------------|----------|-------------|--|--|--|--|--|
| Size | B1 | B2 | H1 | L1 | Weight [g] | Part No. | Туре | | | | | |
| Mini | 17.4 | 14.8 | 20 | 43 | 65 | 529022 | HRBC-D-MINI | | | | | |
| Midi | 23 | 18.6 | 36 | 58.5 | 188 | 529023 | HRBC-D-MIDI | | | | | |

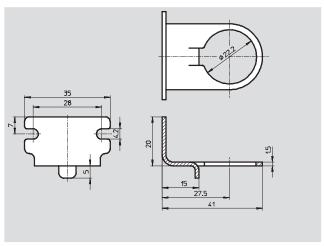
Mounting bracket HRS-D

• For wall mounting of an individual unit

Material:

Galvanised steel





| Ordering data | | |
|---------------|----------|-------------|
| Size | Part No. | Туре |
| Micro | 526316 | HRS-D-MICRO |

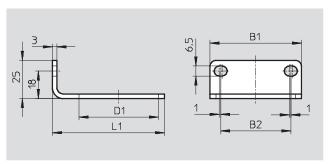
Mounting bracket HR-D

• For wall mounting of an individual unit

Material:

Galvanised steel





| Dimension | ns and o | rdering data | | | | | | |
|-----------|----------|--------------|----|----|------|-------------------|----------|--------------|
| Size | | B1 | B2 | D1 | L1 | CRC ¹⁾ | Part No. | Туре |
| | | | | Ø | | | | |
| Mini | | 42 | 28 | 36 | 57.5 | 2 | 164936 | HR-D-MINI |
| Midi | | 60 | 46 | 52 | 73.5 | 2 | 162804 | HR-D-MIDI |
| Maxi | | 64 | 51 | 36 | 82 | 2 | 162805 | HR-D-MAXI |
| | DI | 64 | 51 | 52 | 82 | 2 | 193802 | HR-D-DI-MAXI |

¹⁾ Corrosion resistance class 2 as per Festo standard 940 070 Components subject to moderate corrosion stress. Externally visible parts with primarily decorative surface requirements which are in direct contact with a normal industrial environment or media such as coolants or lubricating agents.

Accessories, D series Mounting attachments

FESTO

Hex nut HMR-D

• For filter regulators LFR and pressure regulators LR

Material:

Wrought aluminium alloy



| Ordering data | | |
|---------------|----------|-----------------|
| Size | Part No. | Туре |
| Micro | 526816 | HMR-D-MICRO |
| Mini/Maxi | 530025 | HMR-D-MINI/MAXI |
| Midi | 530026 | HMR-D-MIDI |

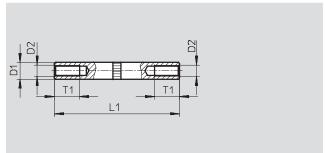
Threaded pin HSB-D

• For individual devices with connecting plates

Material:

High-alloy steel





| Dimensions and o | Dimensions and ordering data | | | | | | | | | | | |
|------------------|------------------------------|----|------|------------|----------|------------|--|--|--|--|--|--|
| Size | D1 Ø | D2 | L1 | T1 min. | Part No. | Туре | | | | | | |
| Mini | 6.5 | M4 | 39.7 | 10 | 531057 | HSB-D-MINI | | | | | | |
| Midi | 7.5 | M5 | 54.7 | 11 | 531058 | HSB-D-MIDI | | | | | | |

Threaded pin FRB-D

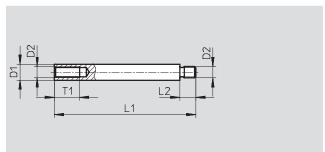
• For service unit combinations

Material:

High-alloy steel

Note on material Mini/Midi/Maxi: Free of copper and PTFE





| Dimensions and o | imensions and ordering data | | | | | | | | | | | | | | |
|------------------|-----------------------------|------|------|----|------|-------------------|----------|-------------|--|--|--|--|--|--|--|
| Size | D1 | D2 | L1 | L2 | T1 | CRC ¹⁾ | Part No. | Туре | | | | | | | |
| | Ø | | | | min. | | | | | | | | | | |
| Micro | 3.5 | M2.5 | 28.4 | 4 | 6 | - | 526817 | FRB-D-MICRO | | | | | | | |
| Mini | 6 | M4 | 45.8 | 6 | 10 | 2 | 159642 | FRB-D-MINI | | | | | | | |
| | _ | | (4.0 | _ | 1.1 | 2 | 150505 | EDD D MIDI | | | | | | | |
| Midi | 7 | M5 | 61.8 | / | 11 | 2 | 159595 | FRB-D-MIDI | | | | | | | |

Corrosion resistance class 2 as per Festo standard 940 070 Components subject to moderate corrosion stress. Externally visible parts with primarily decorative surface requirements which are in direct contact with a normal industrial environment or media such as coolants or lubricating agents.

Accessories, D series Mounting attachments

FESTO

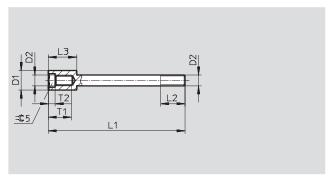
Threaded pin FRB-DB

• Substitute for socket head screws in the lubricator of the service unit FRC-DB for attachment of another service unit

Material: Steel

Note on material: Free of copper and PTFE





| Dimensions and ordering data | | | | | | | | | | | |
|------------------------------|-----|----|------|------|------|-----|-----|-------------------|----------|-------------|--|
| Size | D1 | D2 | L1 | L2 | L3 | T1 | T2 | CRC ¹⁾ | Part No. | Туре | |
| | Ø | | | min. | | | | | | | |
| Mini | 7.2 | M4 | 50.5 | 9 | 10.5 | 8.5 | 2.5 | 1 | 542187 | FRB-DB-MINI | |

1) Corrosion resistance class 1 as per Festo standard 940 070 Components requiring low corrosion resistance. Transport and storage protection. Parts that do not have primarily decorative surface requirements, e.g. in internal areas that are not visible or behind covers.

Nut assortment M4-DB

• For service unit combinations

Material: Galvanised steel

Note on material: Free of copper and PTFE



| Ordering data | | | |
|---------------|-------------------|----------|------------|
| Size | CRC ¹⁾ | Part No. | Туре |
| Mini | 1 | 542790 | M4-DB-MINI |

¹⁾ Corrosion resistance class 1 as per Festo standard 940 070 Components requiring low corrosion resistance. Transport and storage protection. Parts that do not have primarily decorative surface requirements, e.g. in internal areas that are not visible or behind covers.

Accessories, D series Connecting plates

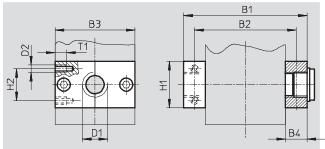
FESTO

Connecting plates LRBAS-D

• For pressure regulators LRB/LRBS

Material: Die-cast zinc





| Dimensions and ordering data | | | | | | | | | | | | |
|------------------------------|-------------------------------|----|----|----|----|-------------------------------|----|----|----|------|----------|------------------|
| Size | Connection | B1 | B2 | В3 | B4 | D1 | D2 | H1 | H2 | T1 | Part No. | Туре |
| | | | | | | | | | | max. | | |
| Mini | G1/4 | 64 | 52 | 40 | 12 | G1/4 | M4 | 20 | 11 | 7 | 525033 | LRBAS-1/4-D-MINI |
| | G3/8 | 70 | 52 | 40 | 15 | G3/8 | M4 | 23 | 11 | 7 | 525034 | LRBAS-3/8-D-MINI |
| Midi | G3/8 | 85 | 70 | 55 | 15 | G3/8 | M5 | 32 | 22 | 8 | 525035 | LRBAS-3/8-D-MIDI |
| | G ¹ / ₂ | 85 | 70 | 55 | 15 | G ¹ / ₂ | M5 | 32 | 22 | 8 | 525036 | LRBAS-1/2-D-MIDI |

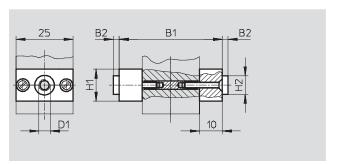
Note: This product conforms to ISO 1179-1 and to ISO 228-1

Connecting plate kit PBL-D

• For service units FRC, filter regulators LFR, filters LF, pressure regulators LR and lubricators LOE

Material: Wrought aluminium alloy





| Dimensions and ordering data | | | | | | | | | |
|------------------------------|------------|----|-----|------|----|----|----------|-----------------|--|
| Size | Connection | B1 | B2 | D1 | H1 | H2 | Part No. | Туре | |
| Micro | G1/8 | 45 | - | G1/8 | 14 | - | 526318 | PBL-1/8-D-MICRO | |
| | QS4 | 45 | 2.5 | QS4 | 14 | 8 | 526321 | PBL-QS4-D-MICRO | |
| | QS6 | 45 | 2.5 | QS6 | 14 | 10 | 526322 | PBL-QS6-D-MICRO | |

Accessories, D series Connecting plates

FESTO

Connecting plate kit PBL-DB

- For wall mounting
- For establishing a pneumatic connection G3/8

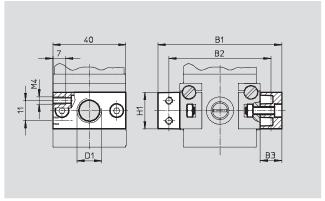
Material:

8

Connecting plate: Die-cast zinc Nut, screws: Galvanised steel Seals: Nitrile rubber

Note on material: Free of copper and PTFE





| Dimensions and ordering data | | | | | | | | | | |
|------------------------------|----|----|----|------|----|-------------------|----------|-----------------|--|--|
| Size | B1 | B2 | В3 | D1 | H1 | CRC ¹⁾ | Part No. | Туре | | |
| Mini | 68 | 56 | 12 | G1/8 | 20 | 1 | 542787 | PBL-1/8-DB-MINI | | |
| | 68 | 56 | 12 | G1/4 | 20 | | 542788 | PBL-1/4-DB-MINI | | |
| | 74 | 56 | 15 | G3/8 | 23 | | 542789 | PBL-3/8-DB-MINI | | |

¹⁾ Corrosion resistance class 1 as per Festo standard 940 070 Components requiring low corrosion resistance. Transport and storage protection. Parts that do not have primarily decorative surface requirements, e.g. in internal areas that are not visible or behind covers.

Accessories, D series Security components

FESTO

Regulator lock LRVS

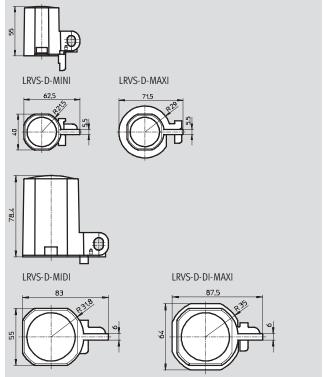
Locking device to prevent unauthorised alteration of the set pressure of pressure and filter regulators.

Material: Cap: Polyacetal Lock plate: Steel Knurled nut: Aluminium

Note on material: Free of copper and PTFE

Ambient temperature: −20 ... +60 °C





| Ordering d | lata | | | |
|------------|------|--------|----------|----------------|
| Size | | Weight | Part No. | Туре |
| | | [g] | | |
| Mini | | 40 | 193781 | LRVS-D-MINI |
| Midi | | 60 | 193782 | LRVS-D-MIDI |
| Maxi | | 56 | 193783 | LRVS-D-MAXI |
| | DI | 36 | 193784 | LRVS-D-DI-MAXI |

Padlock LRVS-D

Material: Housing: Brass

Ambient temperature: −20 ... +60 °C



| Ordering data | | | |
|----------------|--------|----------|--------|
| Size | Weight | Part No. | Туре |
| | [g] | | |
| Mini/Midi/Maxi | 120 | 193786 | LRVS-D |

Product Range and Company Overview

A Complete Suite of Automation Services

Our experienced engineers provide complete support at every stage of your development process, including: conceptualization, analysis, engineering, design, assembly, documentation, validation, and production.



Custom Automation Components Complete custom engineered solutions



Custom Control Cabinets Comprehensive engineering support and on-site services



Complete Systems Shipment, stocking and storage services

The Broadest Range of Automation Components

With a comprehensive line of more than 30,000 automation components, Festo is capable of solving the most complex automation requirements.



Electromechanical Electromechanical actuators, motors, controllers & drives



Pneumatics Pneumatic linear and rotary actuators, valves, and air supply



PLCs and I/O Devices PLC's, operator interfaces, sensors and I/O devices

Supporting Advanced Automation... As No One Else Can!

Festo is a leading global manufacturer of pneumatic and electromechanical systems, components and controls for industrial automation, with more than 12,000 employees in 56 national headquarters serving more than 180 countries. For more than 80 years, Festo has continuously elevated the state of manufacturing with innovations and optimized motion control solutions that deliver higher performing, more profitable automated manufacturing and processing equipment. Our dedication to the advancement of automation extends beyond technology to the education and development of current and future automation and robotics designers with simulation tools, teaching programs, and on-site services.

Quality Assurance, ISO 9001 and ISO 14001 Certifications

Festo Corporation is committed to supply all Festo products and services that will meet or exceed our customers' requirements in product quality, delivery, customer service and satisfaction.

To meet this commitment, we strive to ensure a consistent, integrated, and systematic approach to management that will meet or exceed the requirements of the ISO 9001 standard for Quality Management and the ISO 14001 standard for Environmental Management.



© Copyright 2008, Festo Corporation. While every effort is made to ensure that all dimensions and specifications are correct, Festo cannot guarantee that publications are completely free of any error, in particular typing or printing errors. Accordingly, Festo cannot be held responsible for the same. For Liability and Warranty conditions, refer to our "Terms and Conditions of Sale", available from your local Festo office. All rights reserved. No part of this publication may be reproduced, distributed, or transmitted in any form or by any means, electronic, mechanical, photocopying or otherwise, without the prior written permission of Festo. All technical data subject to change according to technical update.



Festo North America

Festo Regional Contact Center

5300 Explorer Drive Mississauga, Ontario L4W 5G4 Canada

USA Customers:

For ordering assistance,

Call: 1.800.99.FESTO (1.800.993.3786) 1.800.96.FESTO (1.800.963.3786) Email: customer.service@us.festo.com

For technical support,

Call: 1.866.GO.FESTO (1.866.463.3786) Fax: 1.800.96.FESTO (1.800.963.3786) Email: product.support@us.festo.com

Canadian Customers:

Call: 1.877.GO.FESTO (1.877.463.3786) Fax: 1.877.FX.FESTO (1.877.393.3786) Email: festo.canada@ca.festo.com

USA Headquarters

Festo Corporation 395 Moreland Road P.O. Box 18023 Hauppauge, NY 11788, USA www.festo.com/us

USA Sales Offices

Appleton

North 922 Tower View Drive, Suite N Greenville, WI 54942, USA

Boston

120 Presidential Way, Suite 330 Woburn, MA 01801, USA

Chicago

1441 East Business Center Drive Mt. Prospect, IL 60056, USA

Dallas

1825 Lakeway Drive, Suite 600 Lewisville, TX 75057, USA

Detroit – Automotive Engineering Center 2601 Cambridge Court, Suite 320 Auburn Hills, MI 48326, USA

New York

395 Moreland Road Hauppauge, NY 11788, USA

Silicon Valley

4935 Southfront Road, Suite F Livermore, CA 94550, USA

United States



USA Headquarters, East: Festo Corp., 395 Moreland Road, Hauppauge, NY 11788 Phone: 1.631.435.0800; Fax: 1.631.435.8026;

Email: info@festo-usa.com www.festo.com/us

Canada



Headquarters: Festo Inc., 5300 Explorer Drive, Mississauga, Ontario L4W 5G4 Phone: 1.905.624.9000; Fax: 1.905.624.9001; Email: festo.canada@ca.festo.com

Mexico



Headquarters: Festo Pneumatic, S.A., Av. Ceylán 3, Col. Tequesquinahuac, 54020 Tlalnepantla, Edo, de México Phone: 011 52 [55] 53 21 66 00; Fax: 011 52 [55] 53 21 66 65; Email: festo.mexico@mx.festo.com www.festo.com/mx

Central USA

Festo Corporation 1441 East Business Center Drive Mt. Prospect, IL 60056, USA Phone: 1.847.759.2600 Fax: 1 847 768 9480



Western USA

Festo Corporation 4935 Southfront Road, Livermore, CA 94550. USA

Phone: 1.925.371.1099 Fax: 1.925.245.1286



Festo Worldwide

Argentina Australia Austria Belarus Belgium Brazil Bulgaria Canada Chile China Colombia Croatia Czech Republic Denmark Estonia Finland France Germany Great Britain Greece Hong Kong Hungary India Indonesia Iran Ireland Israel Italy Japan Latvia Lithuania Malaysia Mexico Netherlands New Zealand Norway Peru Philippines Poland Romania Russia Serbia Singapore Slovakia Slovenia South Africa South Korea Spain Sweden Switzerland Taiwan Thailand Turkey Ukraine United States Venezuela